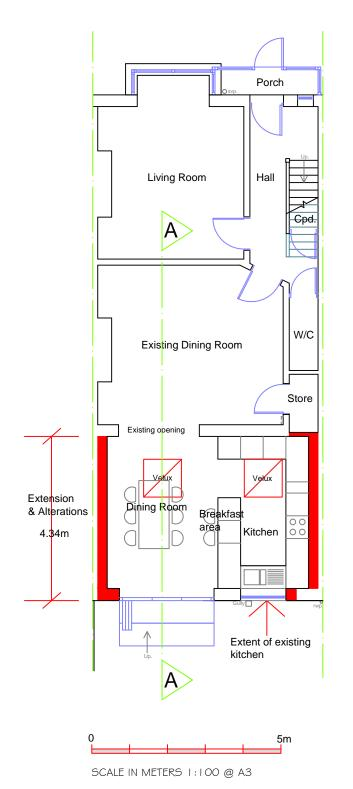
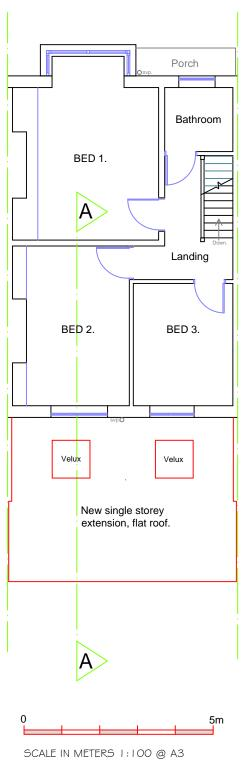
Proposed Layout Extension, Alterations & Improvements

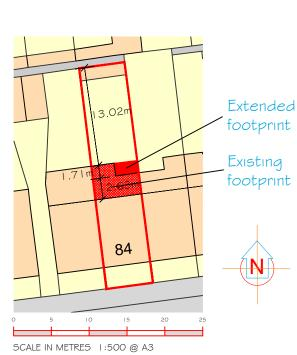


Ground Floor Plan



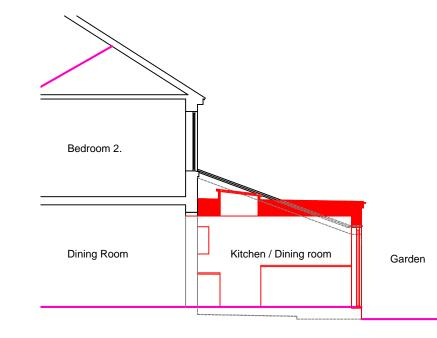
First Floor Plan





North Elevation 1:100 @ A3

Site Plan 1:500 @ A3



Wall : Eternit Cladding

Roof: Single Ply Membrane

Windows

MATERIALS

* Doors : UPVC

RW Goods: UPVC

Section AA 1:100 @ A3

BLOOMFIELD DESIGN & BUILD
Bloomfielddesignandbuild@outlook.com + 44 77 | | 104756

Mr & Mrs Moore. 84 Hartley Road, Portsmouth, Hampshire. PO2 9HX
 Job No.
 Drawing No.
 Revision.
 Date.

 2007
 004
 07.08.20