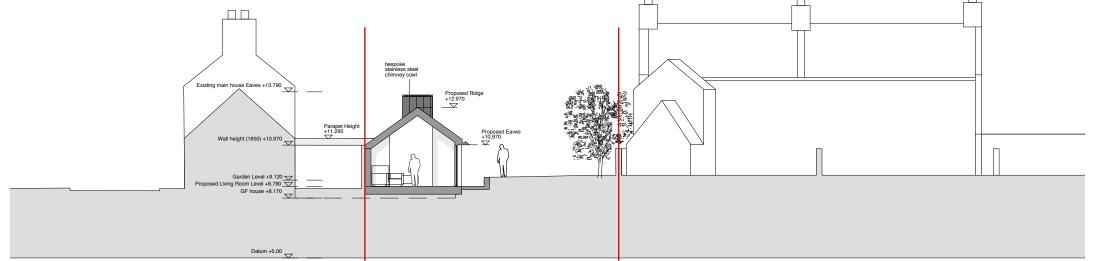
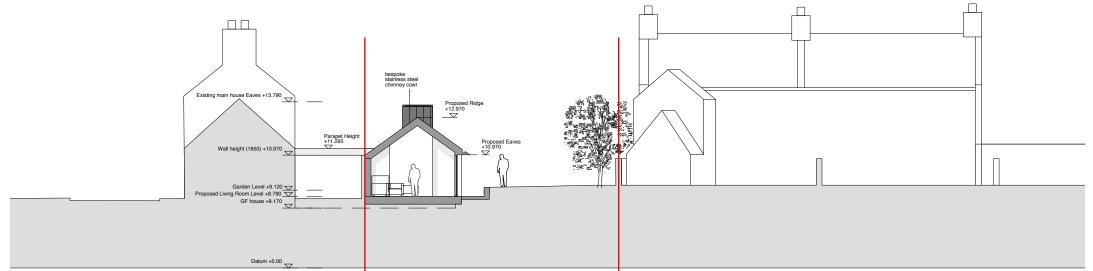


SECTION AA 1:200 @ A1






20m



SECTION CC 1:200 @ A1



Revision - Date	Description		
Ferry Lodge, Ferry	Road, Elie, KY9 1 <i>A</i>	J	
Title: SECTIONS/ELEVATIONS PLAN			
Status: PLANNING		Dra	wn By: JS
Drwg no: 641-P-GA-	02 Scale: 1:20	00@A1 1st issue	: 22.10.20
ROXBURG	GH M°EW	AN ARCHITE	CTS
		229 3766 E : info@roxburghm 229 3811 W : www.roxburghm	