

DO NOT SCALE

NOTES:  
ALL DIMENSIONS ARE TO BE CHECKED ON-SITE BY THE MAIN CONTRACTOR PRIOR TO PURCHASE OF MATERIALS OR EQUIPMENT AND COMMENCEMENT OF WORKS.

ALL DRAWINGS ARE TO BE READ IN CONJUNCTION WITH THE ACTIVITY SCHEDULE AND ALL OTHER PROJECT DOCUMENTS.. ANY DISCREPANCY MUST BE REPORTED TO THE ORIGINATOR AND PROJECT MANAGER.

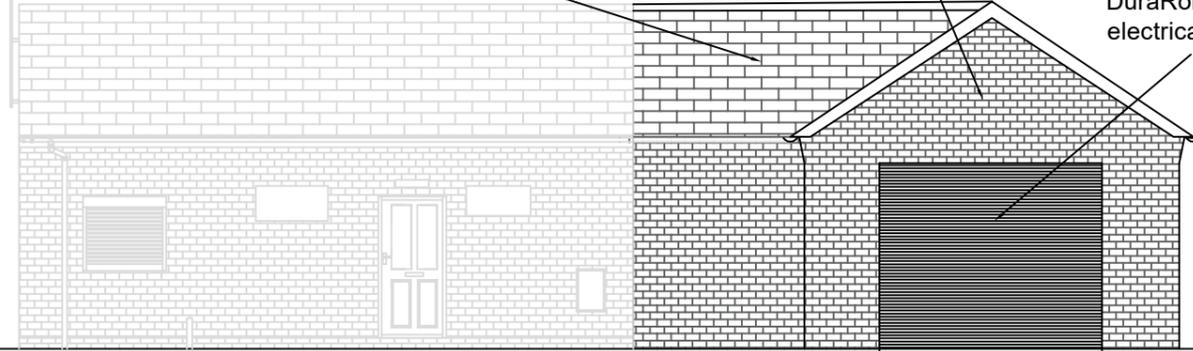
IT IS THE MAIN CONTRACTORS RESPONSIBILITY TO CO-ORDINATE AND LIAISE WITH ALL OTHER TRADES AND DISCIPLINES.

New roof connected to existing roof maintaining the existing roof line and roof pitch. New concrete roof and ridge tiles to match existing

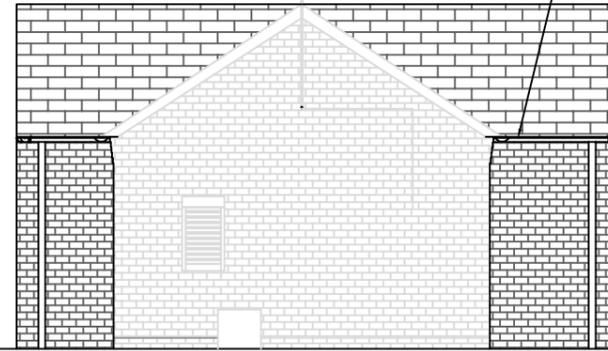
Cavity wall construction with brickwork external skin to match existing. Gable brickwork detailing to match existing at the eaves and roof slope level

Aluminium insulated roller garage door, colour: DuraRoll Navy Blue. Door electrically operated

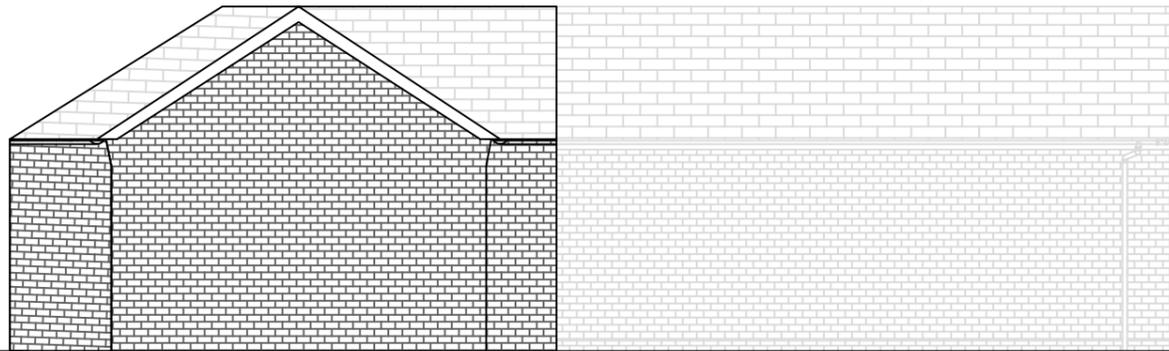
Half round PVC gutters with 80mm circular PVC RWPs, colour: black. White uPVC fascia boards to match existing



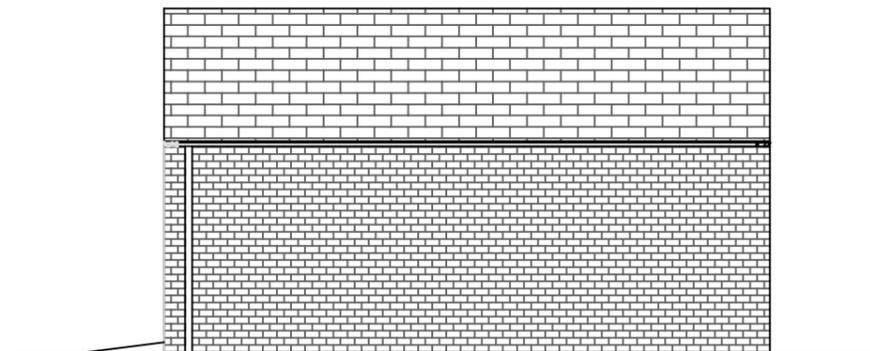
Proposed East Elevation @ 1:100



Proposed South Facing Elevation @1:100

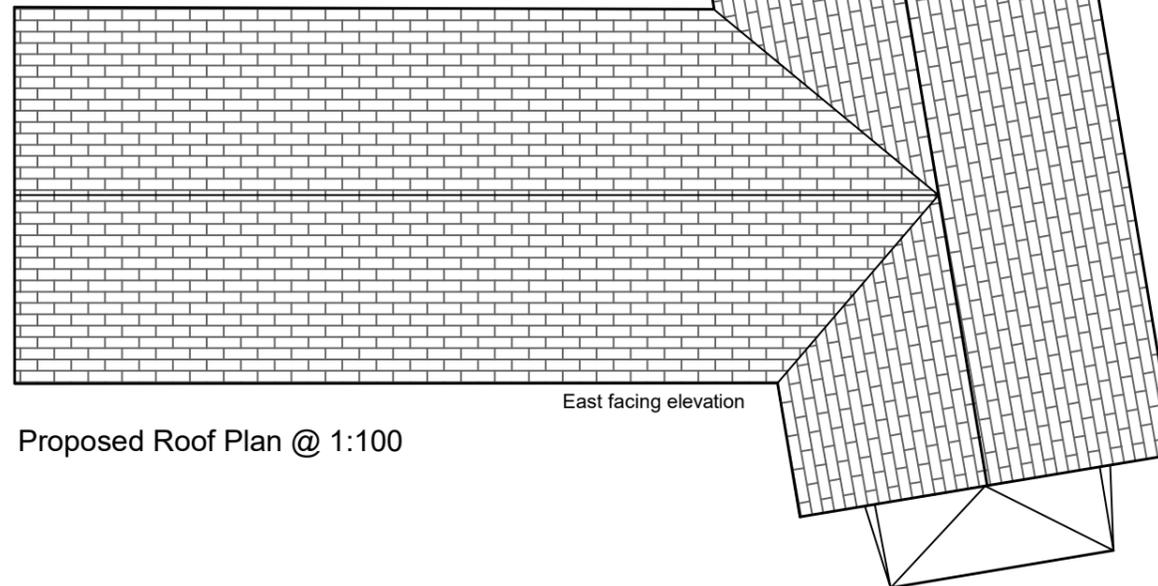


Proposed West Facing Elevation @ 1:100



Proposed North Facing Elevation @ 1:100


West facing elevation



Proposed Roof Plan @ 1:100



Photo 1 - Existing brickwork



Photo 2 - Existing Concrete Roof Tiles



Photo 3 - Gable brickwork detailing



DRAWING STATUS: PLANNING



CLIENT: MARITIME & COASTGUARD AGENCY

ARCHITECT: N/A

PROJECT: MCA-WITHERNSEA HU192JS

TITLE: PROPOSED-ELEVATIONS-&-ROOF-PLAN

SCALE @ AS:	CHECKED:	APPROVED:
NONE	GH	JH
PROJECT NO:	DESIGNED:	DATE:
70050786-120	MAM	30/11/2020

DRAWING NO:	REV:
70050786-120-004	000

© WSP UK Ltd

P:\mca\70050786\70050786-120\PROPOSED-ELEVATIONS-&-ROOF-PLAN.dwg, printed on 02 February 2021 10:42:54, by Helen, Gault