

Timber Window in the


Basement I. (Showing elevation to the frame)

- All dimensions are indicative and supplier will carry out survey to measure the existing window after exposing.
- Damaged ironmongery to be replaced like for like.



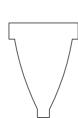
Timber Window in the Basement II.

(Showing elevation to the frame)



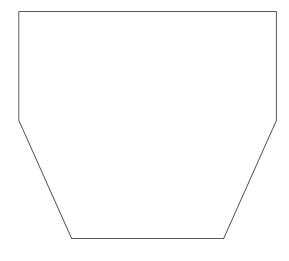
Timber Window in the Basement III.

(Showing elevation to casement window)



Timber Window in the Basement V.

(Showing detail of glazing bar)



Timber Window in the Basement IV. (Showing detail of mullion)

SCALE BAR (1:10)

Revision: Date: Description:

PHILIP GOACHER ASSOCIATES

Consulting Civil and Structural Engineers Park House • 122A Newland Road • Worthing • West Sussex • BN11 1LB TEL: 01903 217723 • EMAIL: mail@pgoacher.co.uk www.pgoacher.co.uk

Mr G Pound Crouchers, Birdham Road, Chichester TIMBER WINDOWS IN BASMENT

Scale(s): Date: 1:10@A2 JAN'21 Checked: Engineer: OR PJG

Project No: Drawing No: Revision: 20308 007