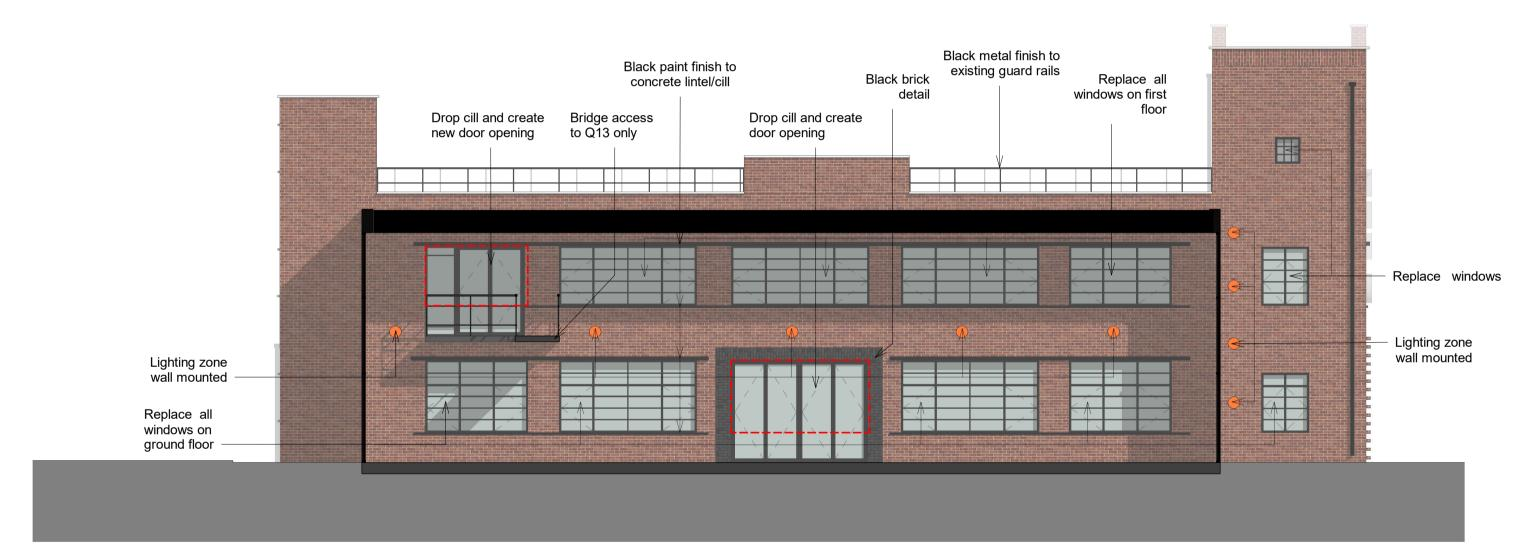
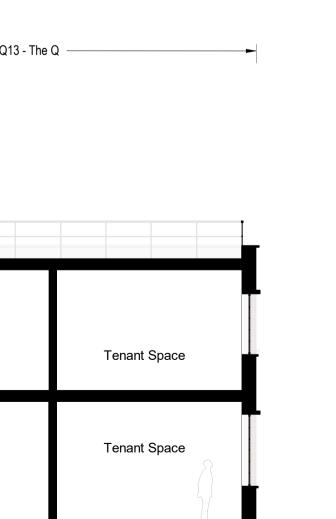


Sectional Elevation AA (Q14 - Penney)



Sectional Elevation BB (Q13 - The Q)

-	Q14 - Penney		 Proposed Atrium 	► <mark> </mark> Q1
	Direct lift Access Q12	In the second se	Bridge to access Q13 first floor	
				Tenant Space
			Atrium Concierge	WC





Internal View of Atrium

Notes

Do not scale from this drawing.

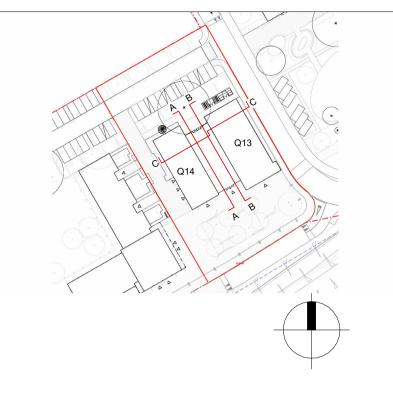
All contractors must visit the site and be responsible for taking and checking dimensions.

All construction information should be taken from figured dimensions only. Any discrepancies between drawings, specifications and site conditions must be brought to the attention of the supervising officer.

This drawing & the works depicted are the copyright of JTP.

This drawing is prepared for the specific project stage in the Drawing Status section below and it is not intended to be used for any other purpose. Whilst all reasonable efforts are used to ensure drawings are accurate, JTP accept no liability for any reliance placed on, or use made of, this plan by anyone for purposes other than those stated in the Drawing Status below.

KEY



MATERIAL KEY

- 01 Brown Red brick to match existing
- 02 Black brick (soldier course)
- 03 Black brick (stretcher course)
- 04 Black crittall style windows (mandatory T-shape glazing bars)
- 05 Black crittall style doors (mandatory T-shape glazing bars)06 Black curtain walling for Atrium
- 07 Black metal finish
- 08 Black paint finish: lintels/cills
- 09 Signage metallic grey10 Lighting: Wall mounted grey metallic RAL 9007
- 11 Glazed Elements
- 12 Grey metal finish

GENERAL

- Original window designs have been incorporated to Q13 as per 1939 plans
- Original window designs have been incorporated to Q14 as per 1949 plans
 Brielwerk to be repaired and restored where personality
- Brickwork to be repaired and restored where necessary
 Proposed elevation to be read in conjunction with annotation provided on the proposed plan



Areas of demolition, restoration or repair

Lighting Zone (to be confirmed at technical stage)

P1	20.09.19	PLANNING	CBT	CDS	
Rev	Date	Description	Drawn	Chkd	
Drawing Status					

PLANNING



JTP Studios Unit 5, The Rum Warehouse Pennington Street London, E1W 2AP +44 (0) 20 7017 1780 www.jtp.co.uk

Fort Halstead

Project

Drawing Title Village Centre Q13-14 Proposed Sections

 Scale @A1
 Job Ref. 00556J

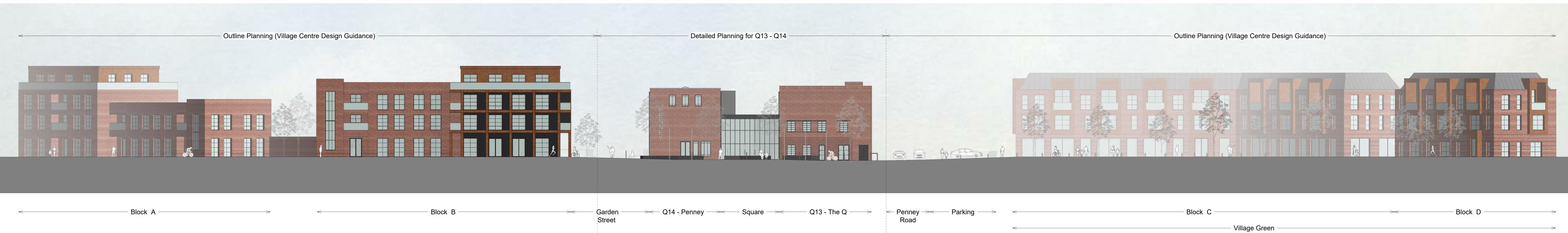
 Drawing No.00556J_Q13-14_S12
 Revision. P1

 Scale Bar
 0

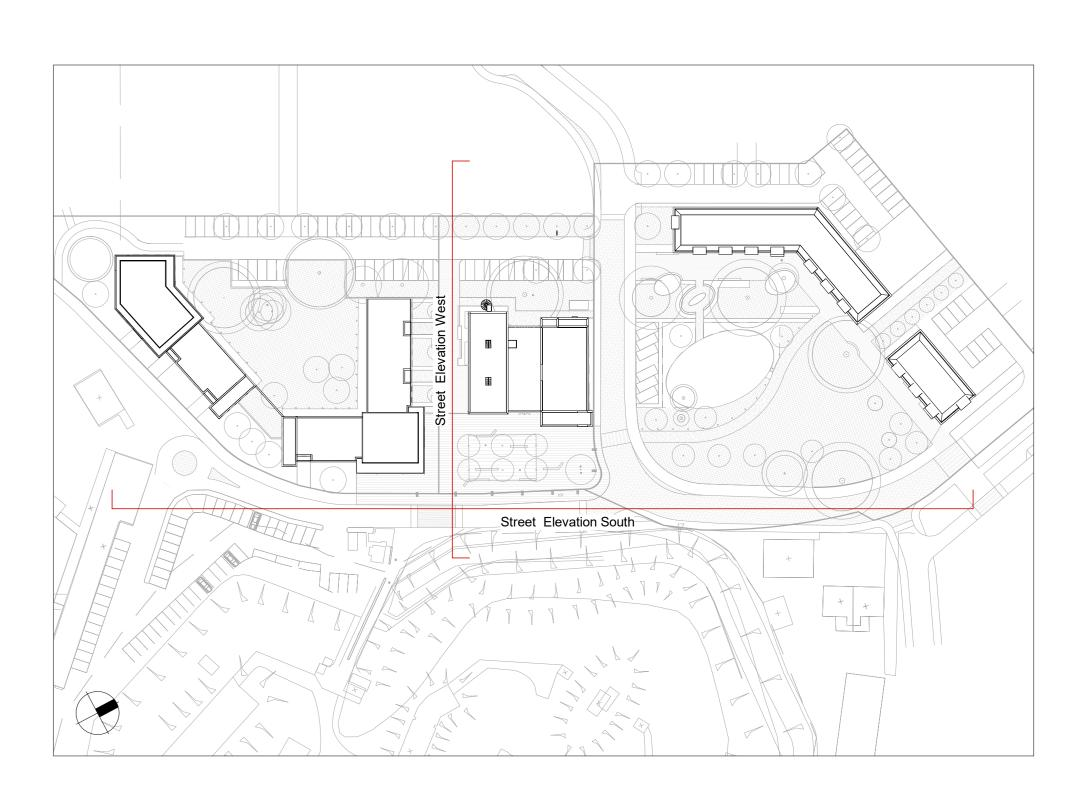
 0
 1
 2
 3
 4
 5 m



Street Elevation_West



Street Elevation_ South



Notes Do not scale from this drawing.

All contractors must visit the site and be responsible for taking and checking dimensions. All construction information should be taken from figured dimensions only.

Any discrepancies between drawings, specifications and site conditions must be brought to the attention of the supervising officer. This drawing & the works depicted are the copyright of JTP.

This drawing is prepared for the specific project stage in the Drawing Status section below and it is not intended to be used for any other purpose. Whilst all reasonable efforts are used to ensure drawings are accurate, JTP accept no liability for any reliance placed on, or use made of, this plan by anyone for purposes other than those stated in the Drawing Status below.

CBT CDS P1 20.09.19 PLANNING Drawn Chkd Rev Date Description Drawing Status

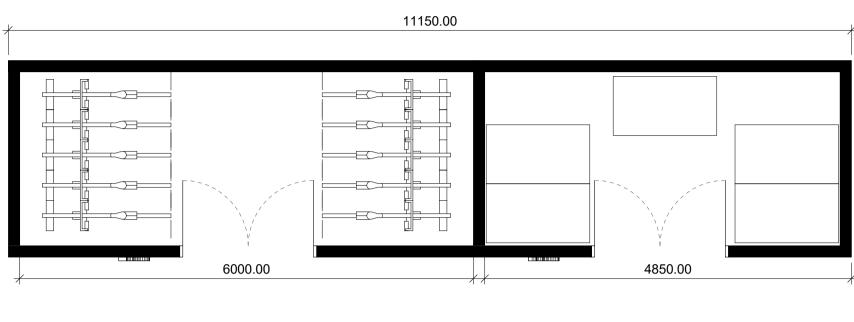
PLANNING



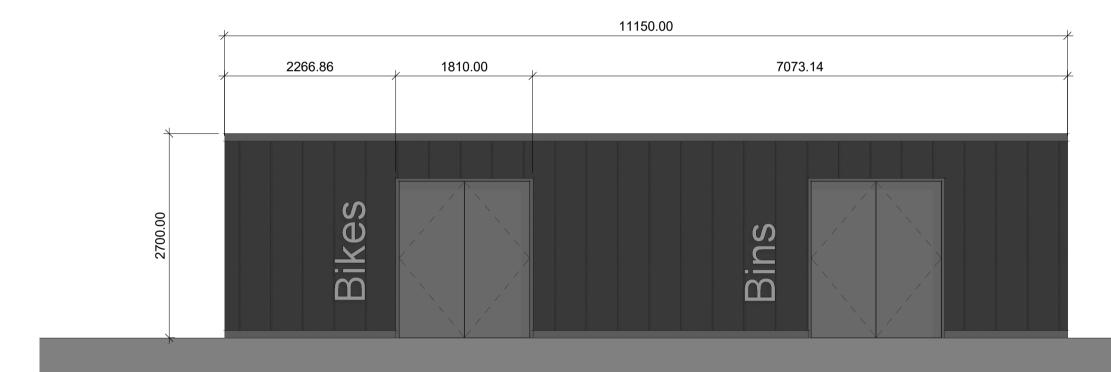
JTP Studios Unit 5, The Rum Warehouse Pennington Street London, E1W 2AP +44 (0) 20 7017 1780 www.jtp.co.uk

Project Fort Halstead


Drawing Title Village Centre Q13 - 14 Street Elevations Job Ref. 00556J Scale @A1 Drawing No.00556J_Q13-14_S13 Revision.P1 Scale Bar 0 2 4 6 8 10 m





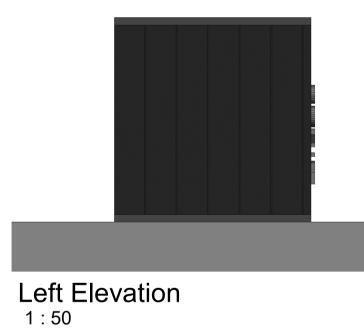


Front Elevation 1:50

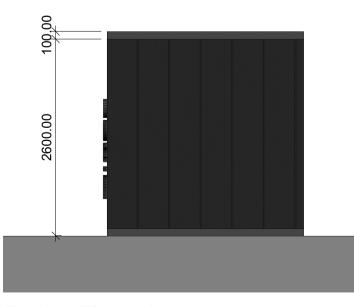




3D View_Bin & Cycle Store







Right Elevation

Notes

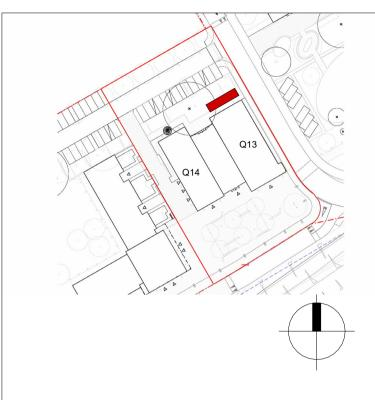
Do not scale from this drawing. All contractors must visit the site and be responsible for taking and checking dimensions.

All construction information should be taken from figured dimensions only. Any discrepancies between drawings, specifications and site conditions must be

brought to the attention of the supervising officer. This drawing & the works depicted are the copyright of JTP.

This drawing is prepared for the specific project stage in the Drawing Status section below and it is not intended to be used for any other purpose. Whilst all reasonable efforts are used to ensure drawings are accurate, JTP accept no liability for any reliance placed on, or use made of, this plan by anyone for purposes other than those stated in the Drawing Status below.





MATERIAL KEY

- 01 Brown Red brick to match existing02 Black brick (soldier course)
- 03 Black brick (stretcher course)
- Black brick (stretcher course)
 Black crittall style windows (mandatory T-shape glazing bars)
 Black crittall style doors (mandatory T-shape glazing bars)
 Black curtain walling for Atrium
 Black metal finish
 Black paint finish: lintels/cills
 Signage metallic grey
 Lighting: Wall mounted grey metallic RAL 9007
 Glazed Elements
 Grey metal finish

P1 20.09.19 PLANNING	CBT CDS		
Rev Date Description	Drawn Chkd		
Drawing Status			
PLANNING			
Client			
Merseyside PENSION/FUND			
itd	JTP Studios Unit 5, The Rum Warehouse Pennington Street London, E1W 2AP		
	+44 (0) 20 7017 1780 www.jtp.co.uk		
Project			
Fort Halstead			

Drawing Title Village Centre Q13 - 14 Bin & Cycle Store Job Ref. 00556J Scale @A1 Drawing No.00556J_Q13-14_S14 Revision.P1 Scale Bar 0 500 1000 1500 2000 2500 mm