

(5) White Optika 35 led's 6500k fitted to backtrays with 12V power supply to go through box section.

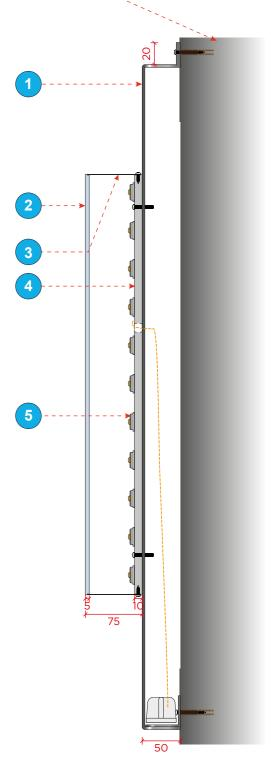
to match to MT-636.

(3)



DWG No. A3/6422/01 s	sheet 01	rev - 0
DRAWN BY: F.P.	DATE: 2	8/04/21
SCALE: as shown @ A3		

EXISTING BULKHEAD.




SECTION VIEW 1:5.




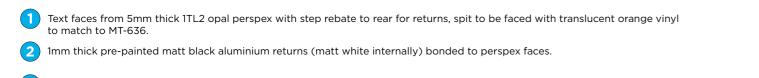






FACE ELEV. 1:20 SIZES T.B.C.





10mm thick black foamex backtrays with a step rebate and faced with matt white vinyl. $(\mathbf{3})$

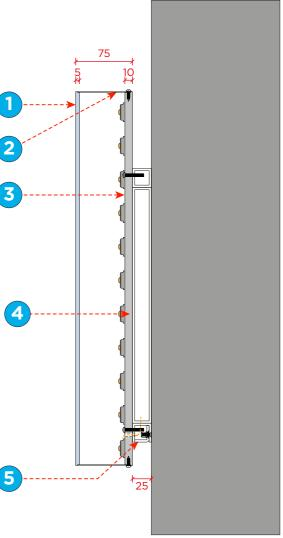
4 White Optika 35 led's 6500k fitted to backtrays with 12V power supply to go through box section.

(5) 25mm sq. 3mm wall alu' box section supporting framework to be sprayed Ral 9005 matt black.



HIGH STREET ELEVATION INDICATIVE VISUAL N.T.S.

ED.	DWG No. A3/6422/02 s	sheet 02	rev - 0
-D.	DRAWN BY: F.P.	DATE: 2	8/04/21
	SCALE: as shown @ A3		



SECTION VIEW 1:5.

