РНОТО А



Timber fencing to existing terrace

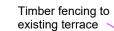
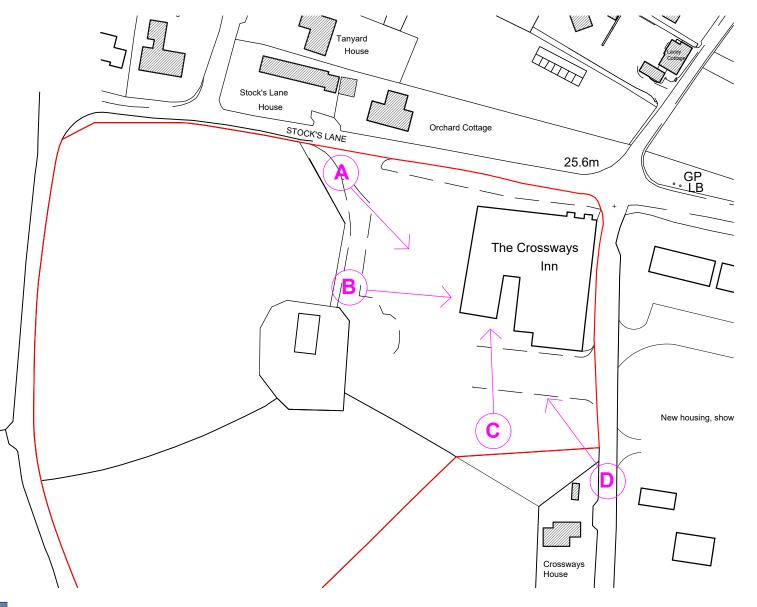


PHOTO D





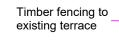


Timber fencing to existing terrace

РНОТО В



Timber fencing to existing terrace





РНОТО С

CLIENT: The Crossways ADDRESS: The Crossways, North Wootton, Somerset, BA4 4EU On Site Photographs

Rev. Date Details

JOB:

SCALE: Not To Scale

DATE: 15 April 2021

DWG No: Crossways - 17

MPR ARCHITECTURAL DESIGN LTD

34 Watts Corner, Glastonbury, Somerset, BA6 8FD. Tel: 07766 526042 Email: info@mprdesigns.co.uk



The contents of this drawing are copyright.
Responsibility is not accepted for errors made by others in scaling from this drawing. All construction information should be taken from figured dimensions only. All dimensions to be checked on site.
Works to be carried out in accordance with bye-laws and regulations of Local Authorities and Statutory Undertakers.

A suitably qualified and competent Principal Contractor must be appointed by you to manage the health and safety of the constructio phase of the project in accordance with the CDM 2015 regulations.