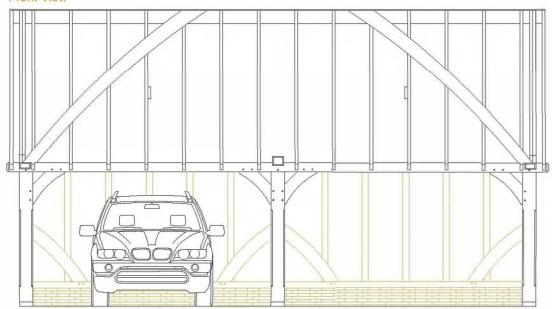
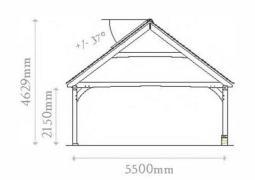
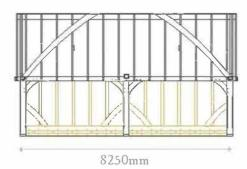
Front View



8250mm

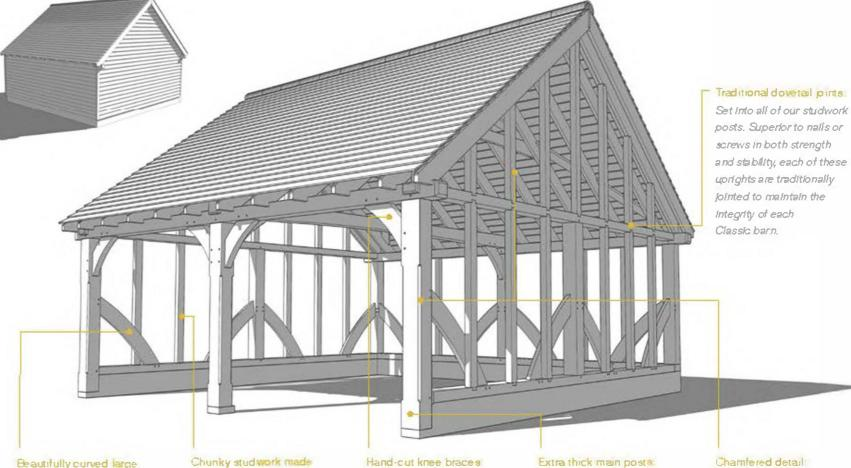
Classic Extrawide™ Country







Gable End



Beautifully curved large wall braces These featured braces are mortice and tenon fointed into the frame providing stability and aestheticthat surpasses many others.

Chunky stud work made from cak These Important timbers strengthen the Intill sides of each Classic barn. By avoiding the use of cheaper softwood, our oak studwork remains stronger and more attractive.


Hand-cut knee braces Our 'knee' braces have a chunky appealing shape. This feature is enhanced by

curves on both sides.

Standing to an impressive ste. These 215mm wide up rights provide a superior strength and appeal recognised in all of our Classic barns.

Chamfered detail

A small Individual touch added into our front and eve posts. (N.B. Not applicable where doors are fitted.)



Linda Lloyd Proposed Car Port The Old Court House, Hale Lane, Painswick, GL6 6QE **Car Port - Product Details** Drawn By LKL-C3001-PA106A 12/03/2021 varies