

Maplescombe Farmhouse DA4 0JY

APPROVAL OF DETAILS: 20 / 03032 / HOUSE & 20 / 03033 / LBCALT

JUNE 2021 - V1

www.coeusdesignstudio.com



CONTENTS

- 1. CONDITION 2 MATERIALS
- 2. CONDITION 3 JOINERY (CONNECTION)
- 3. CONDITION 4 FENESTRATION
- 4. CONDITION 5 OPENING (TREATMENT)




CONDITION 2 - MATERIALS

Notwithstanding the details within the approved plans, no development shall begin on the construction of the side extension, hereby permitted, until further details and samples of alternative materials to be used in the external surfaces are submitted to and approved in writing by the Local Planning Authority. The details shall include samples of the materials to be used in the external wall surfaces and roofing (including coping). The development shall be carried out in accordance with the approved details.



MATERIAL: STEEL - CLADDING





LOCATION

Extension: Roof and Walls

EUROCLAD - VIEO - CLADDING

Pattern: Standing Seam Roof and Wall System

Material: Steel

Width: - 'Concertina' - 2 types - 200 mm & 454mm wide

Colour: Merlin Grey - RAL 180 40 05

Brand Name: EUROCLAD




CONDITION 3 - JOINERY (CONNECTION)

Prior to the commencement of works section drawings showing the joinery between the side extension, hereby permitted, and the existing dwelling shall be submitted to and approved in writing by the Local Planning Authority. The development shall be carried out in accordance with the approved details.



MATERIAL: STRUCTURAL GLAZING



LOCATION

Between Grade II Listed Building and New extension.

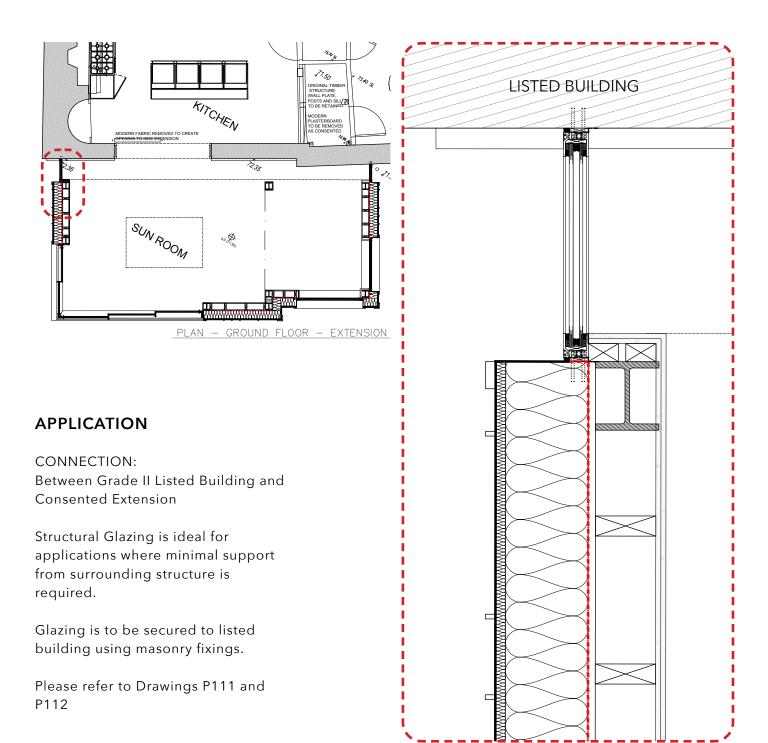
CORTIZO - INVISIO - STRUCTURAL GLAZING

Material: Structural Glass with thermally broken fixing details.

Frame Colour: RAL 7016

Frame: 63mm







CONDITION 4 - FENESTRATION

Prior to the commencement of works section drawings showing proposed fenestration of the side extension, hereby permitted, shall be submitted to and approved in writing by the Local Planning Authority. The details shall include reveal and cill details. The development shall be carried out in accordance with the approved details.



FENESTRATION: STRUCTURAL GLAZING



LOCATION

New Extension: Fixed Structural Glazing

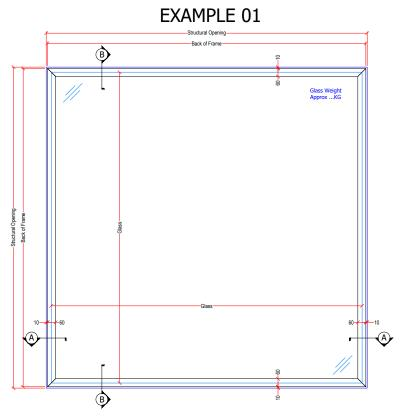
CORTIZO - INVISIO - STRUCTURAL GLAZING

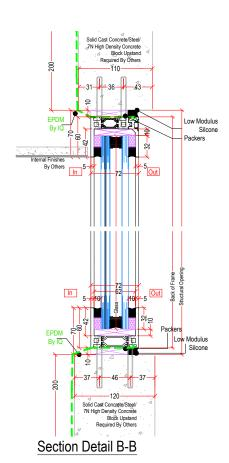
Material: Structural Glass with thermally broken fixing details.

Frame Colour: RAL 7016

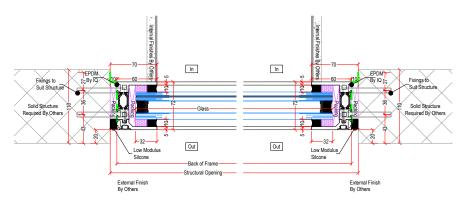
Frame: 63mm







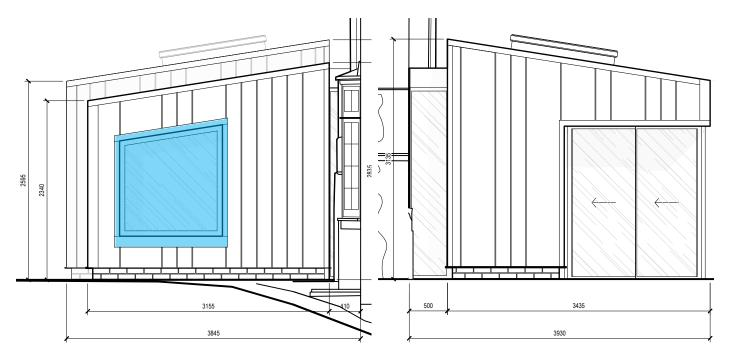
Example 01 - External Elevation



Section Detail A-A







LOCATION

New extension:

2 Windows (Structural Glazing)

Plese refer to drawings P211, P212 and P214



FENESTRATION: SLIDING DOORS



LOCATION

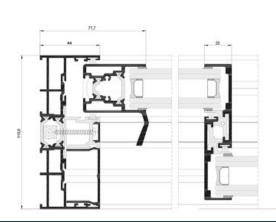
New Extension: Sliding Corner Window

CORTIZO - INFINIGLIDE - SLIDING

Material: Alumnium with thermally broken fixing details.

Frame Colour: RAL 7016

Frame: 44mm Sightlines: 20mm





PLUSGLIDE VISION



Concealed Centre Lock Option

Thermally broken sliding door, with the slimmest sightlines available. The system is designed to be suitable for small and large apertures enabling the maximum use of glass. The product is designed to be built in to the structure to minimise the amount of frame visible, and additionally can offer a pocket frame option allowing a panel to be slid into the wall cavity thereby providing the maximum clear opening possible.



MAX GLASS WEIGHT

320kg / Panel

MAX GLAZING WIDTH

30mm

AIR PERMEABILITY

CLASS 4

WINDRESISTANCE

CLASS C5

EXCELLENT ENERGY EFFICIENCY

U-values from 1.3 W/m2K*

MAX PANEL SIZE

 $2.5m(w) \times 3.0m(h)$

NOISE PROTECTION

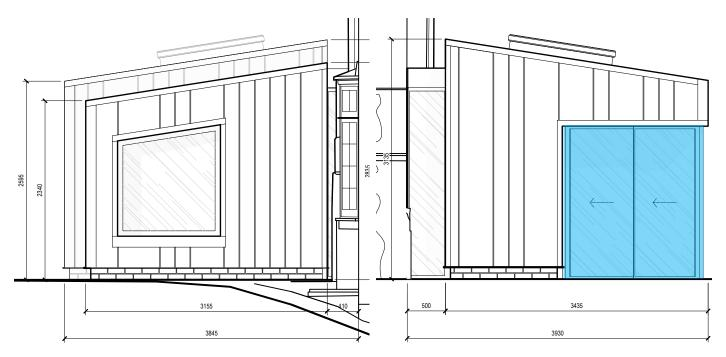
Up to 41dB acoustic reduction

EXCEPTIONAL WATER TIGHTNESS

CLASS 7A







LOCATION

New extension: Corner - Sliding Doors

Plese refer to drawings P211, P212 and P214



FENESTRATION: SKYLIGHT



LOCATION

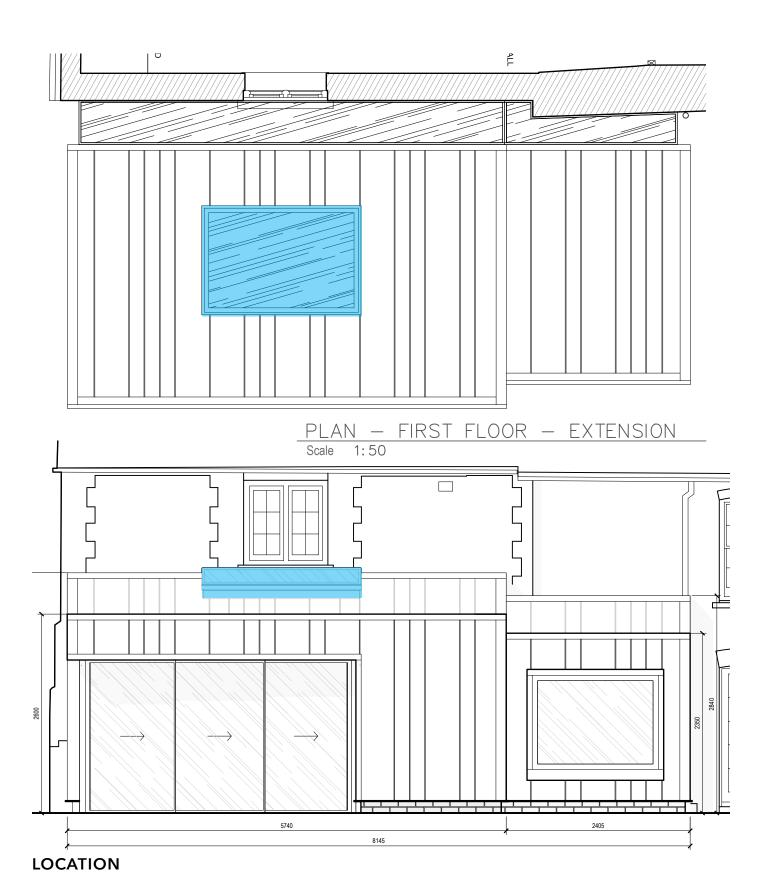
New Extension: Over 'Sunroom'

ECOGARD - FIXED SKYLIGHT

Material: Alumnium with thermally broken fixing details.

Frame Colour:RAL 7016 Size: 1000 x 2000mm





New extension:

Roof

Plese refer to drawings P211, P212 and P214

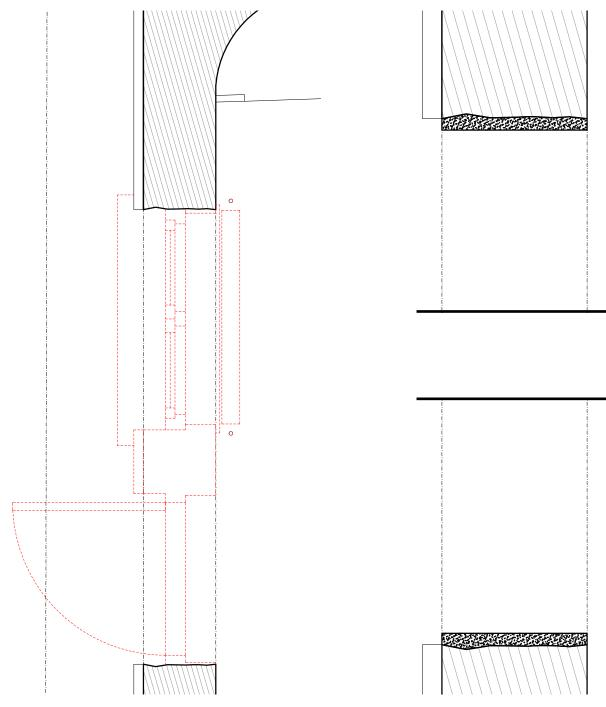


CONDITION 5 - OPENING (TREATMENT)

Prior to the commencement of works further details showing the proposed methods to make good the new opening and the new hearth shall be submitted to and approved in writing by the Local Planning Authority. The development shall be carried out in accordance with the approved details.



OPENING: TREATMENT



REMOVAL OF FABRIC

Opening to be created by carefully removing the 20th Century Fabric identified in the Heritage Statement prepared by Bell Heritage Planning.

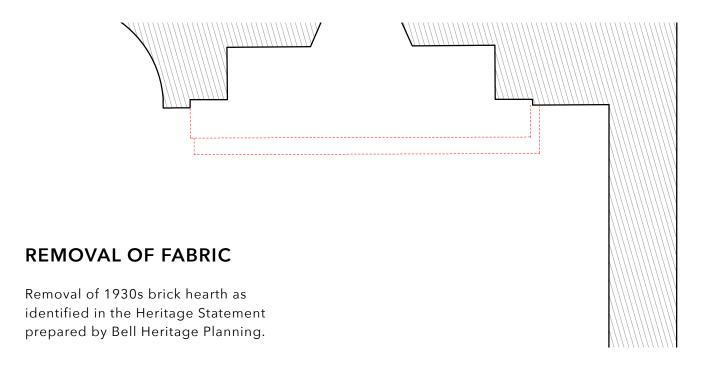
FABRIC REPAIR

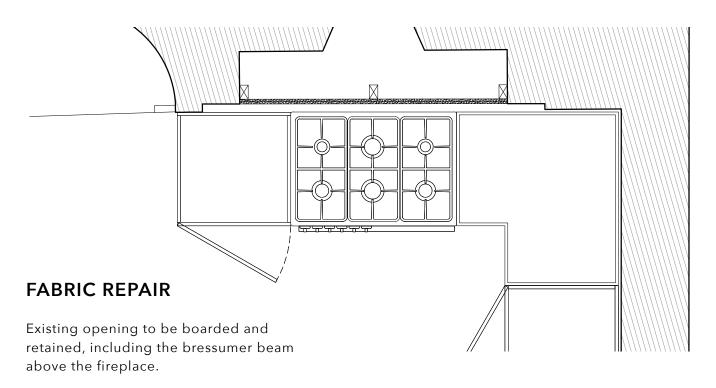
Opening to be infilled with Lime Mortar within 20th Century fabric.

Where an irregular stone such as flint is used, small pieces of stone, tile or brick are pushed into the wet mortar to reduce the volume of mortar and shrinkage problems. This is known as galleting.



NEW HEARTH





Existing flue will be repaired and reused to house the extractor hood addpting the existing fabric for a modern use.



CONTACT DETAILS

COEUS DESIGN STUDIO

First Floor Nations House 103 Wigmore Street W1U 1QS London

www. coeus design studio. com

info@coeusdesignstudio.com 07500 773988