

S C A L E B A R

Om 10m 20m 30m 40m 50m 60m 70m 80m 90m 100m

| 10m 20m 30m 40m 50m 60m 70m 80m 90m 100m

Om 50m 60m 70m 80m 90m 100m

NB: All dimensions must be checked on site by contractor prior to commencement of works. Any discrepencies must be reported to Charles Green Design for action.

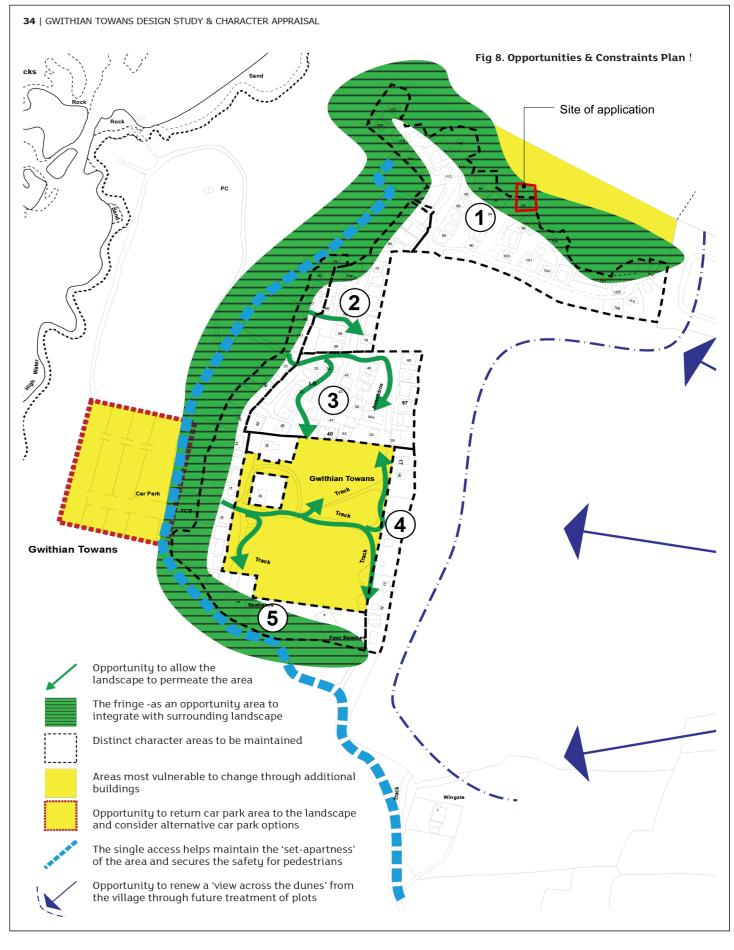
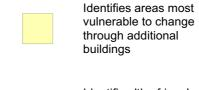
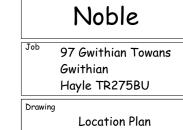


Diagram of Opportunities and Constraints Plan - taken from 'Gwithian Towns - Design Study & Character Appraisal'



Identifies 'the fringe' an opportunity area to integrate with surrounding landscape





Scale	1:1250	
Drawn	OS/JFM	
Date	June 2021	

1168/A2/01



Charles Green Design Room 116 rcy Williams Building Krowji Redruth TR15 3AJ 01209 216964