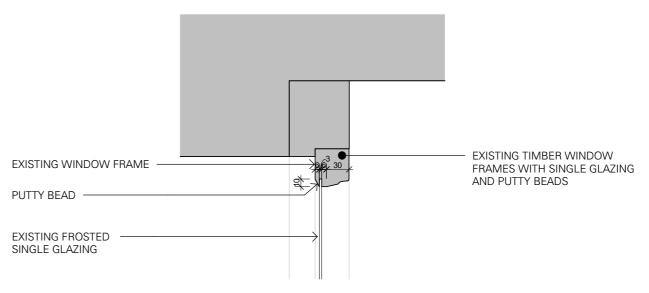


EXISTING INTERNAL ELEVATION 1:20

EXISTING EXTERNAL ELEVATION EXISTING SECTION

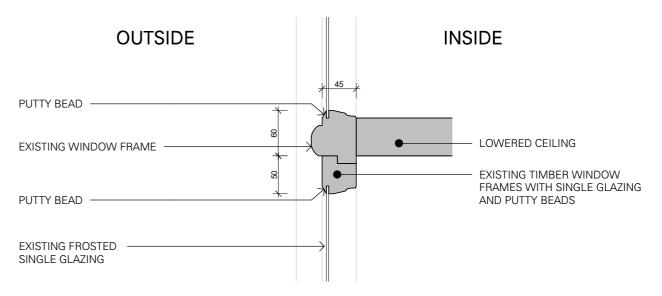
EXISTING TIMBER WINDOW FRAMES WITH SINGLE GLAZING AND PUTTY BEADS

EXISTING WINDOW PLAN

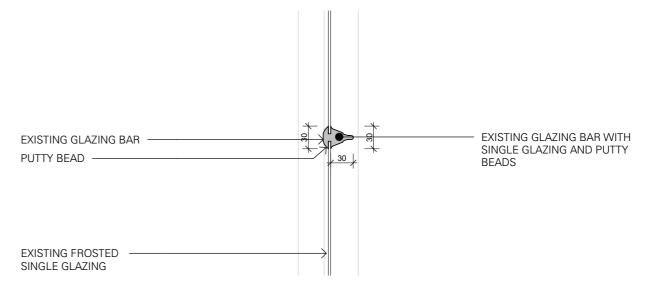


BATHROOM HEAD DETAIL

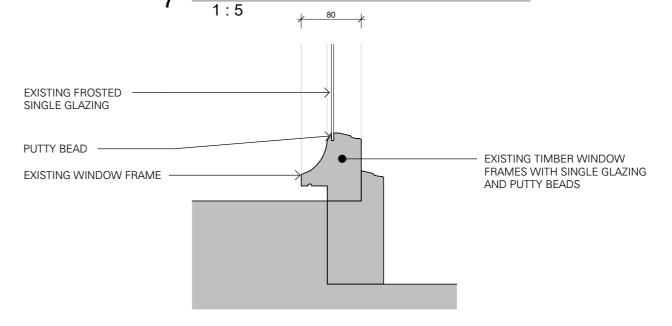
5



BATHROOM MEETING DETAIL



BATHROOM GLAZING BAR DETAIL



BATHROOM CILL DETAIL
1:5

RETROFIT ACTION FOR TOMORROW

4 Bowman's Lea London SE23 3TL

tel: 020 8291 6633 email: info@retrofitaction.org.uk

This drawing has been produced for the below named Client for the development of the below named Project and for that application alone and is not intended for use by any other person or for any other purpose. Drawings remain copyright of RAFT and may not be reproduced without written consent or licence. Do not scale off this drawing. All dimensions and levels to be checked on site or measured survey. levels to be checked on site or measured survey before starting work. Any discrepancies to be reported to architects before execution of relevant works. Read with other drawings and specification.

21/07/21 ZP HP Stage 3 Issue

CLEVELAND

Marta Weiss and Alexander Paseau

Flat C, 15 Cleveland Square, W2 6DG, London As indicated

Existing Bathroom Window

suitability description	current stage
S4 - Issued for stage approval	3
drawing number project - originator - volume - level - type - role - number	revision
R006_RAFT_00_00_DR_A_5.04	P01

A2