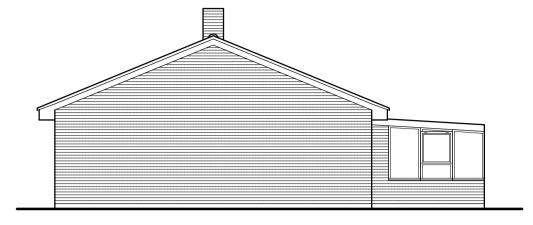
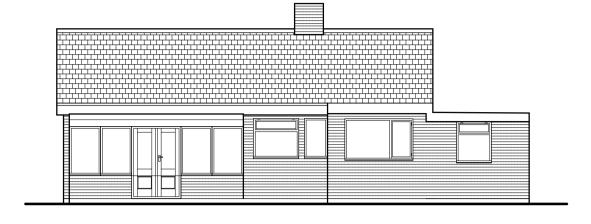
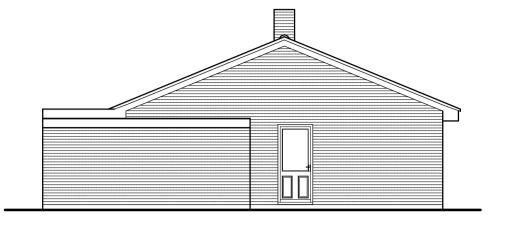


Existing South Elevation 1:100



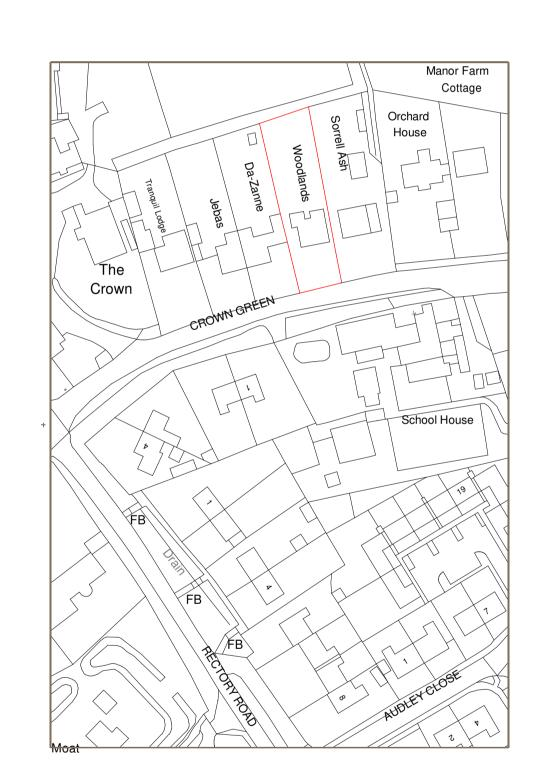




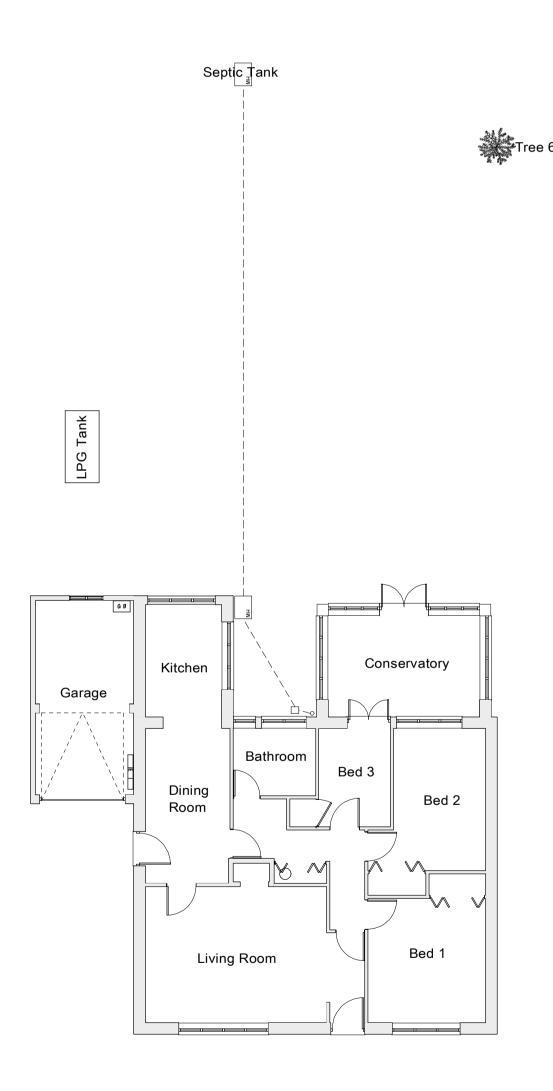
Existing East Elevation 1:100

Existing North Elevation 1:100

Existing West Elevation 1:100



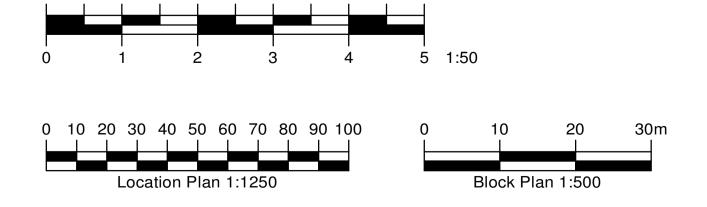




Sorrell Woodlands Ash Da-Zanne

Existing Layout 1:100







Proposed Block Plan 1:500

Existing Block Plan 1:500

DO NOT SCALE from this drawing. Use figured dimensions in millimetres Contractors must verify all dimensions on site before settingout, commencing work, ordering materials or making any shop drawings. Any discrepancies to be reported to client or designer. This drawing is to be read in conjunction with any relevant engineers, consultants,

sub-contractors or specialist drawings and specifications Contractors must ensure that all necessary approvals are obtained before commencement of work.

It is expected that competent trade operatives will carry out all the works following good building practices. All work, workmanship and materials are to comply with the current and applicable British Standards, Euro Codes and Building Regulations. Materials are to be prepared/applied or fixed so as to fulfil the function for which they are intended following manufacturers recommendations, Check Planning conditions that may be relevant to the application.

Contactor must visit the site to ascertain its true size and undertake any investigative works before providing a quotation.

Contractor to confirm with client: external and internal decorations, floor finishes, internal joinery, kitchen fittings, sanitary ware, central heating and electrical layouts

The contractor is to carry out all works in full compliance with the Health and Safety Commission's Approved Code of Practice "Managing Construction for Health and Safety" and Construction (Design and Management) Regulations 1994

THE PARTY WALL ACT 1996 The act provides a building owner who wishes to carry out works to or within close proximity of an existing party wall, boundary wall or excavations near neighbouring buildings with rights to do so provided he/she (or a professional advisor) gives notice to the adjoining owner in writing describing the works to be done at least 2 months prior to commencement. It covers: A) Various works carried out directly to a party wall. B) New buildings at or beside the boundary

line between properties. C) Excavations within 3.0m to 6.0m of the neighbouring building or buildings depending on the depth of the excavation.

©copyright



ML Daws LTD
Architectural & Building Design Services The Old Police House Church Road Kessingland 07501 622074 marc.daws@hotmail.com

This drawing is the copyright of ML Daws Ltd, and must not be copied, altered, re-issued or loaned without prior written consent of ML Daws Ltd.

Mr & Mrs Mallows

Address

Woodlands

Crown Green

Burston

Norfolk

IP22 5TZ

Drawing Title

Survey Drawing

1:100 1:500 1:1250

August 2021

Drg No. Rev. 496-01 В