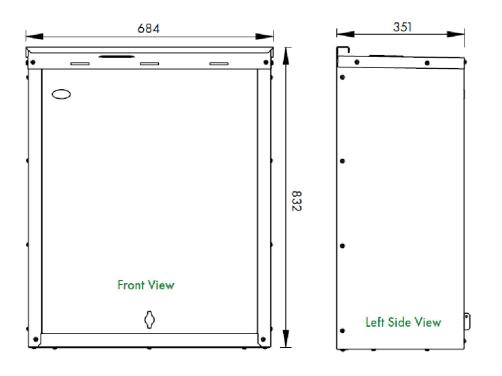
Grant Vortex Eco Wall Hung 12—16 16—21kW External Boiler — Sizes and Views — NTS Source: Grant Brochure March 2021





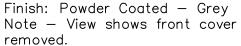
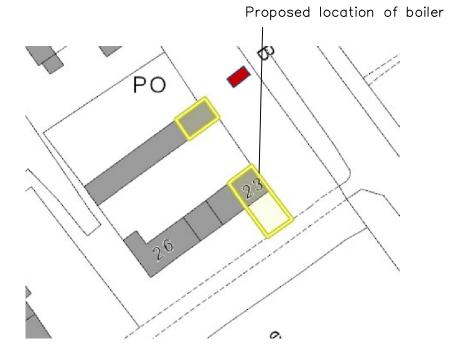




Image 2 — Location of condensate pipe through wall to drain under kitchen window



Image 1 — Location of boiler and condensate pipe Condensate pipe to be black UPVC, clipped to wall. Clips to be drilled into mortar joints where possible.



Site Plan - NTS

DO NOT SCALE

This drawing must not be scaled.

The Principal Contractor is to verify all dimensions, levels and datums prior to commencement of work.

Any discrepancies are to be reported immediate

Variations and modifications to the work sho on these drawings are not to be carried out without the written permission of the Project Officer.

Trust. The information shown is to be treat as confidential and must not be copied, reproduced or disclosed to any third person without the The National Trust's written permission.

Maps are reproduced by permission of Ordnanc Survey on behalf of HMSO.

© Crown copyright and database right 2007.
All rights reserved.

REVISION	BY	DATE	DETAILS
	l		

HARDWICK CONSULTANCY OFFICE

The Croft Doe Lea Chesterfield Derbyshire S44 5QJ Telephone 01246 599430

ESTATE/PROPER

23 Hardwick Terrace - Clumber Park

DRAWING TITLE

Proposed Boiler Details

		1
DRAWN BY	SW	DATE August 2021
SCALE © A3	NTS	PROPERTY REFERENCE
DRAWING No	R002	REV