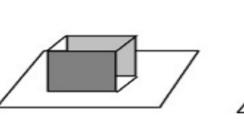
ASSESSMENT POSITION

THIS IS 1M EXTERNAL TO THE CENTRE POINT OF ANY DOOR OR WINDOW TO A HABITABLE ROOM OF A NEIGHBOURING PROPERTY

HABITABLE ROOM

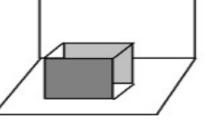
ANY BEDROOM, LIVING ROOM, DINING ROOM ETC.

Directivity

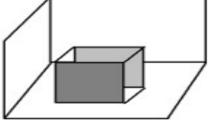


Q = 2

1 surface within 1m



Q = 4 2 surfaces within 1m



Q = 8	
3 surfaces within 1m	

HPID6R32	Q2	Q4	Q8
MINIMUM DISTANCE WITH OR WITHOUT BARRIER & ASSESSMENT POSITION NOT VISIBLE	4M	5M	8M
MINIMUM DISTANCE WITH OR WITHOUT BARRIER & ASSESSMENT POSITION VISIBLE	6M	8M	12M
HPID10R32	Q2	Q4	Q8
MINIMUM DISTANCE WITH OR WITHOUT BARRIER & ASSESSMENT POSITION NOT VISIBLE	3M	4M	6M
MINIMUM DISTANCE WITH OR WITHOUT BARRIER & ASSESSMENT POSITION VISIBLE	6M	8M	10M
HPID13R32	Q2	Q4	Q8
MINIMUM DISTANCE WITH OR WITHOUT BARRIER & ASSESSMENT POSITION NOT VISIBLE	2M	3M	4M
MINIMUM DISTANCE WITH OR WITHOUT BARRIER & ASSESSMENT POSITION VISIBLE	4M	5M	8M
HPID17R32	Q2	Q4	Q8
MINIMUM DISTANCE WITH OR WITHOUT BARRIER & ASSESSMENT POSITION NOT VISIBLE	3M	4M	5M
MINIMUM DISTANCE WITH OR WITHOUT BARRIER & ASSESSMENT POSITION VISIBLE	4M	6M	8M