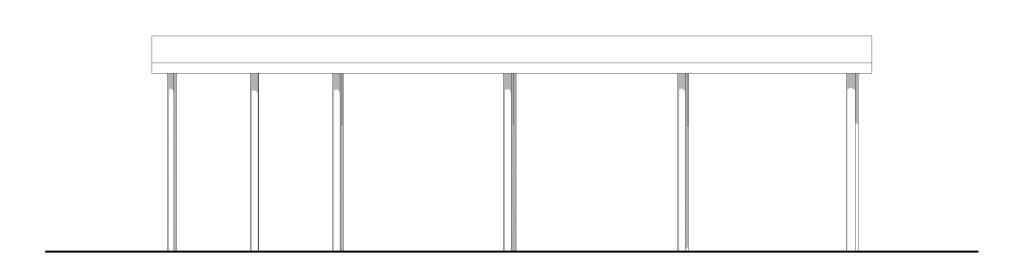


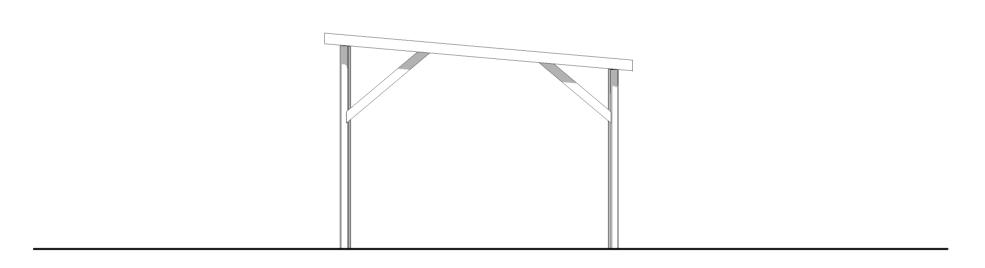
NORTH

1:100 ° 2m



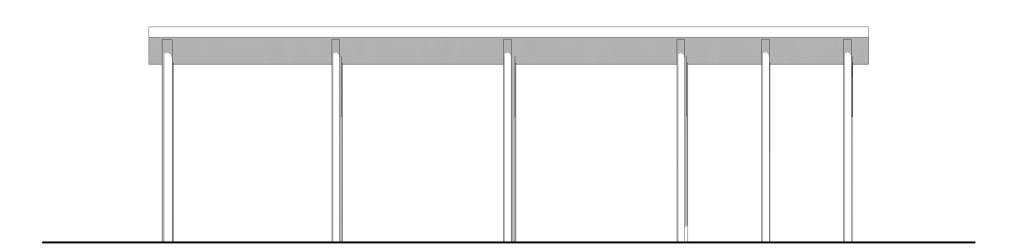
EAST

1:100



SOUTH

1:100



WEST

1:100



1 Stanhope Square Holsworthy Devon EX22 6DR - 01409253013 www.trewin-design.co.uk - create@trewin-design.co.uk

This drawing has been prepared solely for the purposes of the stage indicated on the drawing. As such this drawing may not include sufficient detail for any stage beyond that indicated. This drawing forms part of an information pack relating to the indicated stage and should be read in conjunction with all other drawings, reports specifications and schedules, including those from other Consultants. Contractors must check all dimension on site before fabrication. As built drawings are not based on surveyed information unless stated otherwise. Only figured dimensions are to be worked from. All discrepancies to be reported to Trewin Design Architects Ltd before proceeding. Copyright - All rights reserved.

Drawing title

Timber Frame Pole Barn Floor Plans and Elevations

Job title

2no. Pole Barns & Open Dung Store Landue Farm Lezant

Client

W J Watkins & Son Ltd

Checke	d by JT	Issued for	Preliminary
Date	28/06/2021	Scale @ A1	As indicated

Drawing number


08131-TDA-DR-PL-0007

Revision Description

PL - Detailed Design

Revision

P01



Ground Floor Plan

1:50 ° 1m