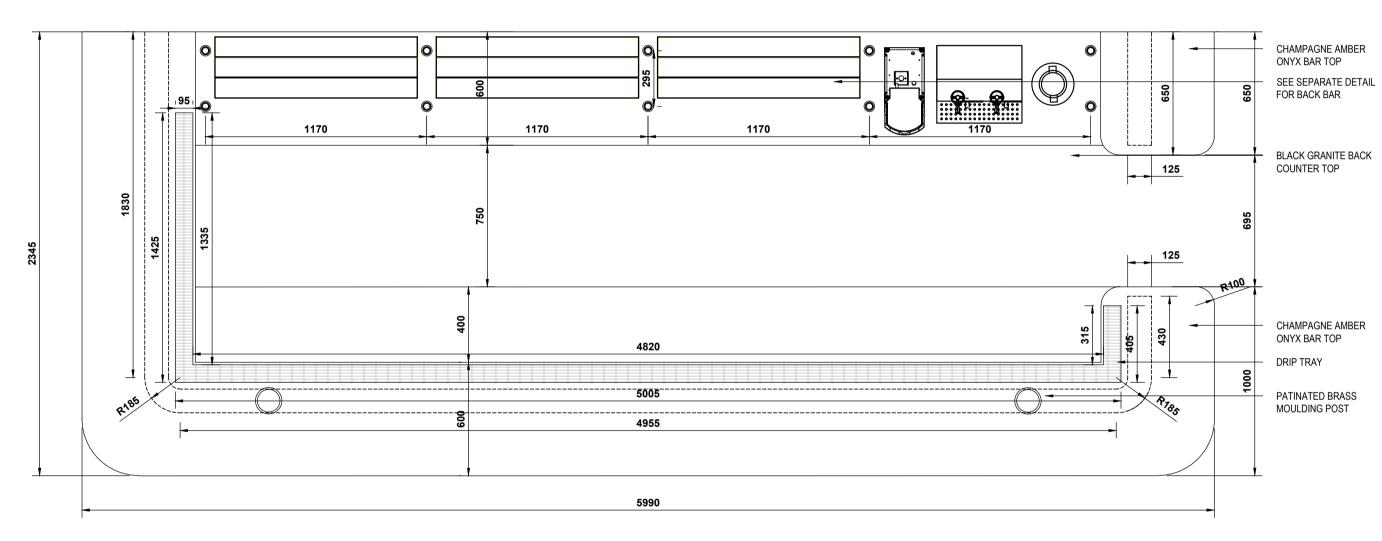
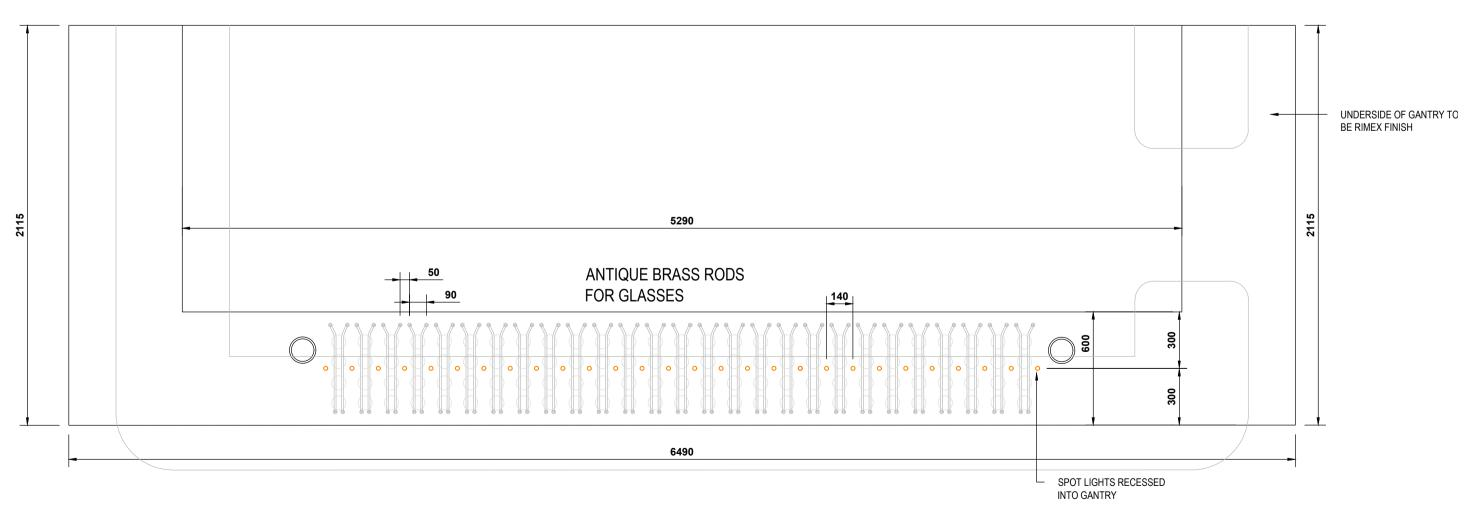


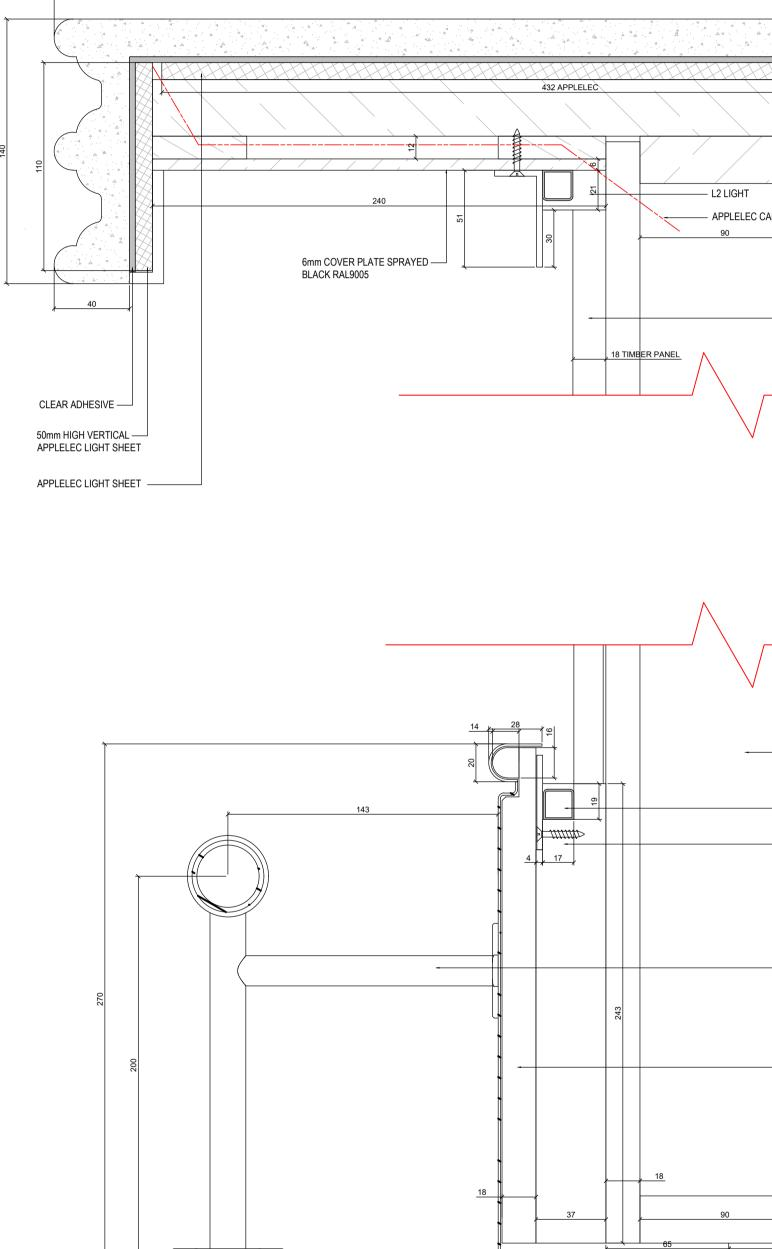
SPINE WALL PLAN @ 1:20



COUNTER TOP PLAN @ 1:20



GANTRY REFLECTIVE CEILING PLAN @ 1:20



489 AMBER ONYX BAR TOP

BAR SECTION @ 1:2

ALL DIMENSIONS TO BE CHECKED ON SITE PRIOR TO COMMENCEMENT OF WORKS - PLEASE REPORT ERRORS OR OMISSIONS TO THE ARCHITECT.

GENERAL NOTES

THIS DRAWING HAS BEEN PRODUCED FOR THE PURPOSES OF PLANNING AND BUILDING REGULATIONS APPROVALS ONLY AND IS NOT INTENDED TO
BE A FULL WORKING DRAWING.
THIS DRAWING IS TO BE READ IN CONJUNCTION WITH ANY WRITTEN SPECIFICATIONS, SCHEDULES OF WORK AND STRUCTURAL ENGINEER'S DETAILS AS APPROPRIATE.

THIS DRAWING IS THE COPYRIGHT OF PUMP HOUSE DESIGNS AND ANY FURTHER REPRODUCTION OF THE PLAN IS NOT PERMITTED WITHOUT OBTAINING PRIOR CONSENT.

LANNING ENDED TO

		102 GAP FOR DRIP TRAY				
	A A P	96 93 12 12	Ì			
			63			
CABLE ROU	TE , <u>18</u> ,	182				
		APPLELEC LIGHT DRIVERS TO BE LOCATED WITHIN SPINE WALL, REAR PANELS TO BE REMOVABLE				
		CROWN CUT EURO OAK VENEERED CLASS B MDF BLACK STAINED WITH CLEAR LACQUER TOP COAT. LAY IN BRASS STRIPS. VERTICAL GRAIN - SEE SEPARATE DETAIL				

 	— TIMBER STUD CARCASS	
	—— L2 LIGHT	
	PATINATED BRASS FOOT RAIL	
	— PATINATED BRASS SKIRTING	PumpHouse DESIGNS
-		DESIGNSArchitectural ConsultantsPump House YardThe GreenSedlescombeEast SussexT: 01424 871120TN33 OQAF: 01424 870198
 	19 L	info@pumphousedesigns.co.uk www.pumphousedesigns.co.uk
 •••		

I H G F E D C B A							
IVY ASIA BRIGHTON 51 SHIP STREET BRIGHTON BN1 1AF							
DETAIL - PROPOSED BAR							
DRAWN BY - O TAYLOR DATE - JUNE 2021 SCALE - 1:2 / 20 @ A1							
DRAWING No. 6990 / 901							