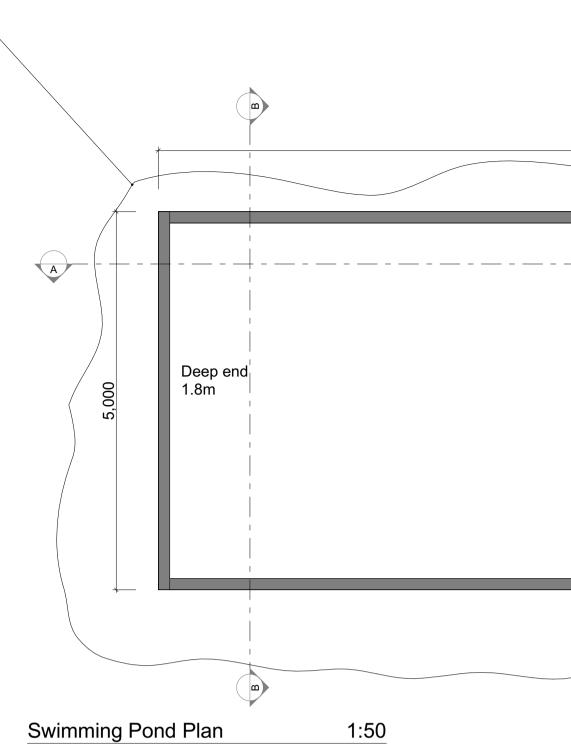


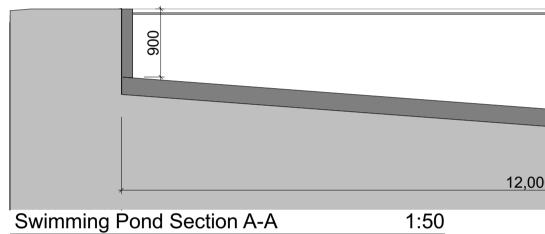
 This drawing is to be read in conjunction with other architectural and engineering drawings associated with this project by other parties.

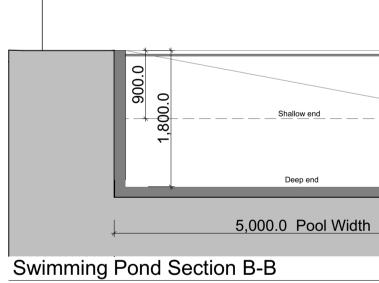
ith other sociated with this



Allow for the edges of the Swimming Pond to be suitably landscaped/softened (similar to —

images below) and blended within it's surrounding environment







12 000		
12,000		*
	Shallow end	
	0.9m	
	*	
	1,800	
	+	
00 Pool Length		k
Shallow end		
Deep end		



Swimming Pond landscape visual 2

1:50

Client			Drawing Title		
Candida Baker	C		Proposed Pool and Pool House Plans and Elevations		
Job Title	- STEDMAN	BLOWER			
Dickhurst Farm Cottage	9 5		Drawing Status		
Petworth Road	180		PLANNING		
Chiddingfold			Architect	Technician	
Surrey			SD	NS & JS	
GU27 3BG	6 The Square Liphook GU30 7AH	01428 581 800 info@stedmanblower.uk www.stedmanblower.uk	Original Size A1	Date AUG 2021	
Copyright on this drawing is held by Stedman Blower	-		Drawing Number	Revision	
			5528-COT-P03	А	