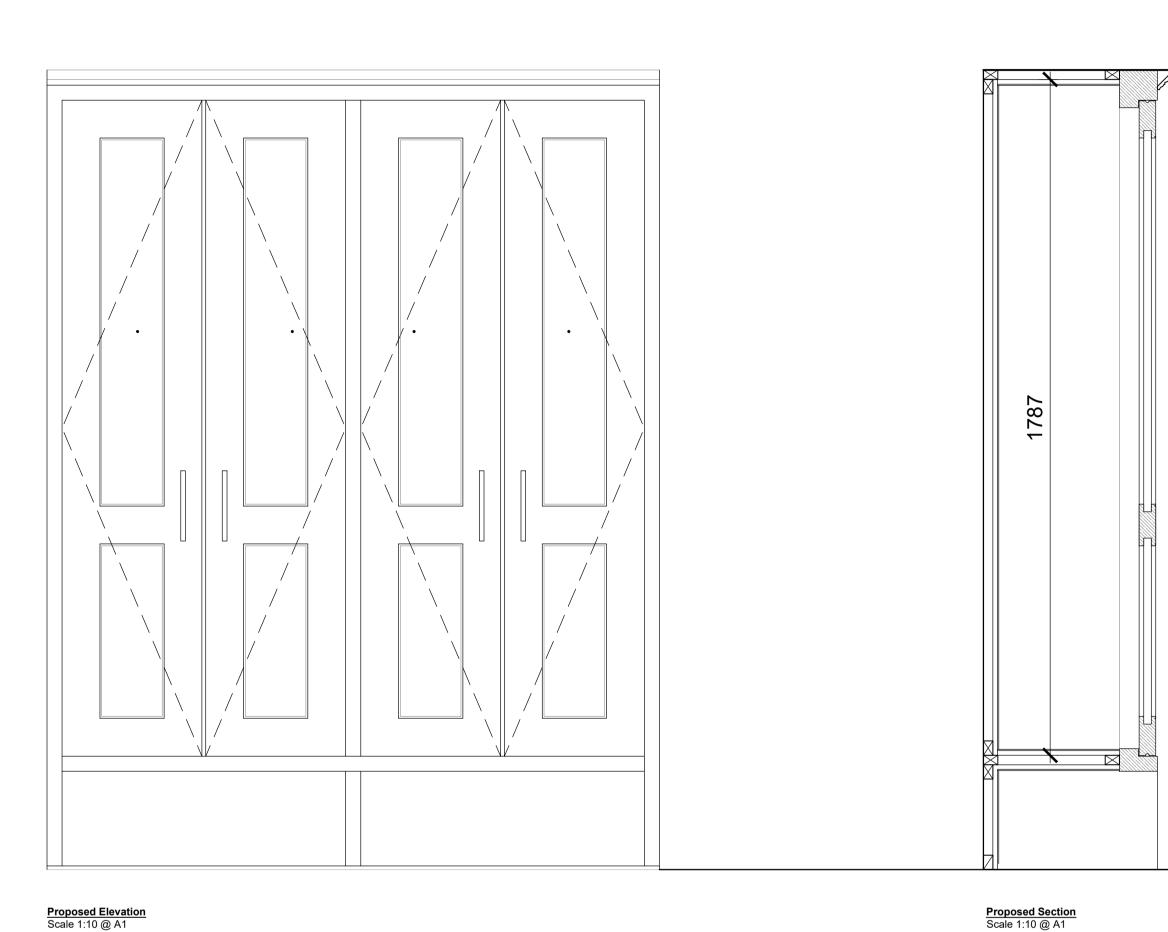
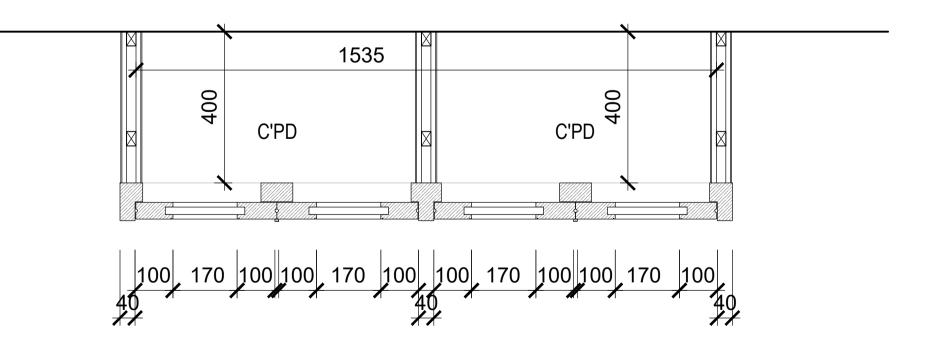
2no. cupboards with 2no. low level shoe shelves.

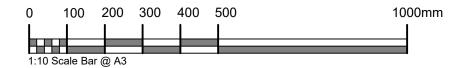
25mm x 38mm softwood studs and veneer to both sides of studs to form partitions between cupboard spaces. Primed and painted.

55mm x 44mm softwood door frames and 84mm x 50mm central posts between cupboard doors. Primed and painted.

MDF doors to be 44mm thick with side frames at 44mm thick. Primed and Painted







NOTES:

Do Not Scale.

Report all discrepancies, errors and omissions.

Verify all dimensions on site before commencing any work on site or preparing shop drawings.

All materials, components and workmanship are to comply with the relevant British Standards, Codes of Practice, and appropriate manufacturers recommendations that from time to time shall apply.

For all specialist work, see relevant drawings.

This drawing and design are copyright of Clague LLP Registration number OC335948.

Description 12.10.2021 Minor updates

Project Title

21 Queen's Grove London City of Westminster NW8 6EL

**Drawing Description** 

**Proposed Joinery Details** Cupboard 3

Scale Drawn by 1:10 @ A1 BW Checked by Sept 2021 GE

## **CLAGUE** ARCHITECTS

62 Burgate, Canterbury Kent CT1 2BH

01227 762060

0203 597 6112

Revision

Α

2 Kinsbourne Court, Luton Road, Harpenden, Hertfordshire Al5 3BL

01582 765102 8, Disney Street London SE1 1JF

LONDON HARPENDEN

CANTERBURY

Drawing Number

30148A\_313