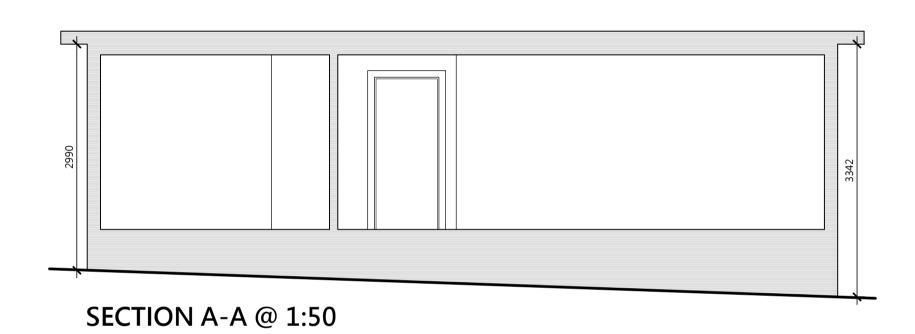


GROUND FLOOR PLAN @ 1:50

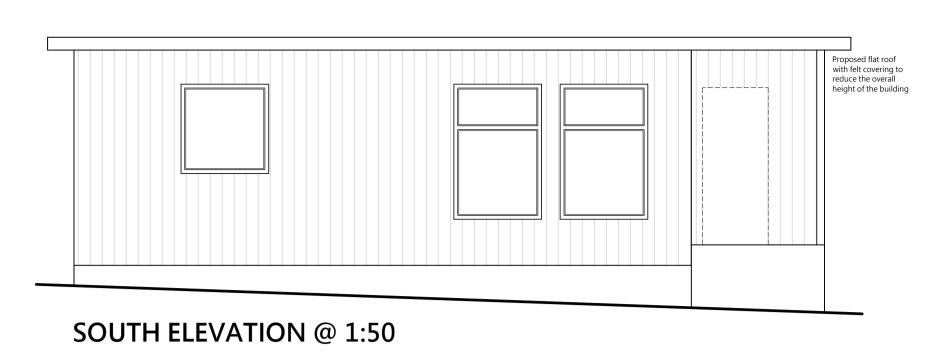


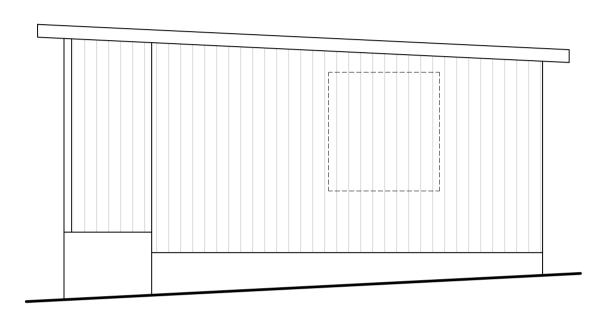
MATERIALS SPECIFICATION

Walls - Board on board, painted black timber cladding

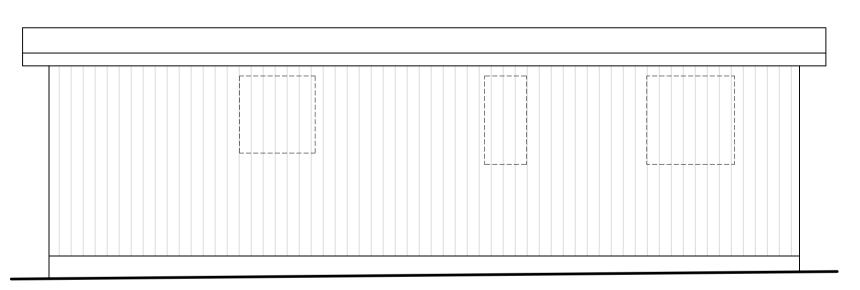
Roof - Dark grey felt covering

Windows/Door - Dark red aluminium

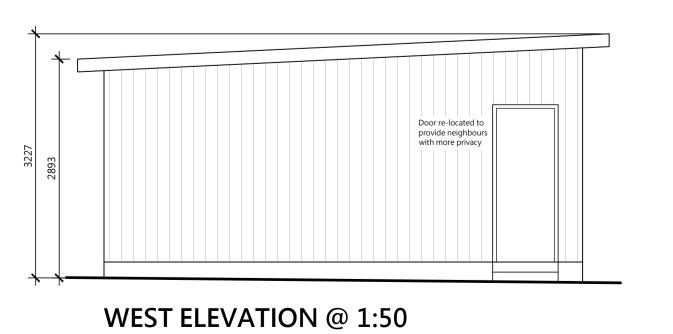




EAST ELEVATION @ 1:50



NORTH ELEVATION @ 1:50



SCALE BAR 1:50

0 1 2 3 4 5 10

Client:

Nounce Beresford

Client:

Drawn by:
Checked by:
Scale:
Scale:
As Shown
Date:
22/10/2021

Ref:
Drawning Title:
Blanning
Planning

Clevelopment ltd

Design Studio
27 Evan St.
Stonehaven
AB39 2EQ
Tel: 01569 764183
mail@idd—Itd.co.uk

REVISIONS

Under no circumstances are drawings to be scaled fro Contact IDD regarding any queries. This drawing is copyright, all rights reserved.