



# IT'S THE DETAIL THAT MAKES THE DIFFERENCE!

We are passionate about wood and since our launch, our suite of products has led the market in the breadth of application, uniqueness of design, quality of construction and performance in use.

Attention to detail is a hallmark we are proud of. Our collection has been carefully and sensitively tailored to complement the English home – whether you live in a period villa, a barn conversion or a more modern property in need of contemporary flair. Unlike timber windows of old, our products will not twist, will not rot and require very little maintenance. High levels of insulation and security ensure there is no need to sacrifice beauty for comfort.

The Timber Windows service is delivered with care by knowledgeable local specialists whose reputation is built on providing an attentive service from initial enquiry to the completion of your project.

Installing well-made, well-specified timber windows can really enhance the beauty and value of your home. We look forward to working with you on your exciting project!

# CONTENTS

French Doors	3
Casement Windows	4
Overview	5
Item Summary	6
Products at a Glance	7
Itemised Product Specifications	8
What makes our products special?	12



# FRENCH DOORS

Practical yet beautiful, the Timber Windows range of French Doors can enhance both your home and lifestyle, providing easy access to outdoor spaces.

Authentically styled, with both conventional and contemporary designs, these doors offer the flexibility of opening inwards or outwards, with either door designed to open first. Leaded lights or glazing bars may be added whilst you can also choose a different colour internally to suit your décor.

The use of engineered multi-layered, warp and twist resistant timber throughout their construction, ensures they will operate beautifully at all times.

Constructed to the same exacting standards as our windows, with timber guaranteed for decades, our French Doors incorporate a host of technical innovations for absolute peace of mind.

French doors add flexibility and elegance, while performance and security is thoroughly modern. Ventilation grooves and glazing units which lose approximately half the heat of ordinary double glazing ensure your comfort is optimised, and locks which engage in multiple points around the perimeter of every opener keep you safe and secure.



















# CASEMENT WINDOWS

Smooth to open and beautiful to the touch, the Timber Windows range of Casement Windows provide an appearance that can only be achieved with genuine timber.

With a wide range of designs available, we are confident you will find the perfect Casement Windows for your home – whether you are after a traditional look or something sharper and more contemporary.

Warm, quiet and secure, with timber guaranteed for decades, our casement windows incorporate a host of technical innovations for absolute peace of mind.

The range is presented in a wide variety of colours and stains, including shades complementary to Farrow & Ball or Fired Earth palettes.

Working closely with our customers, we ensure that the designs suit the character, age and construction of their homes; tailoring proportions, sightlines and paint colours to suit.

All of our windows use engineered multi-layered, warp and twist resistant timber throughout their construction.

Beautiful handles and fasteners, in a range of finishes and styles can be selected for the perfect accompaniment to your new Casement Windows.

















# QUOTATION OVERVIEW FOR: Mr Philip Lazell QUOTE REF: 3292/1 V1



# QUOTE PREPARED FOR

Mr Philip Lazell 88 Bridge End Warwick Warwickshire CV34 6PD

### SITE ADDRESS

(Same as quote address)

#### PREPARED BY

Mark Jephcott Managing Partner

Showroom: Leamington Spa

#### LEAD TIME

Approximately 20-22 weeks from sign off of final detail.

#### TERMS

- Deposit with Order 50%.
- Stage payment approximately two weeks prior to installation 40%.
- On day of completion to installers 10%.

# SCOPE OF PROJECT

Replacement - Carefully remove existing items, prepare openings and supply and fit replacements. To include all making good of aperture ready for final decoration by others. All installed in full compliance with Building Regulations Document L (2010 Edition) by our trained and experienced installers.

# TECHNICAL SPECIFICATION

All products in multi-layer Finger Jointed Redwood sections for added stability. Factory glazed with argon/ krypton gas filled double glazed units featuring soft-coat energy saving glass. Fully factory finished with high performance, micro-porous paint treatments. French doors fitted with multi-point claw locks to master doors, flush bolts to slave door. Robust, adjustable hinges. Flush casement windows with high security multi-point locking systems and locking handles.

### PRICE

Net Price: £11,179.98 VAT (20%): £2.236.00 **Total Purchase Price:** £13,415.98

Your quotation is valid for 60 days from Tuesday 20th July 2021

Your project is covered by:



Your deposit guarantee and insurance backed warranty policy Valid upon registration. Ask for full details.

# GUARANTEES







GUARANTEE GUARANTEE GUARANTEE GUARANTEE









All products that are made from redwood are FSC® certified. Where FSC® is shown against an item, joinery is supplied as FSC® Mix Credit under Chain of Custody Registration No TT-COC-005135

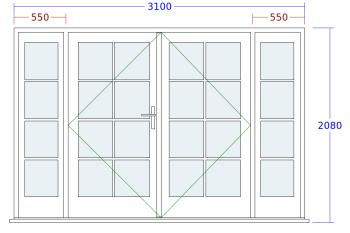
# ITEM SUMMARY FOR: Mr Philip Lazell QUOTE REF: 3292/1 V1

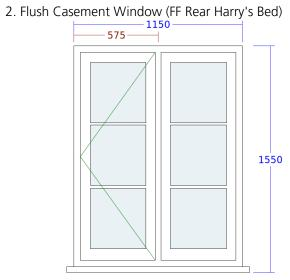


ITEN	1 QTY	ITEM REFERENCE	PRODUCT	REMARKS
1	1	GF Rear	French Door	Avon - Polished Nickel Lever/Lever handle. Off White Finished. FSC®.
2	1	FF Rear Harry's Bed	Flush Casement Window	Avon - Polished Nickel handle. Horizontal Astragal Bars. Off White Finished. FSC®.
3	1	FF Rear Bathroom	Flush Casement Window	Avon - Polished Nickel handle. Horizontal Astragal Bars. Off White Finished. FSC®.
4	1	FF Rear Main Bed	Flush Casement Window	Avon - Polished Nickel handle. Leaded Lights. Off White Finished. FSC®.

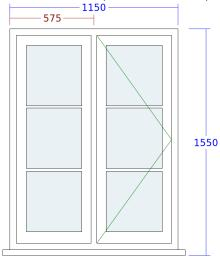


1. French Door (GF Rear)

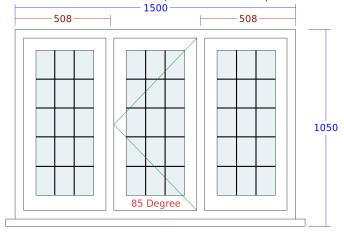




3. Flush Casement Window (FF Rear Bathroom)

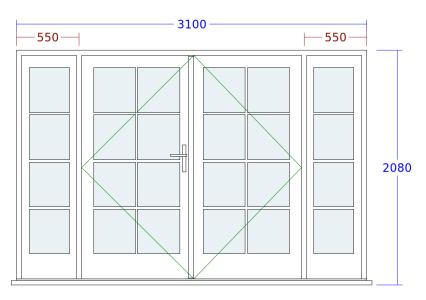


4. Flush Casement Window (FF Rear Main Bed)





QUOTE REF: 3292/1 V1 ITEM REFERENCE: GF Rear



Drawing Notes: Viewed from outside. Arrow denotes hinge position. Drawings do not depict knockers, spy holes, security chains or doorknobs. Refer to brochure for full glazing configurations.

#### IRONMONGERY OPTIONS

COLOUR CHOICES



Avon - Polished Nickel Lever/Lever Handle (Kaba)



Colour Off White

# SIZE SPECIFICATIONS

Cill 145mm x 35mm (inc. in overall ht) Cill Horns 50mm Each Side Frame Head Size 60mm Mullion Width 550mm Overall Height 2080mm Overall Width 3100mm Size Of Bar 18mm Stiles & Rails 110mm

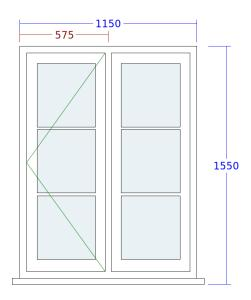
### TECHNICAL SPECIFICATIONS

Add Ons Required No Cill Species Finger Jointed Redwood Cill Type Projecting Cill Door Knocker No **Door Opens** Out Door Restrictor Arm Yes - Qty: 2 (French) Door Sash Glass Pattern Clear **Door Sash Glazing Features Astragal Squares** Door Sash Style **Apsley FSC®** Certified Yes Feature Mould Ovolo Glass Type 4mm Toughened Head Drip None **Hinge Colour** Satin Nickel Letterbox None Primary Left Security Chain None Side Panel Glass Pattern Clear **Side Panel Glazing Features** Astragal Squares Side Panel Style **Apsley Threshold Colour** Silver Trickle Vents Required No

# FLUSH CASEMENT WINDOW FINGER JOINTED REDWOOD



QUOTE REF: 3292/1 V1 ITEM REFERENCE: FF Rear Harry's Bed



Drawing Notes: Viewed from outside. Point of arrow denotes hinge position.

#### IRONMONGERY OPTIONS





COLOUR CHOICES

Colour Off White

kel

SIZE SPECIFICATIONS

Cill145mm x 38mm (inc. in overall ht)Cill Horns50mm Each SideFrame Head Size60mmHeight1550mmSize of Bar18mmWidth1150mm

TECHNICAL SPECIFICATIONS

Add Ons Required No **Cill Species** Finger Jointed Redwood **Dummy Hinges** None **Equalise Glass Widths** Yes FSC® Certified Yes Feature Mould Ovolo Glass Pattern Clear Glass Type 4mm Toughened Horizontal Astragal Bars **Glazing Features** Head Drip None Pivot with Seigenia locks Hinge System Peg Stay Alignment Opening end pointing to handle Style Option **Dummy Sash** Trickle Vents Required No Window Board Required No

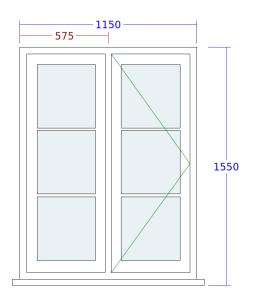
# NOTES

- Requires pivot hinge and peg stay to open.

# FLUSH CASEMENT WINDOW FINGER JOINTED REDWOOD



# QUOTE REF: 3292/1 V1 ITEM REFERENCE: FF Rear Bathroom



Pegstay

Drawing Notes: Viewed from outside. Point of arrow denotes hinge position.

# RONMONGERY OPTIONS COLOUR CHOICES GLASS & FRAME CHOICES Glass Pattern Sandblasted Glass (Obscure Glass) Avon - Polished Nickel

# SIZE SPECIFICATIONS

Cill145mm x 38mm (inc. in overall ht)Cill Horns50mm Each SideFrame Head Size60mmHeight1550mmSize of Bar18mmWidth1150mm

# TECHNICAL SPECIFICATIONS

Add Ons Required No **Cill Species** Finger Jointed Redwood **Dummy Hinges** None **Equalise Glass Widths** Yes FSC® Certified Yes Feature Mould Ovolo Glass Type 4mm Toughened **Glazing Features** Horizontal Astragal Bars Head Drip None Pivot with Seigenia locks Hinge System Opening end pointing to handle Peg Stay Alignment Style Option **Dummy Sash** Trickle Vents Required Window Board Required No

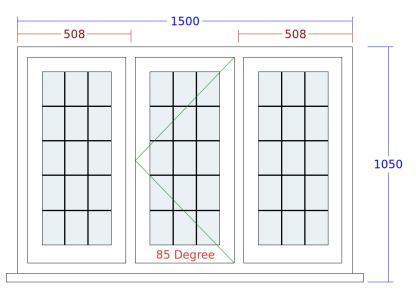
### NOTES

- Requires pivot hinge and peg stay to open. - Part Sandblasted.

# FLUSH CASEMENT WINDOW FINGER JOINTED REDWOOD



# QUOTE REF: 3292/1 V1 ITEM REFERENCE: FF Rear Main Bed



Drawing Notes: Viewed from outside. Point of arrow denotes hinge position.



COLOUR CHOICES



Avon - Polished Nickel Handle



Colour Off White

### SIZE SPECIFICATIONS

Cill 145mm x 38mm (inc. in overall ht) Cill Horns 50mm Each Side Frame Head Size 60mm Height 1050mm Width 1500mm

### TECHNICAL SPECIFICATIONS

Add Ons Required No Cill Species Finger Jointed Redwood **Egress Compliance** Not Fire Escape Compliant **Equalise Glass Widths FSC®** Certified Yes Feature Mould Ovolo Glass Pattern Clear 4mm Toughened/10mm Glass Type

Krypton/4mm Toughened LowE

(18mm)

**Glazing Features** Leaded Lights Head Drip None

Friction with Kenrick locks

Lead Finish Dark **Lead Joints** Soldered **Lead Profile** Flat

Lead Size 12mm Peg Stay Alignment No Pegstay

**Style Option Dummy Sash** 

Cotswold Egress Easy Clean Hinge TW (85/89 Degree Hinge) Trickle Vents Required No

Window Board Required No

# NOTES

Hinge System

-18mm is the slimmest glass depth available with a leaded unit.



# WHAT MAKES OUR PRODUCTS SPECIAL?

All of our windows and doors are bespoke; this means they are made to the exact requirements of you the customer and of your home. They combine traditional or contemporary appearance with 21st century advances in security and insulation.



Frames are manufactured using quality, seasoned engineered timber – which provides resistance against twisting and jamming as the opposing grains even out natural moisture movement.



Comprehensive insurance backed guarantees of up to 30 years – covering your deposits and your installation for added piece of mind.



Four stage factory sprayed micro-porous coatings – ensure a pristine, low maintenance finish with a guarantee to the term of 12 years on paint finishes and up to 6 years on stained without the need for redecoration.



Factory fitted energy saving double glazed units – which are almost twice as effective at retaining heat as regular double glazing. Heat reflective coatings and argon filled units provide a class leading U-value of 1.1 W/m<sup>2</sup>K.



Internally beaded glass – means more secure windows and doors as the glazing cannot be removed from the outside. The bead of externally glazed products is always a point for water ingress, rot and can lead to premature unit failure.



Windows are fitted with perimeter locking systems – which pull the opening window tight against the seals for security, heat insulation and noise insulation. All window handles are key locking to meet current insurance requirements.



**Doors are fitted with full height locking systems** – and solid brass or stainless steel hinges for security and weather tightness. Cylinders are snapsafe, anti-bump, anti-pick and anti-drill to combat modern methods of burglary.



**Vented and drained double glazed units** – allow moisture to escape and air to flow around the seals to prevent premature misting and failure of the glass. Units carry a 10 year guarantee.



**Dual colour and colour matching available** – we are able to offer a range of colours that complement those from well-known paint brands such as Farrow & Ball, Fired Earth and RAL colours.



A huge choice of traditional and contemporary hardware – to suit all types of property. Choose from a purpose designed suite from Samuel Heath and a range of traditional ironmongery designed by 'Timber Windows'.



**Selection of astragal glazing bar sizes** – to choose from. Bars are manufactured as a separate cassette which is preassembled and jointed with screws and staples. It is then bonded to the glass, pinned into the frame and sealed with a 'flexi-seal'. This avoids the problems associated with joinery products when bars are mitred and individually double-sided taped to the glass with no additional protection.