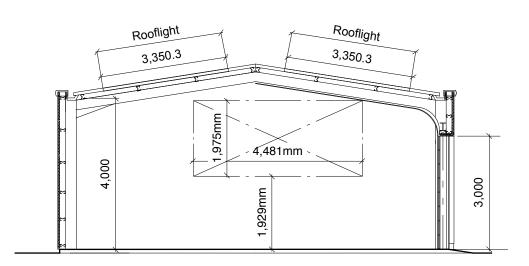
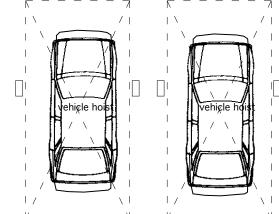


PLAN OF NEW WORKSHOP AS PROPOSED



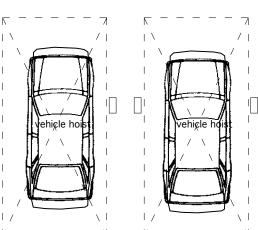


CROSS SECTION NEW WORKSHOP AS PROPOSED



THIS DRAWING AND THE ACCOMPANYING DRAWINGS ARE THE DRAWINGS/TRUE COPY OF THE DRAWINGS REFERRED TO IN THE APPLICATION TO NORTH LANARKSHIRE COUNCIL FOR PLANNING PERMISSION / BUILDING WARRANT DATED

SIGNED ON BEHALF OF W LIVINGSTONE LTD



OUTLINE SPECIFICATION

Kingspan or similar profile steel insulated sheeting panels with transluscent roof light panels, all on patent zed purlins at centres to suit sheeting on steel portal frame, complete with a

Design of primary & secondary steelwork will be by specialist contractor, substructure design by Structural Engineer

Kingspan or similar profile steel insulated panels on zed purlins at centres to suit sheeting on steel portal frames at 5m centres (steelwork design to be checked by Structural Engineer)

PARTITIONS

nternal toilet partition will be loadbearing timber frame capat of supporting water storage tank over, capacity to be confirm

Celling to tollet area will be of timber joists at 450mm centres (joist size to be confirmed); Internal lining of 12.5 mm screw-fixed plasterboard with taped & filled joints. 22mm T. & G. flooring to top of joists. 22mm timber fascia to finish.

Heating TBC - electrically-powered warm air heating (Pow

Cold water supply, hot water supply, single and theee phase electricity supply, Soil, Waste Water & Surface water drainage possible telephone & data connection points.

FLOOR

Floor construction will be 250mm concrete on Kinspan insulation on 'visqueen' heavy gauge D.P.M. on 150mm well consolidated type 1 hardcore,


FOUNDATIONS

All concrete foundations will be to the design of The Structural Engineer

DOORS

4 No. at 3.0m wide X 3.5m high insulated industrial, electrically operated overhead doors no viewing panels required.

2 No. steel-faced personnel doors, approx 900mm wide X 2100mm high, internal panic bars to be fitted 1.5 pairs of hinges per door



Parchitect Ltd

a: 49 Main Street, Bothwell, Lanarksh **t:** 01698 85 4740 **m:** 07549 164 171 **e:** alan@parchitect.co.uk

W. LIVINGSTONE LTD.

PROPOSED NEW WORKSHOP 34 NEW EDINBURGH ROAD, UDDINGSTON, G71 6BS

General arrangement drawings AS PROPOSED Sheet 1 of 2

177 AL(0)004 В