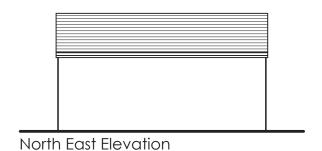
This drawing is copyright and is not to be reproduced. The contractor will be held responsible for the accuracy of works involving the setting out and checking of all dimensions on the drawing and on site.


Dimensions must not be scaled from this drawing.

Unless for planning purposes.

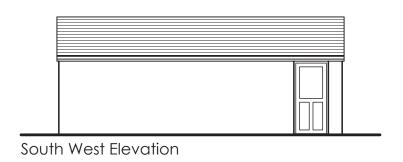




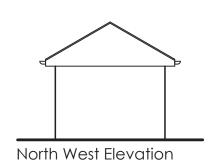








North East Elevation



Existing Garage Elevations 1:100

Proposed Garage Elevations 1:100

Southampton Road, Whaddon, Salisbury, SP5 3HT