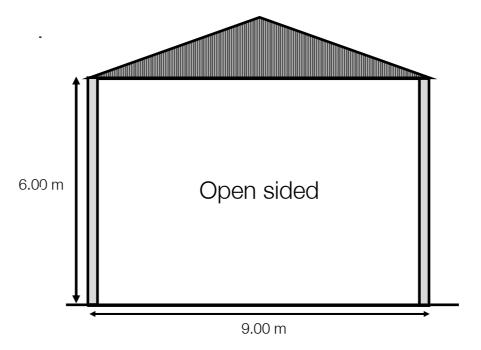
#### East Elevation 1:100


## Fibre Cement Sheeting Yorkshire Boarding 6.00 m Concrete wall

11.0 m

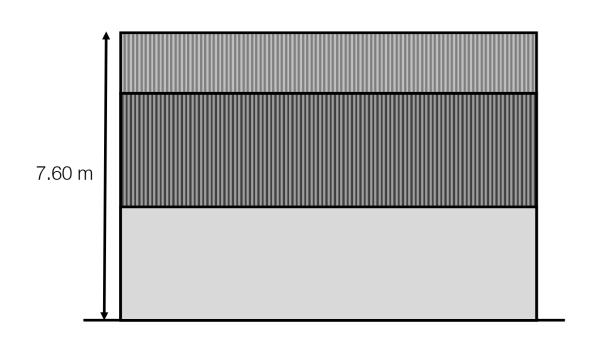
#### **South Elevation 1:100**



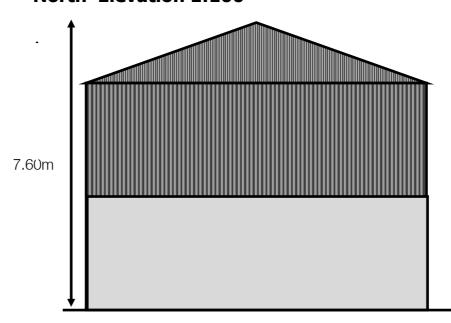
#### Floor Plan 1:100



#### **West Elevation 1:100**



### North Elevation 1:100



# Roger Parry & Partners

Roger Parry & Partners LLP
1 Berriew Street, Welshpool, Powys, SY21 7SQ Tel: 01938 554499 email: welshpool@rogerparry.net

The copyright of this drawing/design is vested in Roger Parry & Partners and must not be copied or reproduced in whole or in part without their written consent

JOB:	Covered Manure Store
CLIENT:	J E Thomas & Son
TITLE:	Elevations and Floor Plan
LOCATION:	Gwyns Barn, Leighton, Welshpool, SY21 9LL
SCALE:	1:100 @A3
DATE:	May 2022
DRAWING NO:	AT/JET/03
DRAWN BY:	AT