Noto

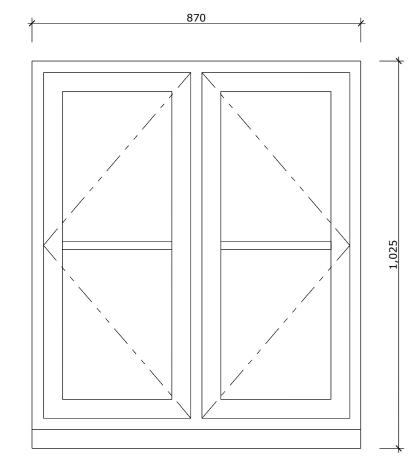
WG01

See drawings number A021-010-PL03 Ground Floor showing window references

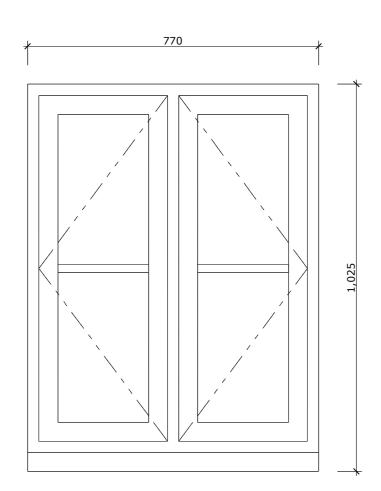
All dimensions must be checked on site by the contactor before commencing work. All work below ground level is shown provisionally. Inspection of ground condition is essential prior to work commencing. Responsibility for establishing the soil and sub-soil conditions rest with the contractor.

Adjacent Proporties and Boundaries are shown for illustrative purposes only and have not been surveyed unless otherwise stated.

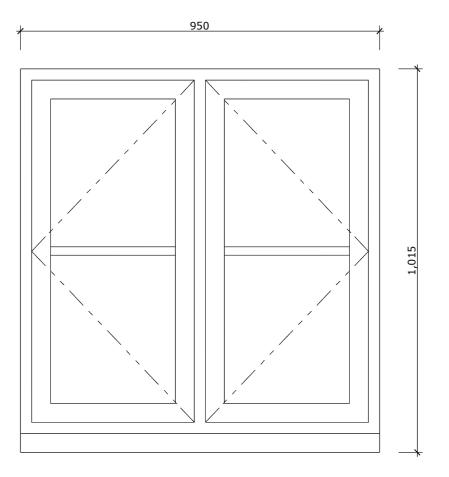
The copyright of this drawing remains with the author and may not be reproduced in any form without prior written consent



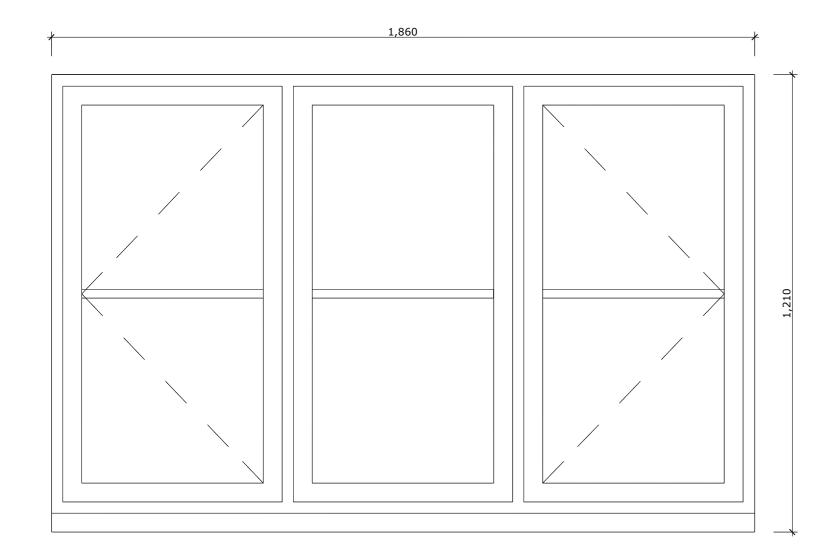
Type W01 (Conservation casement window)



Type W02 (Conservation casement window)
WG02

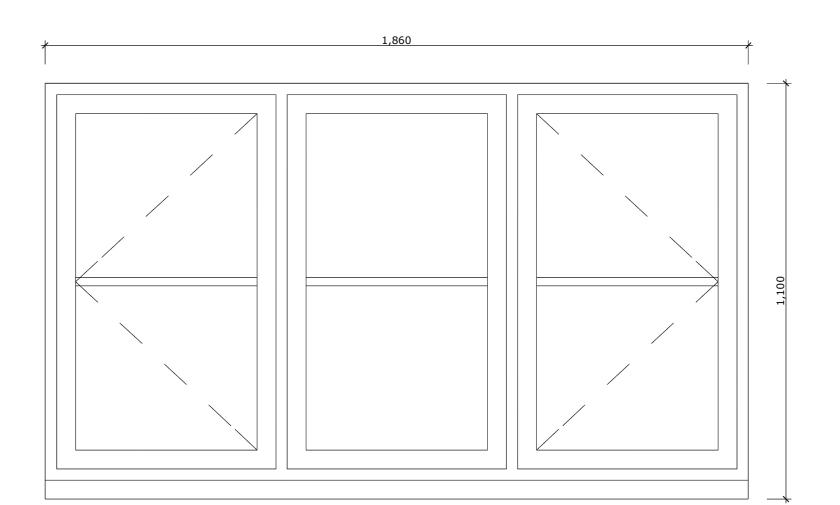


Type W03 (Conservation casement window)
WG-03 and WG04



Type W04 (Conservation casement window)

WG-05



Type W05 (Conservation casement window)

WG-06

New windows to extension:

Ovolo moulded frame and casement internally with external putty line profile. All framing, stiles and rails in sapele hardwood.

Apply highly micro-porous paint finish, colour: White.

Glazing: New windows to extension - slimline double glazing to be 12 mm thick O/A consisting 4 mm Clear /4 mm Argon filled (black spacer) cavity/4 mm Clear Softcoat Low E double glazed units to comply with BS6262, Document L and N.

> t: 01962 866 190 m: 07751 427 813 e: mail@ma-architecture.co.uk www.ma-architecture.co.uk

Chartered Architect

Southgate Chambers 37/39 Southgate St.

Winchester Hampshire SO23 9EH martin allman architecture