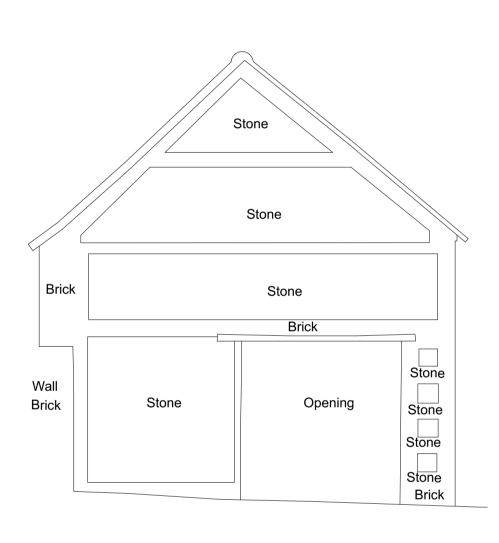
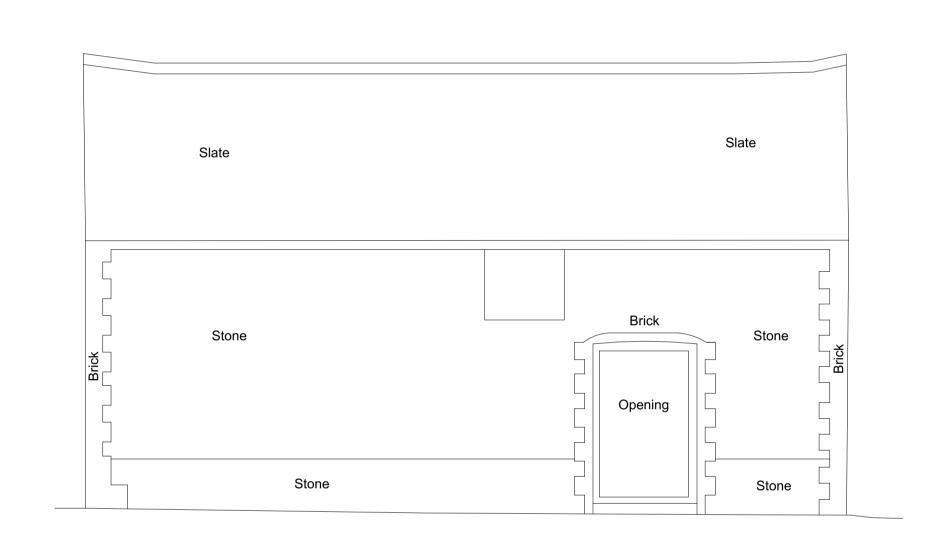
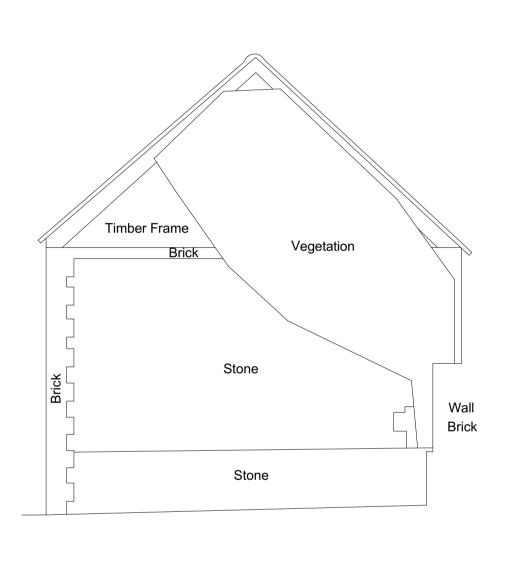


Ground Floor Roof Plan







East Elevation North Elevation West Elevation

Photograph Not To Scale

Existing







Barn Plans and Elevations





DRAWING TITLE

PROJECT NUMBER WORK STAGE DRAWING NUMBER REVISION

Photograph Not To Scale

	diately report any d ons on this docume					or
Rev ID	Revision Description		Date		Checked	Reviewe
Change ID	Change Description			Change Date		Checked

This document and its design content is copyright

It shall be read in conjunction with all other project information including models, specifications, schedules and related consultants

documents. Do not scale from documents. All dimensions to be checked on site.

Gary Johns Architects ©.

44 SILVER STREET, ELY, CAMBRIDGESHIRE, CB7 4JF TEL: +44(0) 1353 665374 E-MAIL: info@johnsarchitects.co.uk WEB: www.johnsarchitects.co.uk

Mitcham Partnerships

Housing Development At No.30 Long Lane Feltwell

Existing Barn Plans and Elevations							
PROPOSED PLAN							
DRAWING STATUS		DRAWING SCALE @ A1					
PRELIMINARY		1:50					
DRAWN BY	REVIEWED BY	DATE OF FIRST ISSUE					
AD	GJ	14.03.2022					