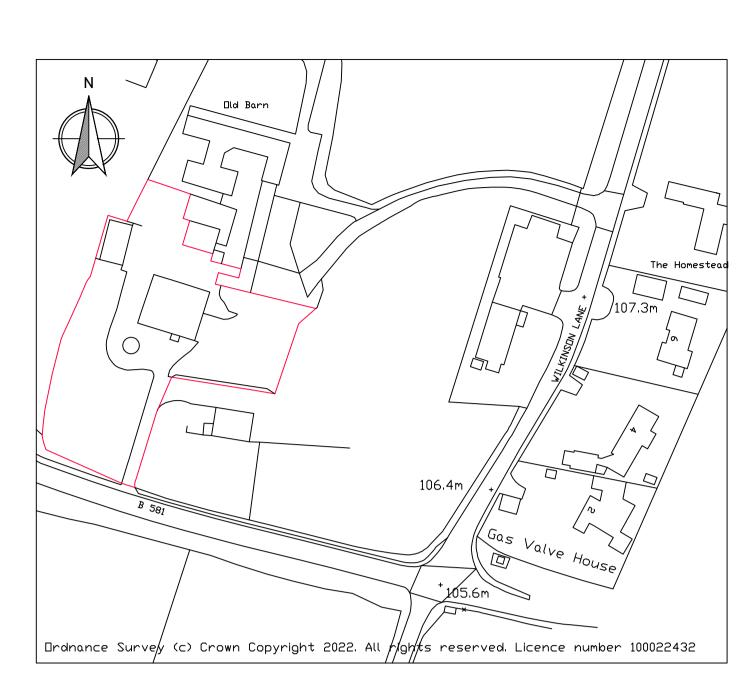
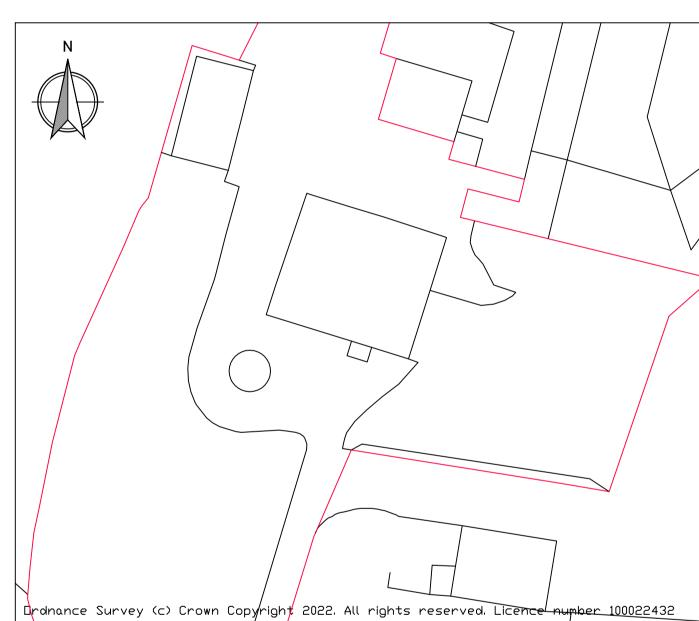



EXISTING GROUND FLOOR PLAN 1:50



SITE LOCATION PLAN 1:1250



BLOCK PLAN 1:500



THE DRAWING REMAINS THE PROPERTY OF THE ART OF BUILDING ITD UNITL PAID FOR IN FULL BY CLIENT, UNTIL PAID FOR IN FULL IS NOT TO BE BUILT FROM WITHOUT PREMISSION FROM THE ART OF BUILDING ITD ANY REVISED DRAWINGS OR ADDITIONAL STRUCTURAL DESIGNS REQUESTED AFTER AGREED DESIGN OR LOCAL AUTHORITY API BEEN GAINED WILL FORM AN ADDITIONAL COST TO THE CLIENT.

DRAWING SIGNED AND APPROVED BY:

PRINT NAME: SIGNATURE

THE ARTOF BUILDING ARCHITECTURE
DESIGN CREATE INSPIRE

t: +44 (0)1509 891105 45, maplewell road
e: info@theartofbuilding.co.uk woodhouse eaves
w: theartofbuilding.co.uk leicestershire, le12 8rg