## **ELEVATIONS VIEWED FROM OUTSIDE**

## SYSTEM

ROOFLIGHT MANUFACTURED FROM 3.5mm THICK MILD STEEL SHEET CURB PRESSINGS AND 3mm THICK MILD STEEL SHEET VENT PRESSINGS

CORNERS MITRED AND FULLY WELDED

## **FINISH**

POLYZINC 770 AFTER ALL FABRICATION.
POWDER COATED TO BS6497 / BS EN 13438
POLYESTER POWDER COATED RAL 9005 (BLACK) MATT

#### HARDWARE & ATTACHMENTS

1PAIR. WELD-ON HINGES

FITTED WITH WELDED MOUNTING PLATES TO FRAME AND VENT PROFILES TO ACCOMODATE VENT OPERATOR.

## GLAZING

PREPARED FOR & SUPPLIED WITH CLEMENT 24mm SEALED UNITS, WITH STEPPED BOTTOM EDGE; WITH SILICONE SEALANT

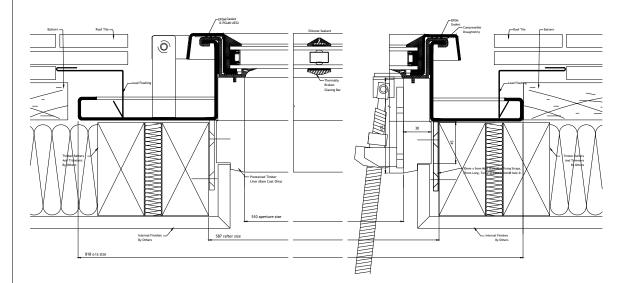
SPACER BAR - SILVER SILICONE CAPPING - BLACK. PERIMETER POINTING - BLACK.

#### GLASS SPECIFICATION:-

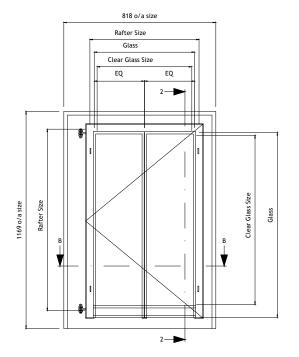
OUTER - 4mm TOUGHENED BIOCLEAN II (SELF CLEANING GLASS)

CAVITY - 16mm ARGON
INNER - 4mm TOUGHENED THERMOFLOAT (STEPPED BACK AT BOTTOM BY 55mm)

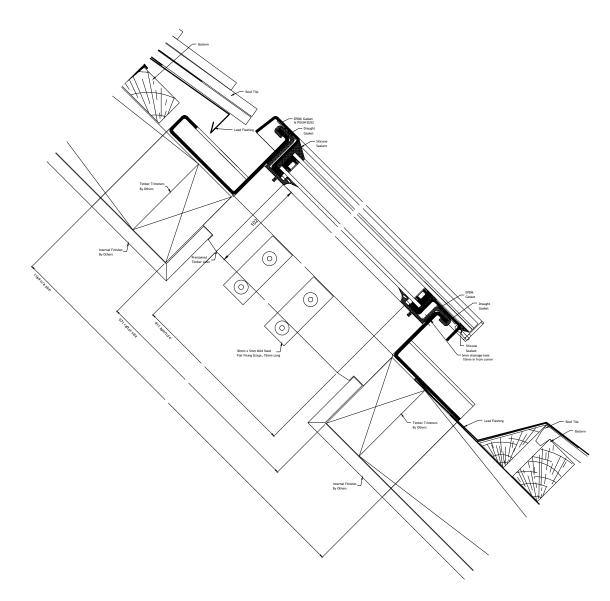
DIM CHART	Overall Size W x H	Aperture Size W x H	Between Timber Trimmers W x H
Clement T SH	960 x 1270	652 x 962	730 x 1026



HALF FULL SIZE



TILE ROOF APPLICATION



HALF FULL SIZE @ A1

1. DO NOT SCALE

2. PLEASE NOTE THAT ALL PRODUCT ARE SUBJECT TO MANUFACTURING TOLERENCE OF +0mm / -2mm

DATE REV INT

# For Information

REVISIONS

COMMENTS

Drawing Title
CLEMENT CONSERVATION ROOFLIGHT
TILE APPLICATION
SIDE HUNG
SHEET 1

Project/Site

Contractor/Client ROOFLIGHT DEPARTMENT

Scale @ A1: 1:2 & 1:10

Drawn By:

Date: 24-05-17

Haslemere
Surrey, GU27 1HR
Tel: 01428 643393
Fax: 01428 644436
E-mail: Info@clementwg.co.uk

D-CRPM-08