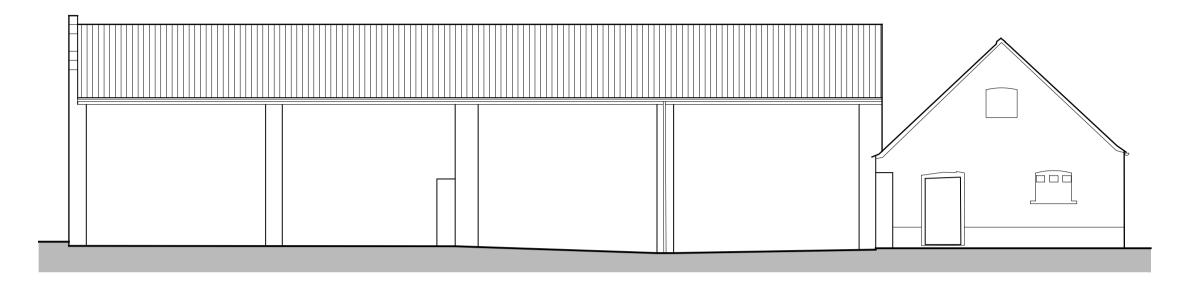
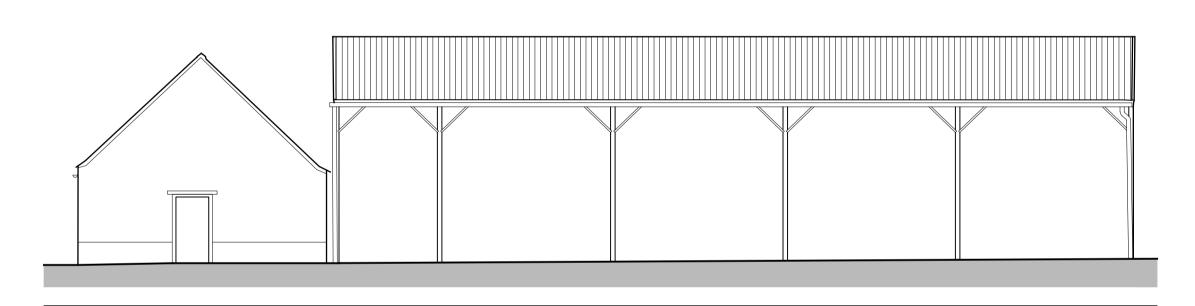


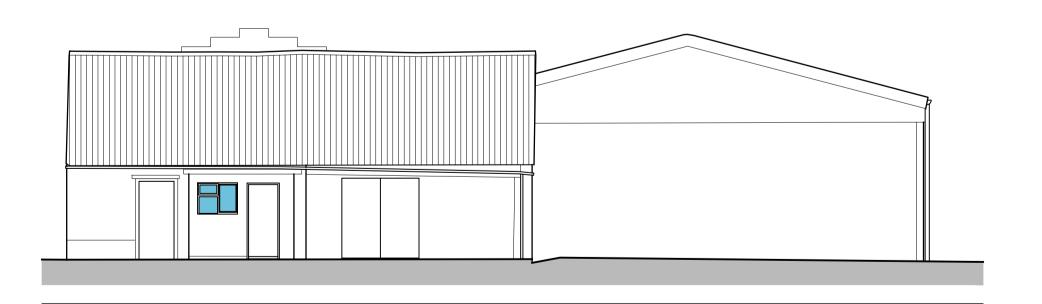
West Elevation Building E



South Elevation Building E



North Elevation Building E



East Elevation Building E

0 1 2 3 4 5m

Copyright

© Robert Doughty Consultancy Limited.

All rights described in the Copyright, Designs and Patents Act 1988 have been asserted.

Building Survey
The existing survey information and drawing has being carried out by others. Its accuracy cannot be guaranteed by The Robert Doughty Consultancy and as such, the practice cannot be held responsible for any discrepancies which may exist between the survey and the as-built information.

- - Description Da

Robert Doughty Consultancy

32 High Street, Helpringham Sleaford, Lincolnshire, NG34 ORA

Tel: 01529 421646 Email: admin@rdc-landplan.co.uk Web: www.rdc-landplan.co.uk

Client
Blankney Estates Ltd

Project

Village Farm Development
Drury Street, Blankney

Drawing

Building E, Existing Plans and Elevations

 Scale @ A1
 Date

 1:100
 02/02/23

 Drawn By
 Checked By

 WW
 PSS

 Job Number
 Status
 Purpose of Issue

 1290-6
 PL
 Planning

Drawing No. 1290-6_PL_GA04