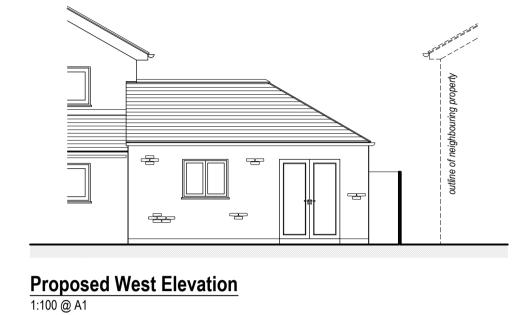


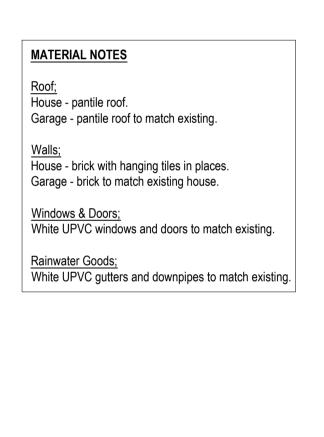
Neighbouring Property

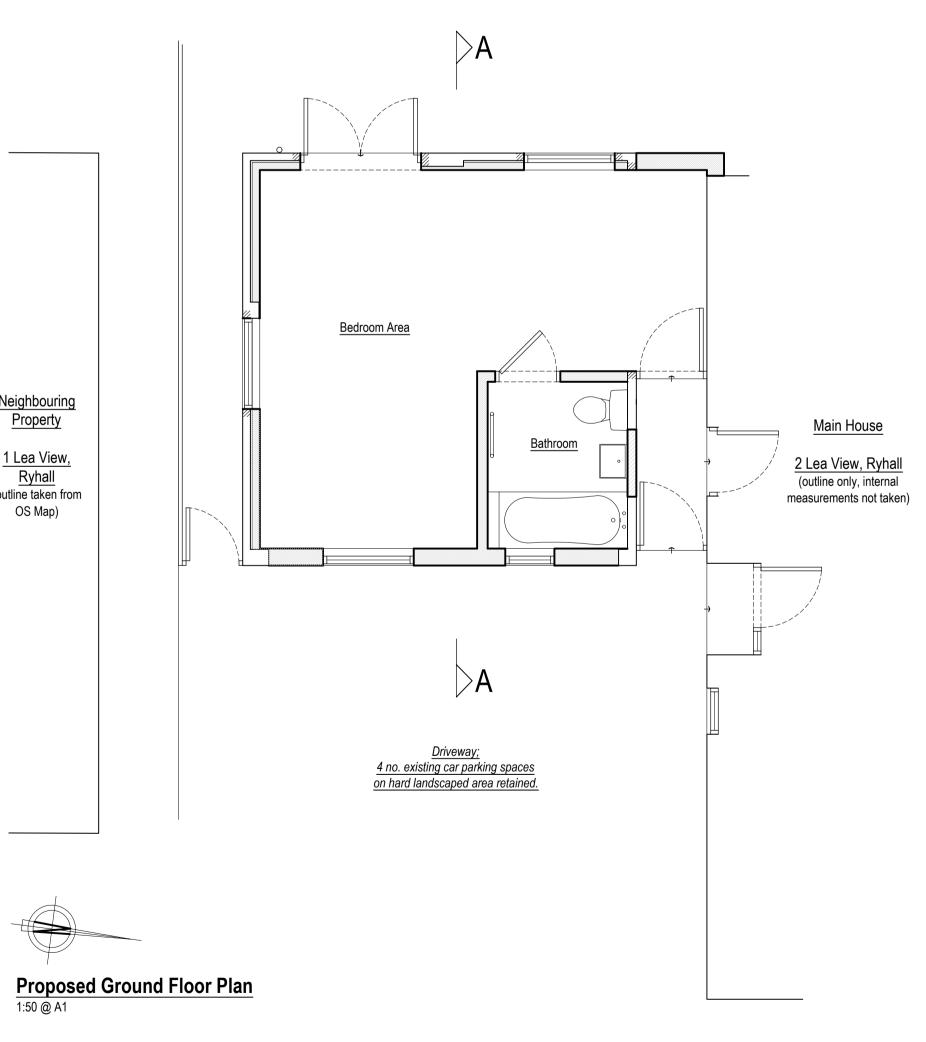
1 Lea View, Ryhall (outline taken from

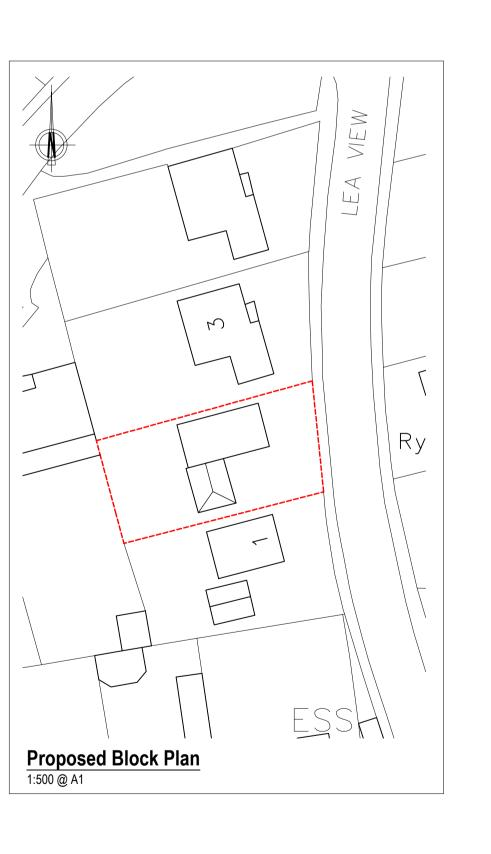
OS Map)











- NOTES:

 Drawing is copyright of Runcorn Architects Ltd.

 The scale ruler drawn below is a guide; contact Architects for any specific onsite dimensions required not noted in writing on drawing details.

 It is the responsibility of the Client/ Employer to ensure Architect and Contractor are aware of all known legal issues, covenants, and the location of services (both underground and overhead) prior to each stage of works.

Scale Ruler

	ПШ		ПШП	ПШШ	ПШШ	ПШШ	ПШШ	ПШП	ПШП				
1:1	ģ	10	mm 2	20	30	40	50	6)	70	80	90	'['''
1:100	Ó	1m	1 2		3	4	5	6	1	7	8	1 9	1
	Ш			ШШ	ПППП	ШШШ	ПППП	ШШ		ШШ	ШШП		
1:20	0	200n	ım 40	00	600	800	1000	120	00 1	400	1600	1800	2
1:200	ģ	2m	4		6	8	10	1	2	14	16	18	
	\Box	$\overline{\Box}$		ПП	ПП	ППП	ПП		П				П
1:5	\prod_{0}^{0}		10	 00mm	ПП	200		30	0		400		П
1:5 1:50			-	00mm		200		30	0		400		
			-			200			0		400 4		
						200 2			0	90	400 4 1 100		120

16.04.23 Text corrected re: height increase of eaves - TR REVISION DATE DESCRIPTION

architects

www.runcornarchitects.co.uk 01572 842115 tom@runcornarchitects.co.uk

Mr & Mrs Avery

Proposed Works at; 2 Lea View, Ryhall, Stamford. PE9 4HZ DRAWING TYPE & DETAILS Planning Drawing; Proposed Elevs, Plans & Section

DRAWN & CHECKED TR

SCALE & PAPER 1:50,100 & 500 @ A1

> DATE November 2022

> > 03a

DRAWING NO. & REVISION

PROJECT REF. 2022 / 22