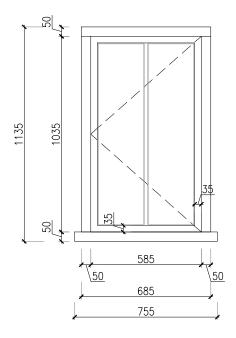
W01

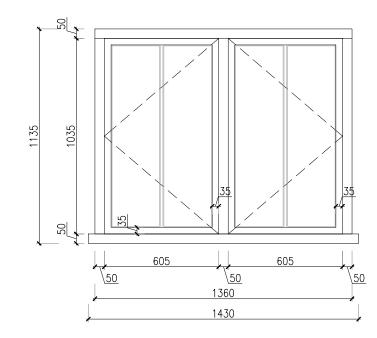
- New window in new opening
- Side Casement
- Clear slimline double glazing to be Histoglass HD12 - 12mm thickness
- Softwood window painted white
- Glazing bar



- New window in new opening
- Side Casement

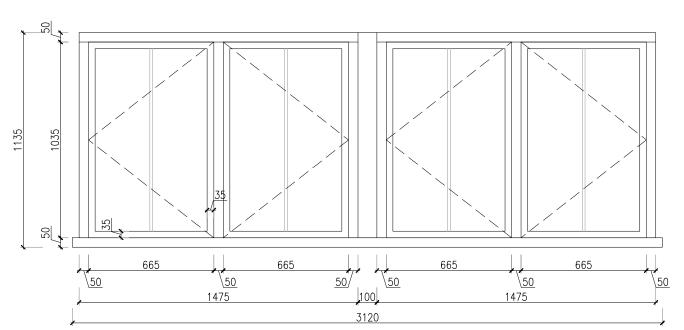
W02

- Clear slimline double glazing to be Histoglass HD12 - 12mm thickness
- Softwood window painted white
- Glazing bar



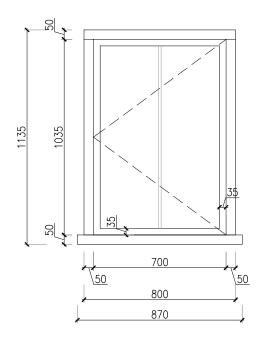
W04, W05

- New window in existing opening
- Side Casement
- Clear slimline double glazing to be Histoglass HD12 - 12mm thickness
- Softwood window painted white
- Glazing bar



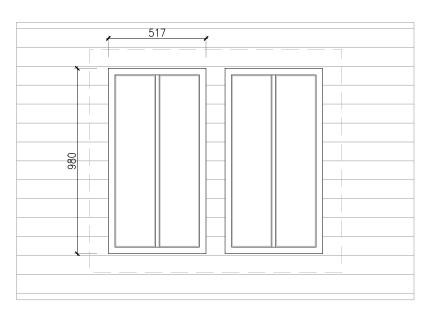
W03

- New window in existing opening
- Side Casement
- Obscure slimline double glazing to be Histoglass HD12 12mm thickness
- Softwood window painted white
- Glazing bar



RL1, RL2

- New rooflights in new openings.
- Fixed
- Clear double glazing
- Conservation Rooflight from the Rooflight Company: CR10-2
- Viewable dimensions: 517mm W x 980mm L



NOTES:

Do Not Scale.

Report all discrepancies, errors and omissions.

Verify all dimensions on site before commencing any work on site or preparing shop drawings.

All materials, components and workmanship are to comply with the relevant British Standards, Codes of Practice, and appropriate manufacturers recommendations that from time to time shall apply.

For all specialist work, see relevant drawings.

This drawing and design are copyright of Clague LLP Registration number OC335948.

Rev Date Description

Project Title

Dr Neville Jackson Church Cottages Shuart Lane St Nicholas at Wade CT7 0NG

Drawing Description

Proposed Extension and Alterations

Window Schedule

BUILDING REGULATIONS PACKAGE

 Scale
 Drawn by

 1:20 @ A3
 CM

 Date
 Checked by

 March 2023
 JF

CLAGUE ARCHITECTS

62 Burgate, Canterbury Kent CT1 2BH

01227 762060

2 Kinsbourne Court, Luton Road, Harpenden, Hertfordshire Al5 3BL

01582 765102

8, Disney Stre

0203 597 6112

CANTERBURY LONDON HARPENDEN

Drawing Number

Revision

30375A_001