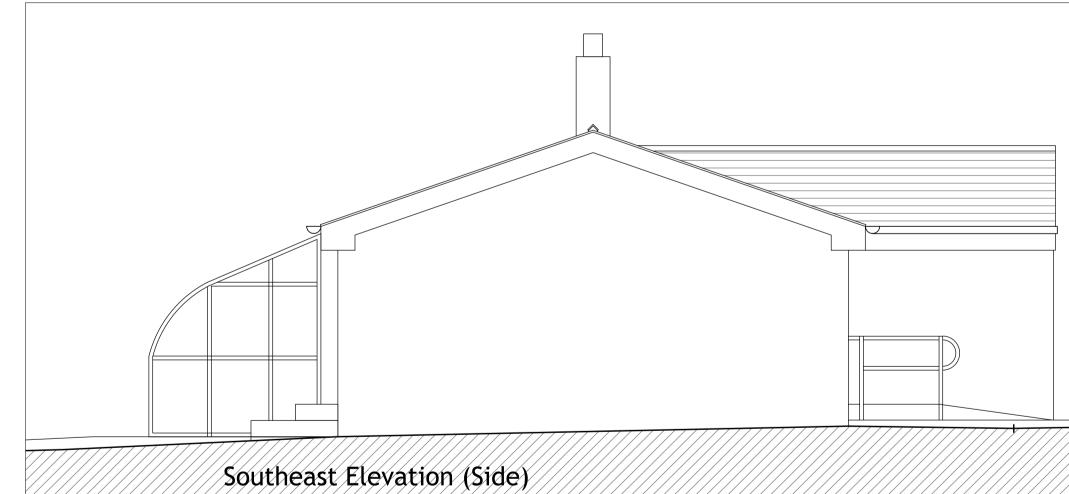







Front Elevation

Rear Elevation showing bowed roof and ridge lines









Stepped access to back door


Temporary ramp to front door

Written dimensions on these drawings shall take precedence over scaled dimensions. Contractors shall verify and be responsible for all dimensions and conditions on the project and Airedale Architects must be notified of any variations from the dimensions and conditions shown by these drawings prior to commencement of any work. All contractors are deemed to have made themselves aware of site conditions prior to entering into any contract.

A1 1:50 A3 1:100 1m

Existing materials: Red brickwork walls Slate roof Brown upvc windows and doors Brown painted timber fascias and soffits Black upvc rainwater goods

Uneven paving flags to building perimeter Temporary ramp access to front door Stepped access to back door Dilapidated conservatory with internal step up to dwelling



 $\sim\sim\sim\sim\sim$

A UPDATED FOR PLANNING SUBMISSION 07.07.23 ML DATE DRAWN REV DESCRIPTION

airedalearchitects

5A Chapel Lane, Bingley, BD16 2NG 01274 551140 office@airedalearchitects.com www.airedalearchitects.com

CLIENT	Mr Clarke				
ADDRESS	The Bungalow, Pit Lane Micklefield, Leeds, LS25 4BU				
PROJECT	Aids and Adaptations				
DRAWING	Existing Elevations				
DRAWN	AM	DATE	Feb 2023	SCALE	1:50@A1
DWG No.	2331/03A				
STATUS	EXISTING				