

Plate 30 Possibly reused timber in the cowhouse, facing west.



Plate 31 West internal elevation of the cowhouse, facing west.



Plate 32 North shippon, facing southeast.



Plate 33 Timber stalls in the cowhouse, facing southeast.



Plate 34 Central passage in the north shippon, facing south.



Plate 35 Blocked aperture in the north shippon. Facing west.



Plate 36 Door in the north elevation. Large beam supporting the hayloft.



Plate 37 West outshut interior, facing north.



Plate 38 Doorway in the west elevation of the barn, facing east.



Plate 39 North part of the west outshut, facing northeast.



Plate 40 Interior of the east outshut, facing southwest.



Plate 41 East elevation of the main range, facing southwest.



Plate 42 Interior of the east outshut, facing south.



Plate 43 Sliding door in the east outshut, facing west.



Plate 44 Modern part of the east outshut, facing southeast.



Plate 45 East elevation of the cottage, facing west.



Plate 46 General view of the cottage, facing northwest.



Plate 47 East elevation of the cottage, facing southwest.



Plate 48 South elevation of the cottage, facing north.



Plate 49 West elevation of the cottage with a modern extension, facing southeast.



Plate 50 West gable of the cottage, facing southeast.



Plate 51 North elevation of the cottage, facing south.



Plate 52 Room 1 in the cottage, facing southeast.



Plate 53 Room 2 in the cottage, facing south.




Plate 54 Fireplace in Room 3, facing southeast.




Plate 55 Iron fittings in Room 3, facing east.




Plate 56 Door between Room 1 and modern outshut, facing east.




Plate 57 Ornate handle in Room 1.



Plate 58 Modern extension, facing northwest.