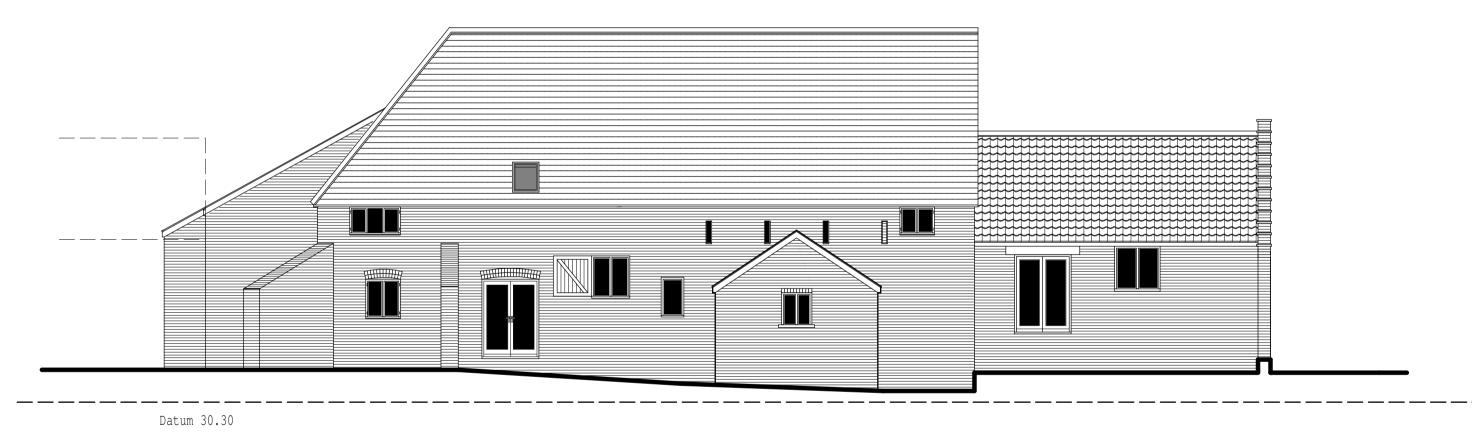
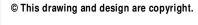


## FRONT ELEVATION



SIDE ELEVATION



Do not scale from this drawing. Use only figured dimensions. If in doubt, ask. All dimensions are to be checked on site.

Any discrepancies should be reported immediately to the Architect.




Datum 30.30

## REAR ELEVATION



SIDE ELEVATION



Scale Bar - Metres

0 1 2 3 4 5 6 7 8 9 10

Drawing Number

4411-07A

© 2022 Patrick Allen & Associates Limited | Registered No: 4694261

Feb 2023 --

Planning

1:100