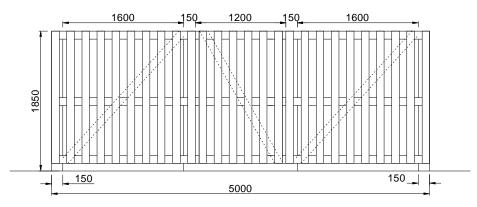
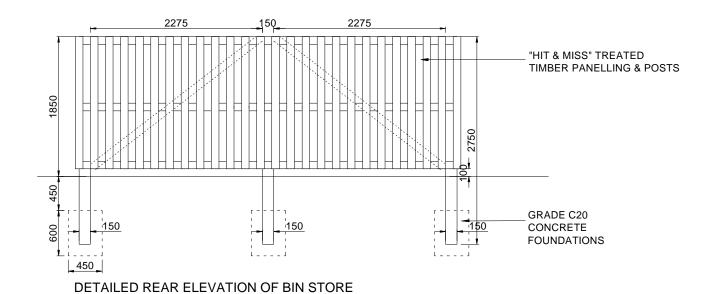
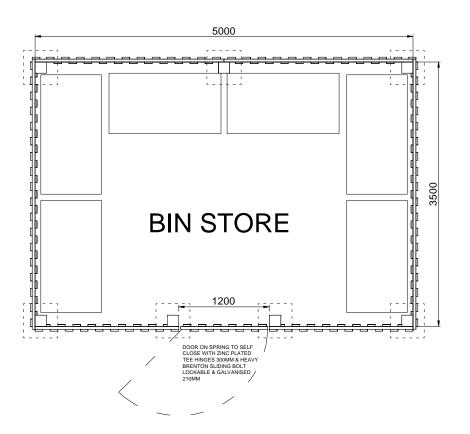


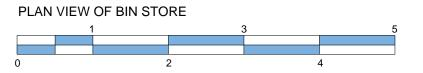
SIDE ELEVATION OF BIN STORE




FRONT ELEVATION OF BIN STORE









GARFORTH LS25 2DY

ideal carehomes

BIN STORE DETAIL

SCALE	1:50, 25 @ A3	DATE	09-05-12
DRAWN	EJ	DWG NO.	SDL-033A
DRAWING STATUS			
FEASIBILITY		PLANNING SUBMISSION	
PLANNING APPROVAL		REGULATION SUBMISSION	
		CONCERNICATION ISSUE	