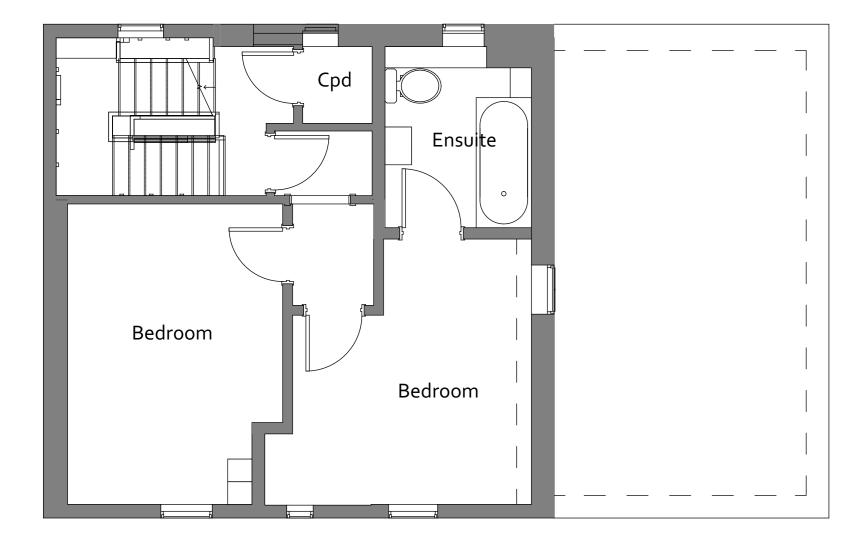
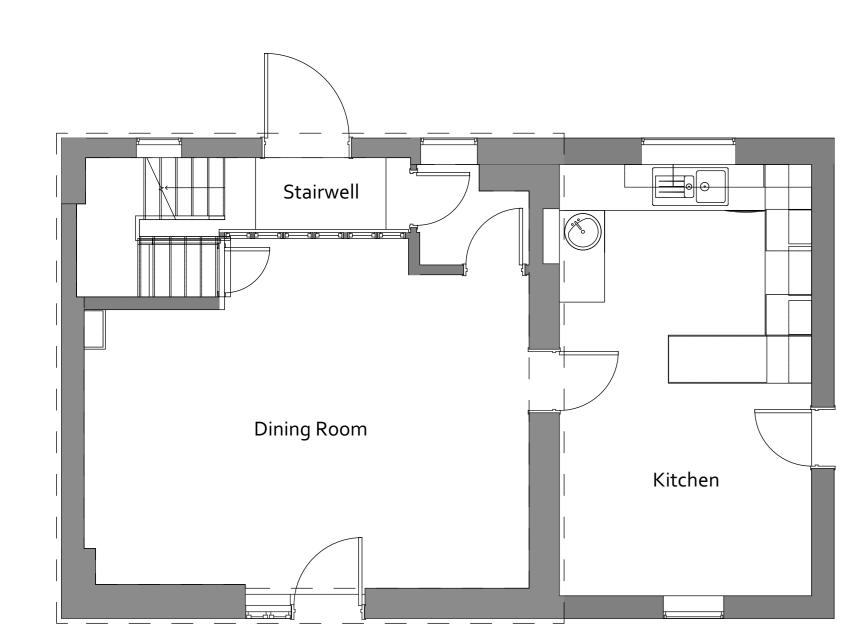


Second Floor



First Floor



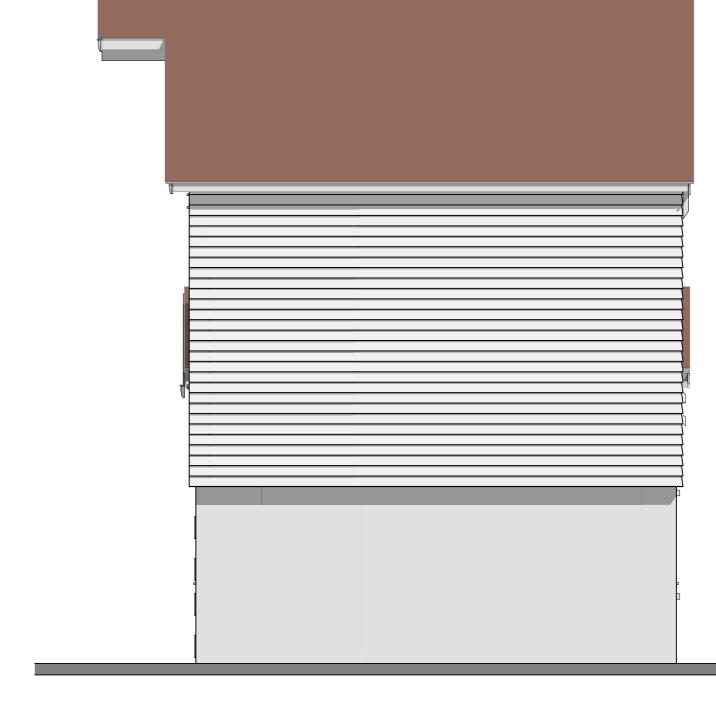
**Ground Floor** 



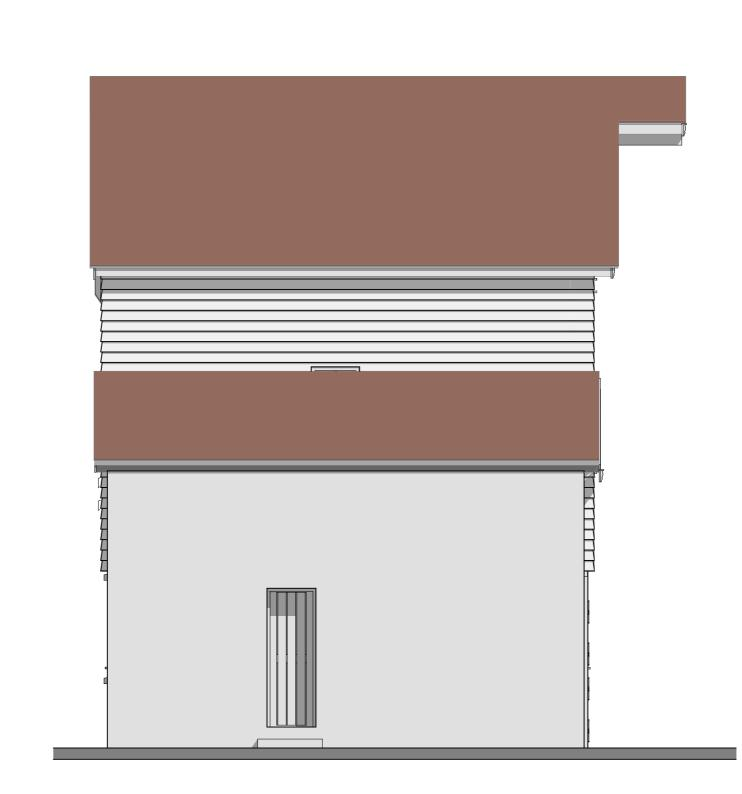
2 | Mill House - Front Elevation | 1:50



4 | Mill House - Rear Elevation | 1:50



3 | Mill House - Right Flank Elevation | 1:50



5 | Mill House - Left Flank Elevation | 1:50

1:50 1 2 3 4 5m

## Notes

This drawing is © GPM2 Design Ltd. and is not to be copied, reproduced or re-distributed either in whole or in part without the prior written permission of the originator or until such time as an

## assignable license is granted.

The originator shall have no responsibility for any liability, loss, cost, damage or expense arising from or relating to any use of this document other than for its intended purpose on this project.

This drawing shall be read in conjunction with all other relevant drawings, specifications and associated documentation. Any discrepancies, errors or omissions are to be reported to the originator before proceeding with work.

All dimensions are to be checked on site by the contractor prior to proceeding with any works or preparing shop/manufacturers drawings.

## Residual Risks Where noted on drawing with this symbol

In addition to the hazard/risks normally associated with the types of work detailed on this drawing take note of the above. It is assumed that all works on this drawing will be carried out by a competent contractor working, where required, to an appropriate method statement. All materials, workmanship and components must comply with the relevant British Standards, codes of practice, accredited details and any manufacturers

Rev	Date	Description
P1	29/08/2023	Amendments for Planning Validation

## No Changes - Retain as 4 Bedroom Dwelling



CDM/9A	RCHITECTURE	
	ESIGN	
ARCHITECTURE & DESIGN	URVEYORS     IT	
Coach House Mews   Quex Park   Birchington   Kent   C	Т7 0ВН	
Client		
Project  Rorkolov House		
Berkeley House		
Site Development		
Lynsted Lane Sittingbo	urne	
Drawing Description		
Mill House - As Existing		
view scale @ A1 - <b>1:50</b>	Drawn by	
view scale @ A1 - 1:50 Drawing No.	Drawn by	
	Drawn by	
Drawing No.		

1 | Mill House - As Existing | 1:50