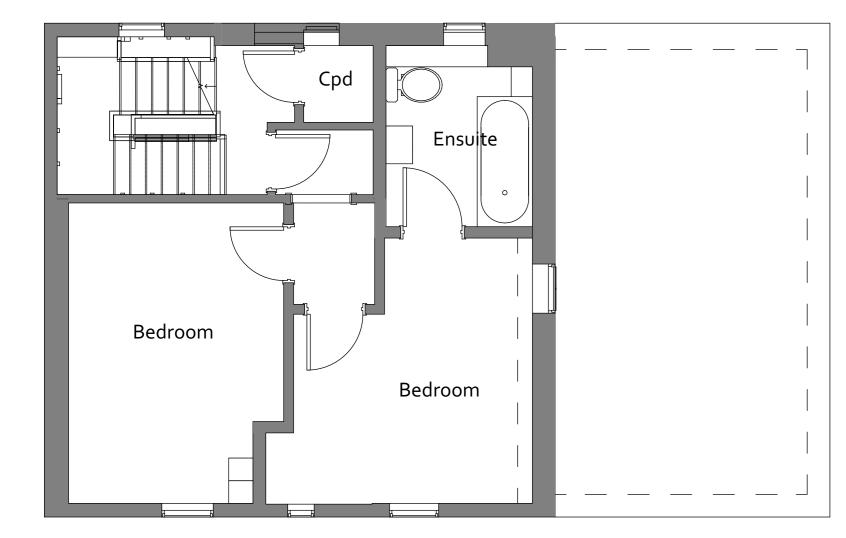
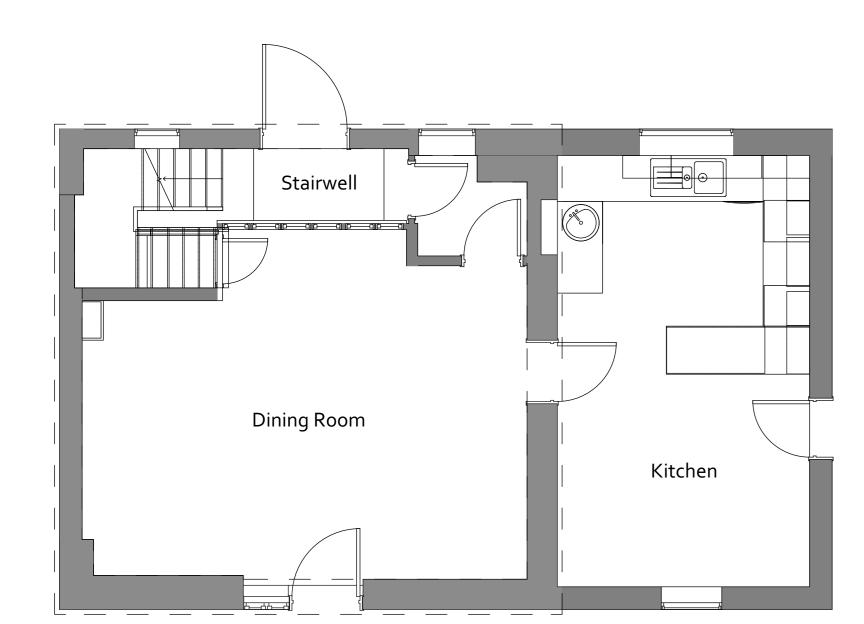


Second Floor



First Floor



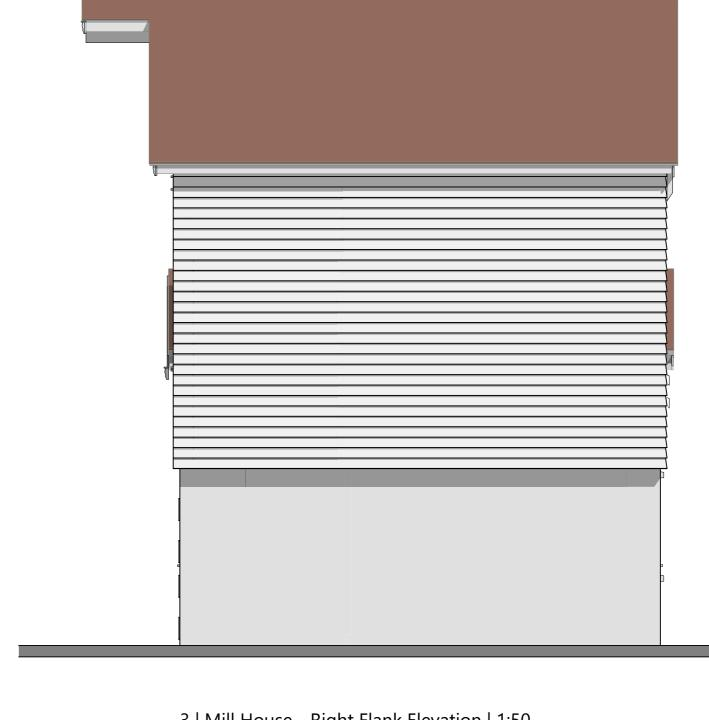
Ground Floor



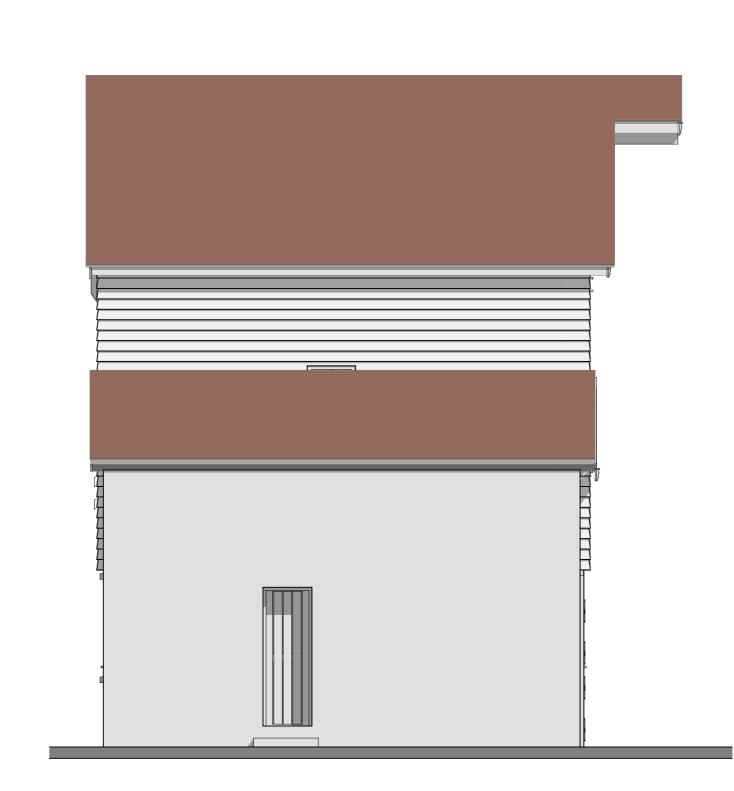
2 | Mill House - Front Elevation | 1:50



4 | Mill House - Rear Elevation | 1:50



3 | Mill House - Right Flank Elevation | 1:50



5 | Mill House - Left Flank Elevation | 1:50

This drawing is © GPM2 Design Ltd. and is not to be copied, reproduced or re-distributed either in whole or in part without the prior written permission of the originator or until such time as an

assignable license is granted.

The originator shall have no responsibility for any liability, loss, cost, damage or expense arising from or relating to any use of this document other than for its intended purpose on this project.

This drawing shall be read in conjunction with all other relevant drawings, specifications and associated documentation. Any discrepancies, errors or omissions are to be reported to the originator before proceeding with work.

All dimensions are to be checked on site by the contractor prior to proceeding with any works or preparing shop/manufacturers drawings.

Residual Risks Where noted on drawing with this symbol In addition to the hazard/risks normally associated with the

types of work detailed on this drawing take note of the above. It is assumed that all works on this drawing will be carried out by a competent contractor working, where required, to an appropriate method statement. All materials, workmanship and components must comply with the relevant British Standards, codes of practice, accredited details and any manufacturers

Description 29/08/2023 Planning Issue

Retain as 4 Bedroom Dwelling



	<u>CHITECTUR</u>
GPIVI (2)	-SIG
ARCHITECTURE & DESIGN ● CHARTERED BUILDING SUR' PROJECT MANAGEMENT ● PLANNING & DEVELOPMENT	VEYORS •
Coach House Mews Quex Park Birchington Kent CT7 (t: 01843 268010 e: info@gpm2.co.uk	0ВН
Client	
Project	
Berkeley House	
Site Development	
Lynsted Lane Sittingbou	rne
Drawing Description	
Mill House - As Proposed	
Willi Floose - As Floposed	
Will House - As Froposeu	
wiii rioose - As i roposeu	
view scale @ A1 - 1:50	Drawn l
	Drawn b
view scale @ A1 - 1:50	
view scale @ A1 - 1:50 Drawing No.	Drawn b

1 | Mill House - As Existing | 1:50