OOO Open Design Studio



Earnley Place Existing Site Images

To be read in conjunction with application documents and drawings.



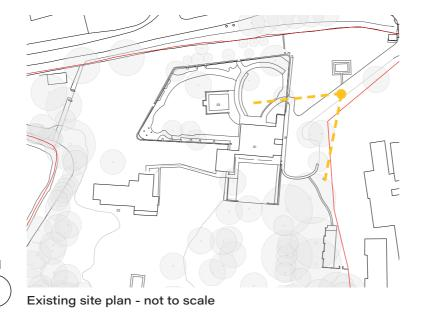
Existing Site Images

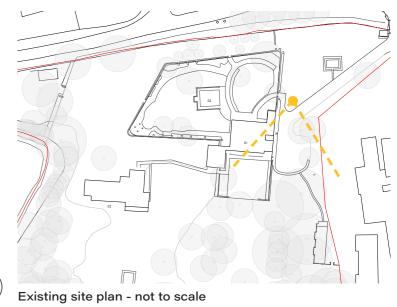
Image 01 View from driveway toward north east corner of walled garden and dwelling



Image 02 View toward southern driveway zone









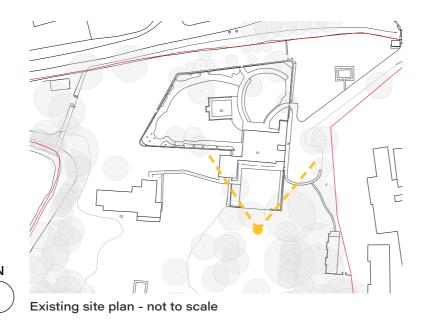
Existing Site Images

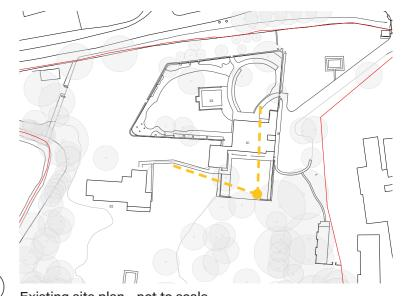
Image 03 View toward southern elevation from within general garden area



Image 04 View toward southern elevation from within general garden area







Existing site plan - not to scale



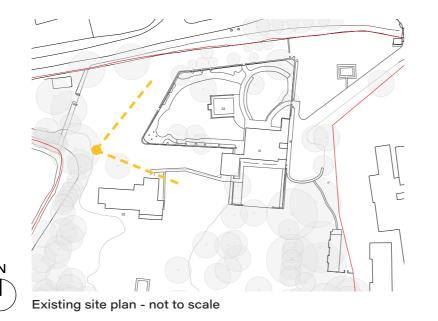
Existing Site Images

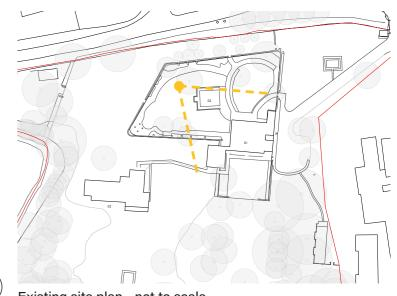
Image 05 View towards south west corner of walled garden and main dwelling



Image 06 View towards north east corner of dwelling (taken from within walled garden)







Existing site plan - not to scale



Existing Interior Images

Ground Floor - side entrance

Image 07a Image 07b

Ground Floor - internal

Image 08a

Image 08b

Image 09

lmage 10



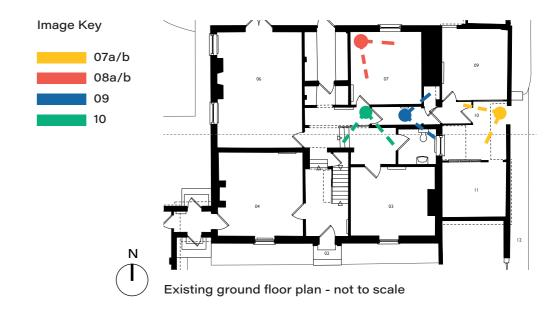














Existing Interior Images

First Floor - internal Image 11

lmage 12

Image 13

Second Floor - internal

lmage 14

lmage 15

lmage 16





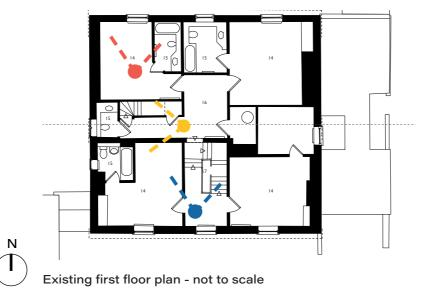


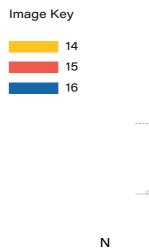


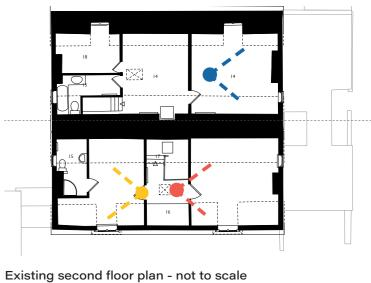












hello@open-designstudio.co.uk www.open-designstudio.co.uk



Open Design Studio