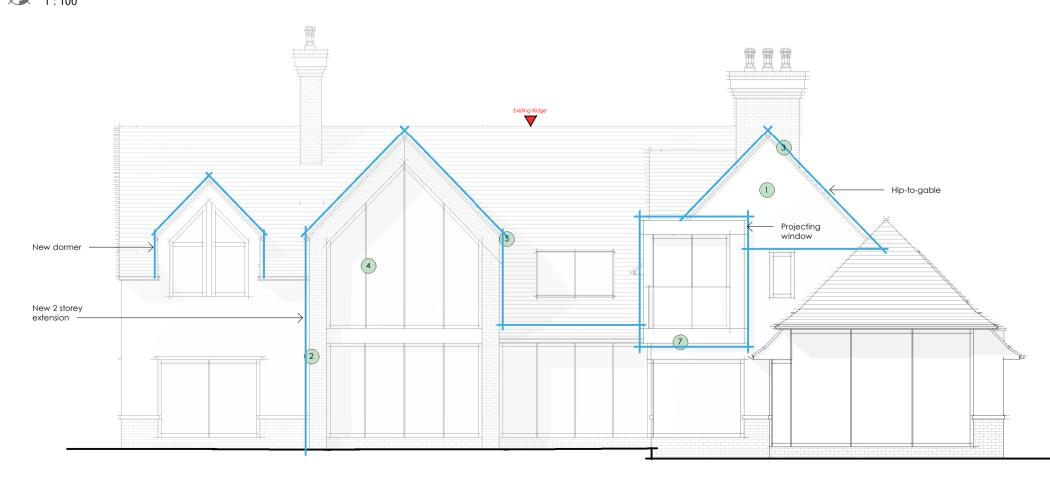
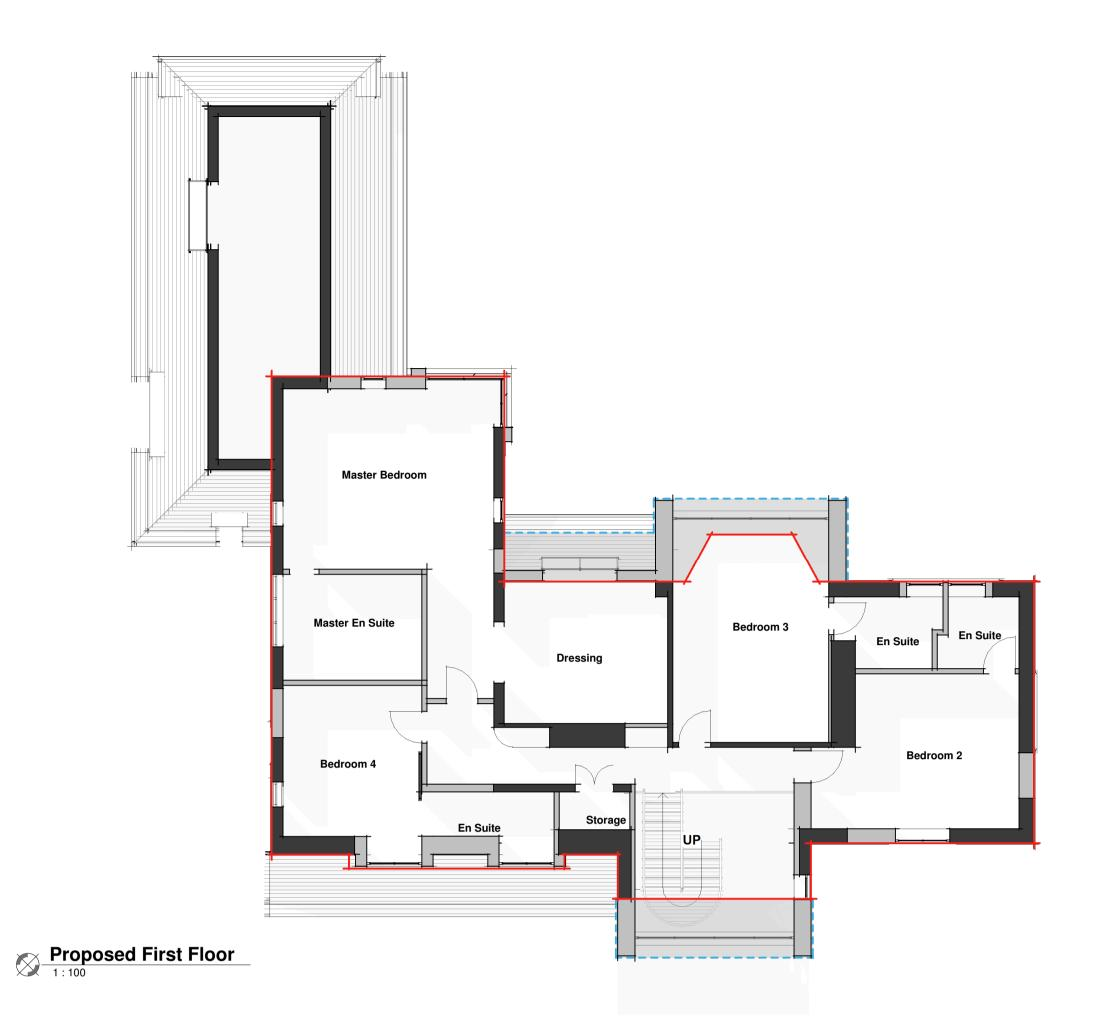


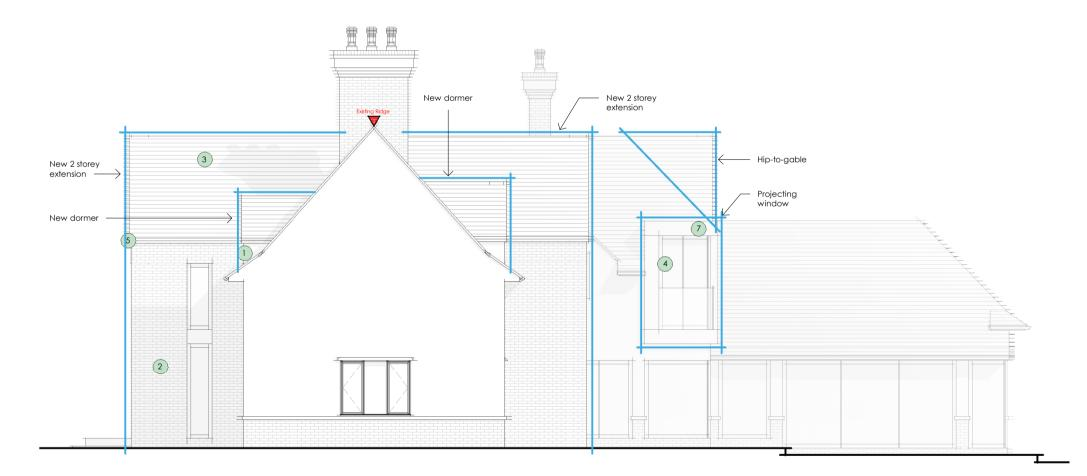
Proposed North-East Elevation (Front)



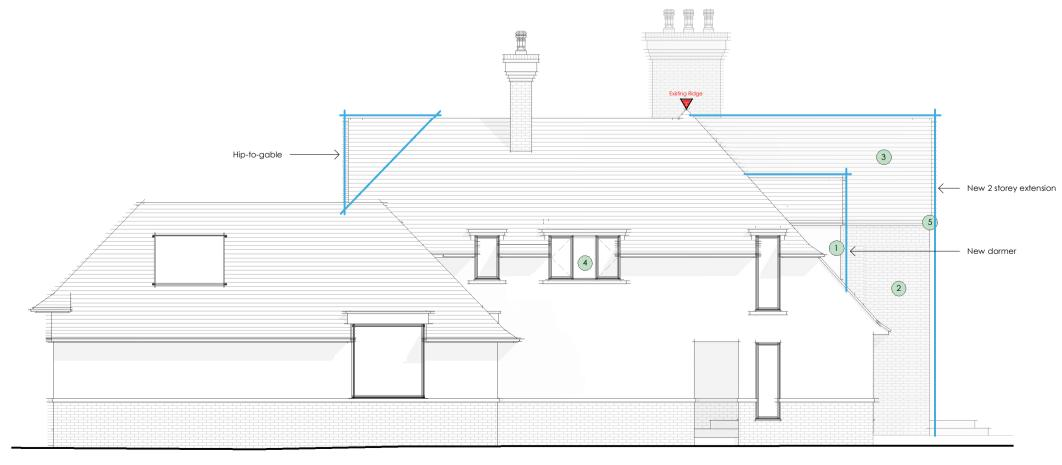
Proposed South-West Elevation (Rear)


0m	1m	51	m 10	0m 20	0m





Proposed North-West Elevation (Side)







PLANNING

The contractor is requested to check all dimensions on site prior to work beginning. Any discrepancies within the drawings should be reported prior to commencement of works. It is assumed that all works on this drawing will be carried out by a competent contractor, working where appropriate to an approved method statement.

This drawing is copyright and owned by Whitebox Architecture and is for use on this site only, unless contractually stated otherwise.

<u>plan key</u>

Existing walls to be retained

- Proposed new walls
- Outline of existing
- --- New build element

MATERIALS KEY

- White render to match existing
- 2 Red brick to match existing
- 3 Roof tiles to match existing
- Grey Aluminium glazing
- 5 Rainwater goods to match existing
- 6 Solid wood door
- Grey coated aluminium cladding

A	Updated for planner feedback	10.03.23	PA	JW

WhiteBox Architecture

RIBA Architects & Interior Designers

studio@whiteboxarchitecture.com//www.whiteboxarchitecture.com 8 Church Hill, Knutsford, WA16 6DH

t: +44 1565 754 500

project

scale

Huyton Fold House

drawing title

Proposed Plans and Elevations

date 1:100@A1 09/20/23

job number drawing number 2581



checked

PA

drawn

JW