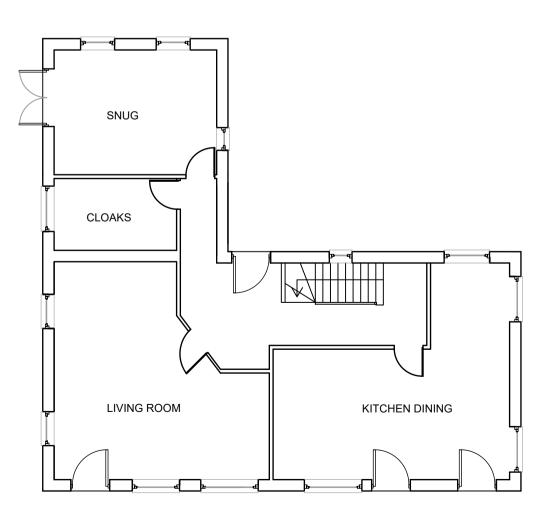
The content of this drawing is subject to the provision of the Copyright Act 1956. Work to figured dimensions only. Site dimensions are to be checked before work is started. Any discrepancy whatsoever between any information contained on this drawing and any other document or drawing must be drawn to the attention of the Architect by the contractor before the work is executed. IF IN DOUBT ASK IMMEDIATELY.



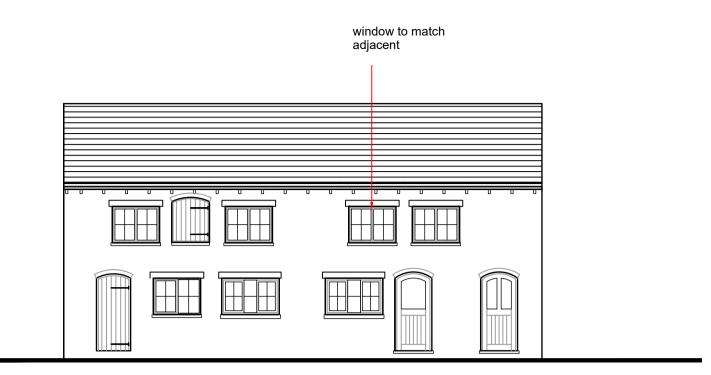
FRONT ELEVATION



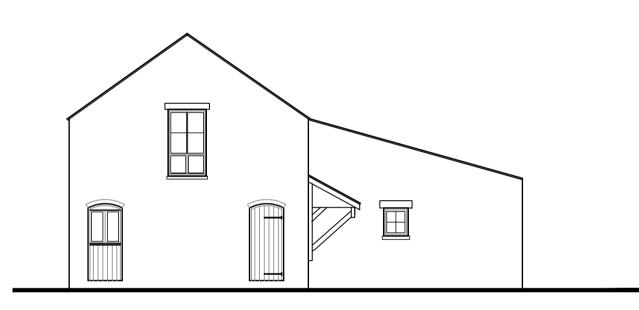
SIDE ELEVATION FACING NORTH EAST



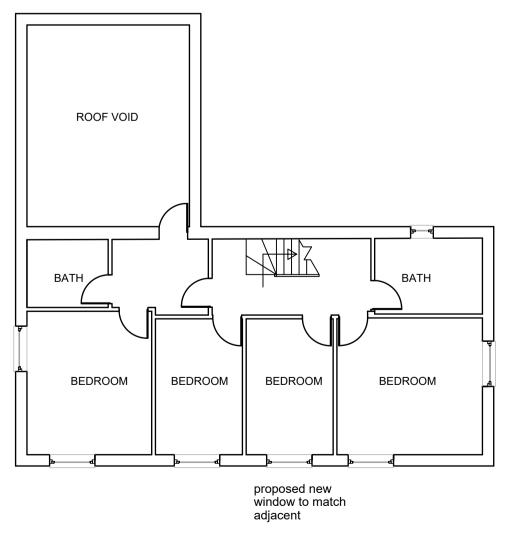
GROUND FLOOR PLAN



REAR ELEVATION



SIDE ELEVATION FACING SOUTH WEST



FIRST FLOOR PLAN

willacy horsewood partnership

ate	job no.	drawing no.	rev
1 OCT '23	MSW176	PR01	
	ite	,,,,,	te job no. drawing no.