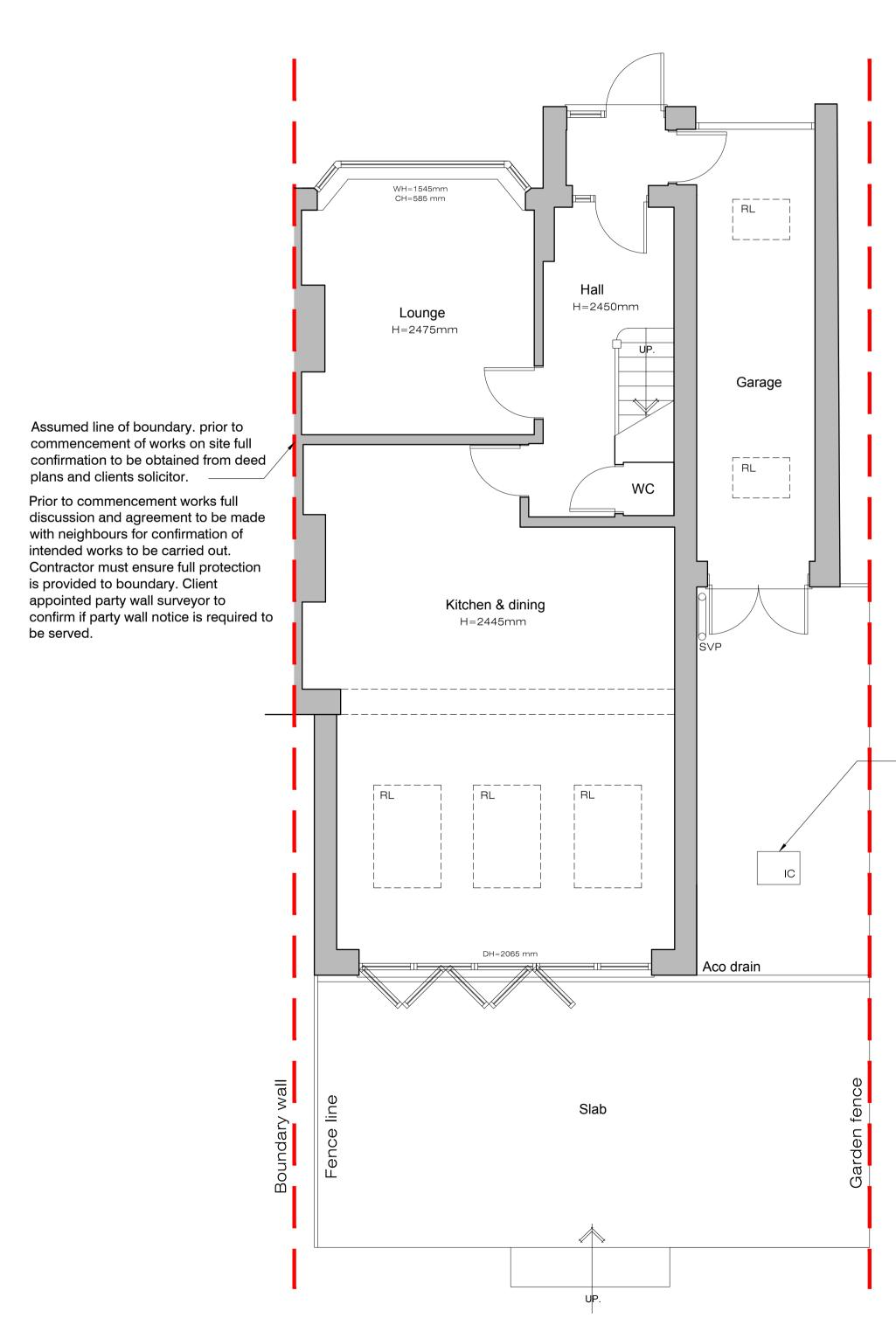
FOR PLANNING PURPOSES ONLY

PRIOR TO COMMENCEMENT OF WORKS ON SITE AND WITH ADVANCED NOTICE. CLIENT-CONTRACTOR TO SUBMIT A BUILDING NOTICE APPLICATION TO BUILDING CONTROL. NO WORKS TO COMMENCE UNTIL APPROVALS GRANTED.

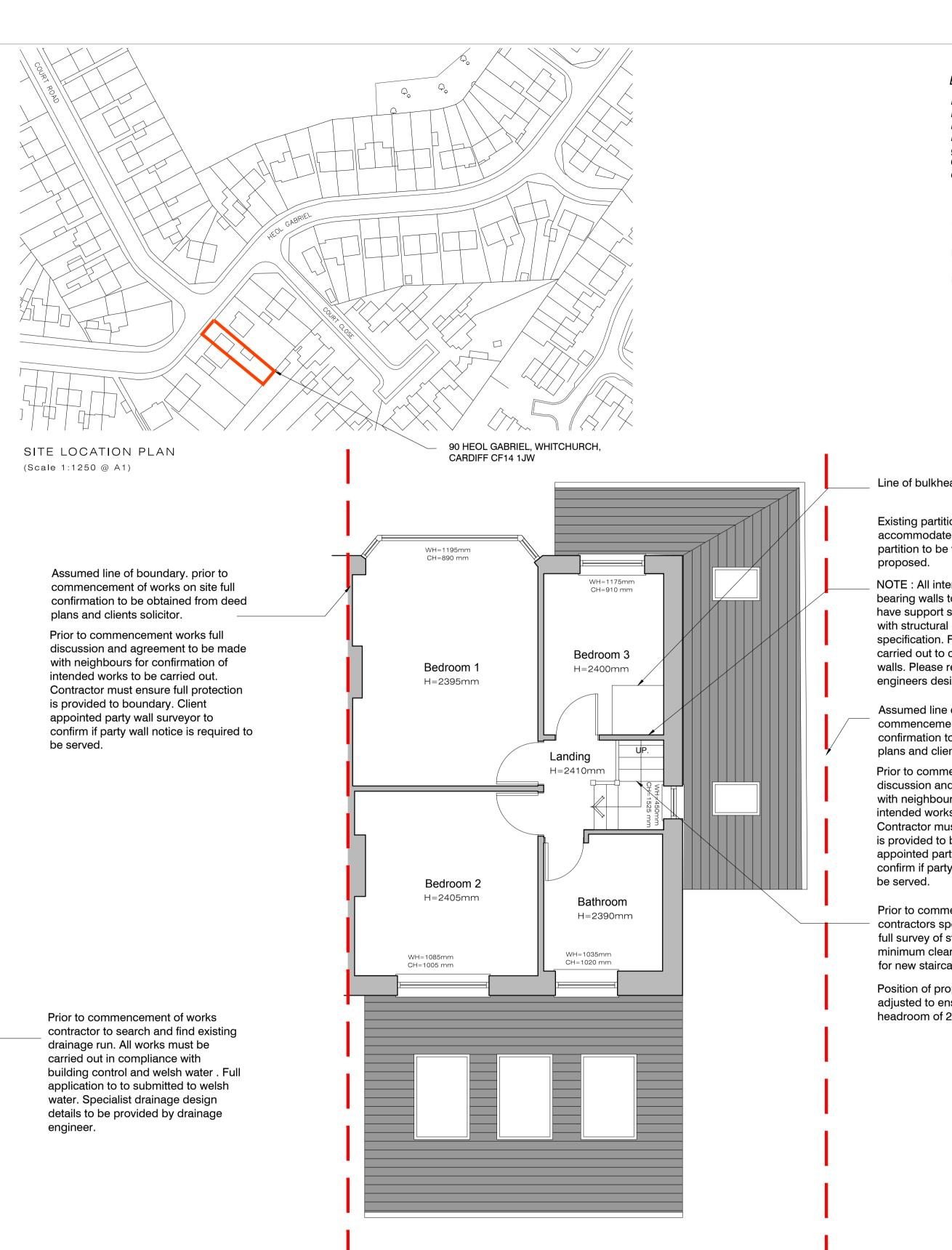
FULL PARTY WALL AGREEMENT TO BE SUBMITTED BY CLIENT APPOINTED PARTY WALL SURVEYOR.



EXISTING GROUND FLOOR PLAN (Scale 1:50 @ A1)

500 1000 1500 2000 2500mm

ALL DIMENSIONS INDICATED TO BE CHECKED ON SITE



EXISTING FIRST FLOOR PLAN (Scale 1:50 @ A1)

0 500 1000 1500 2000 2500mm

ALL DIMENSIONS INDICATED TO BE CHECKED ON SITE

EXISTING FINISHES LEGEND

Roof Finish - Brown tiles. External Walls - render & tiles . Fascia and soffits in white uPVC. External doors, windows and patio doors in white & grey uPVC units. Gutters and Downpipes - Black uPVC gutters and downpipes with matching fixings.

Prior to commencement works full discussion and agreement to be made with neighbors for confirmation of intended works to be carried out. Contractor must ensure full protection is provided to boundary. Client appointed party wall surveyor to confirm if party wall notice is required to be served.

NOTE: These drawings have been prepared for planning purposes only. Full building control approval to be obtained by the client/ contractor prior to commencement of works

All dimensions indicated to be checked on site prior to any fabrication of materials. note all dimensions indicated taken with standard tape measure for planning purposes. Full electronic station survey to be taken for complete accuracy.

Line of bulkhead.

Existing partition to be removed to accommodate new stairs, and new partition to be formed as shown in

NOTE: All internal / external load bearing walls to be demolished and have support strictly in compliance with structural engineers design and specification. Full survey to be carried out to confirm load bearing walls. Please refer to structural engineers design and specification.

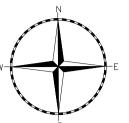
Assumed line of boundary, prior to commencement of works on site full confirmation to be obtained from deed plans and clients solicitor.

Prior to commencement works full discussion and agreement to be made with neighbours for confirmation of intended works to be carried out. Contractor must ensure full protection is provided to boundary. Client appointed party wall surveyor to confirm if party wall notice is required to

Prior to commencement of works contractors specialist joiner to carry out full survey of stairwell area to ensure minimum clearance for headroom of 2m for new staircase.

Position of proposed staircase may be adjusted to ensure minimum clearance for headroom of 2m for new staircase.

LOCATION PLAN NTS



THE DRAWINGS RELATE TO THE PROPOSED EXTENSION WORKS AT 90 HEOL GABRIEL, WHITCHURCH, CARDIFF CF14 1JW.

FOR STRUCTURAL DETAILS PLEASE REFER TO CLIENT APPOINTED STRUCTURAL ENGINEERS DESIGN AND FULL SPECIFICATION.

THE DRAWING HAS BEEN PRODUCED FOR PLANNING PURPOSES ONLY.

CONTRACTOR MUST ENSURE A FULL **BUILDING CONTROL APPLICATION IS** SUBMITTED PRIOR TO COMMENCEMENT OF ANY WORKS ON SITE.

ALL DEMOLITION WORKS SUBJECT TO STRUCTURAL ENGINEERS APPROVAL AND FULL DESIGN AND SPECIFICATION.

ALL PLANNING CONDITIONS TO BE APPROVED PRIOR TO COMMENCEMENT OF RELATED WORKS.

DRAINAGE DETAILS ARE INDICATIVE ONLY. CLIENT APPOINTED SPECIALIST TO PROVIDE DESIGN AND TO BE APPROVED BY BUILDING CONTROL AND WELSH WATER - PRIOR TO INSTALLATION.

CONTRACTOR TO CHECK ALL DIMENSIONS ON SITE, BEFORE COMMENCEMENT OF ANY WORKS, ANY ANOMALIES MUST BE REPORTED. DO NOT SCALE FROM DRAWINGS.

Rev A NH SF October 2023 Red line to OS map adjusted.

REVISION NOTE: DRAWING STATUS:

PLANNING

MR NICK TATHAM

90 HEOL GABRIEL, WHITCHURCH CARDIFF CF14 1JW

franks + toms ARCHITECTS

GROUND & FIRST FLOOR PLAN AS EXISTING

4136 NH SF SEPT 2023 DRAWING NUMBER: A 1:50 / 1:1250 @ A1

Franks and Toms Architects Limited Office 8 St Andrews Crescent, Cardiff, CF10 3DD. T 02920 390099 E info@franksandtoms.com

www.franksandtoms.com