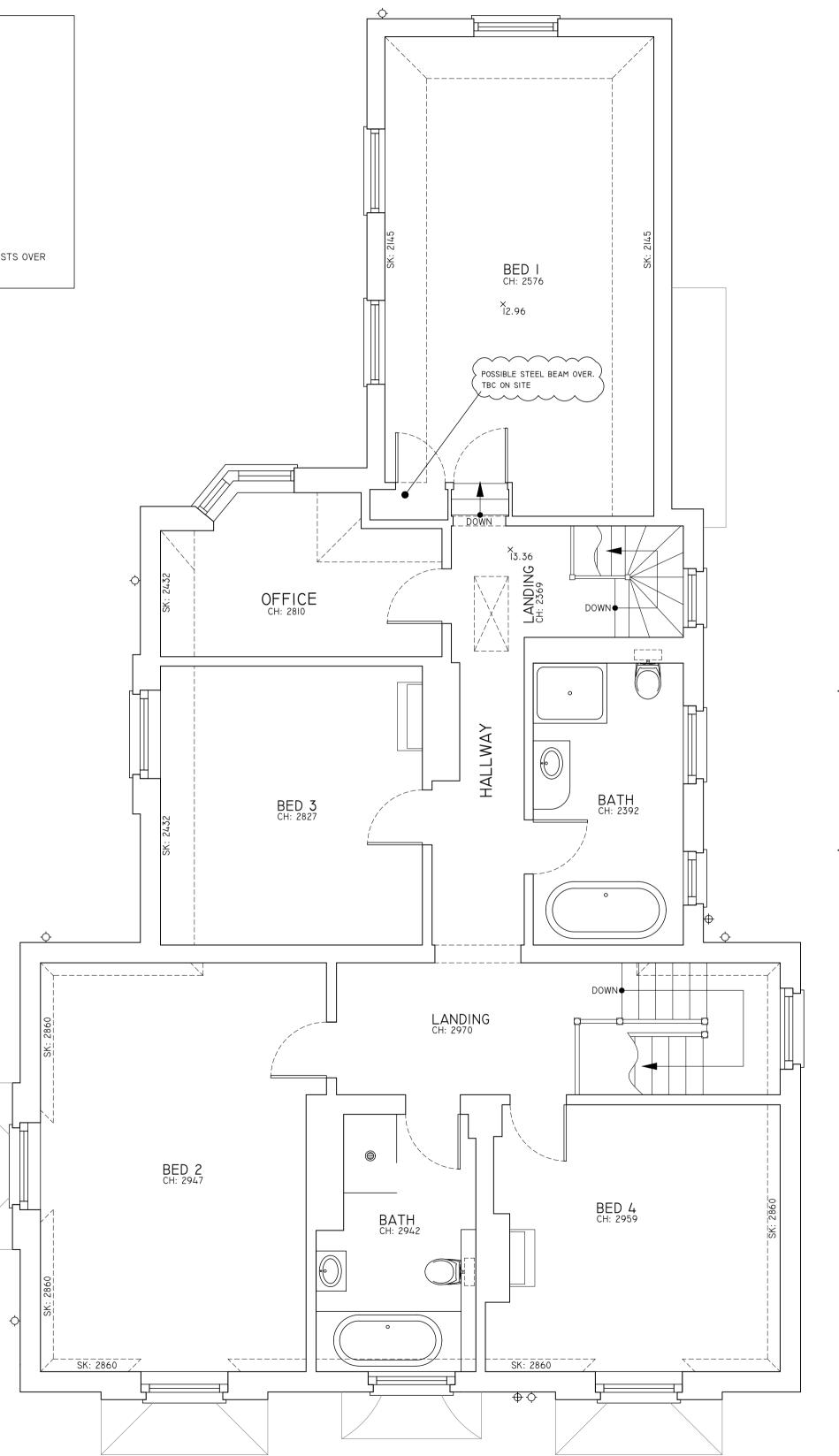


## $\bigtriangledown$ rear $\bigtriangledown$

0	
METERS @ 1:50	
LEGEND	
\$	SOIL & VENT PIPE (SVP)
¢	RAINWATER PIPE (RWP)
GY	GULLY
СН	CEILING HIEGHT
SK	SKILLING HIEGHT
ВН	BEAM HIEGHT
	DIRECTION OF FIRST FLOOR JOISTS OVER



FIRST FLOOR PLAN

 $^{\odot}$  copyright APS Ltd. all rights reserved. This drawing may not be copied or re-used in whole or in part, without the written consent of APS Ltd.

SCALING FOR REFERENCE ONLY, WRITTEN DIMENSIONS SHALL GOVERN

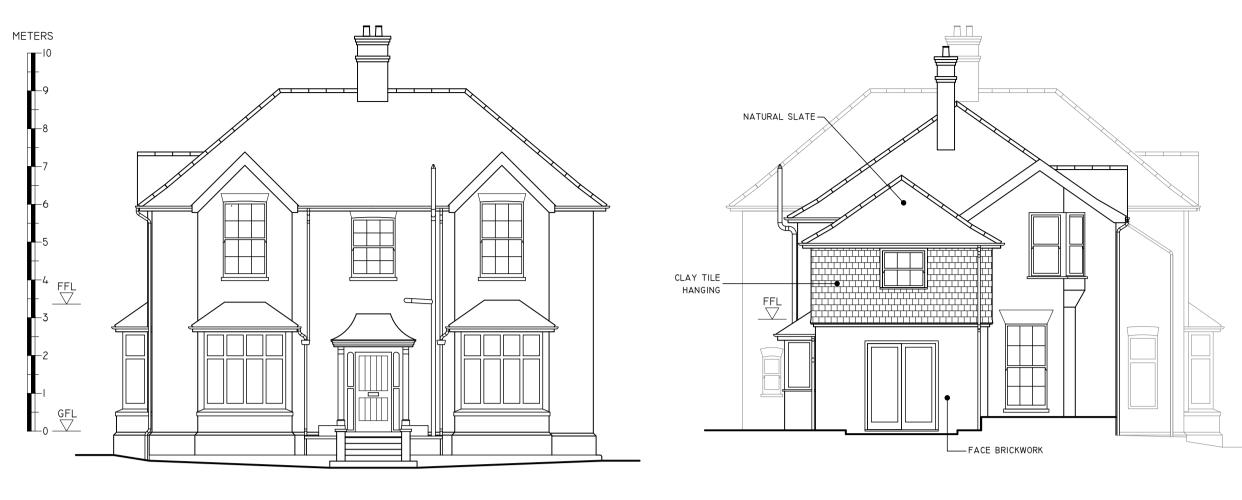
<u>GENERAL NOTES</u>

THIS DRAWING MUST BE READ IN CONJUNCTION WITH ALL OTHER RELEVANT ASSOCIATED DRAWINGS & DOCUMENTS SPECIFICALLY PREPARED FOR THIS PROJECT, INCLUDING; DETAILS & CALCULATIONS BY STRUCTURAL ENGINEERS, ENERGY (SAP) ASSESSORS, & ALL OTHER EXTERNAL CONSULTANTS, & OTHER PARTICULAR SITE SPECIFICATIONS. TO VIEW ALL INFORMATION ACCURATELY, THIS DRAWING IS TO BE PRINTED AS SEEN ON SCREEN PDF WITH ALL DWG. PLOT STYLES (COLOURED/SHADED WHERE APPLICABLE) DISPLAYED

THIS DRAWING IS FOR GENERAL REFERENCE AND THE PURPOSES OF OBTAINING LOCAL AUTHORITY OR APPROVED INSPECTORATE APPROVALS ONLY. THIS IS NOT A WORKING DRAWING. ALL FINAL DIMENSIONS <u>MUST</u> BE DETERMINED ON SITE AT THE SETTING OUT STAGE OF THE WORKS. DISCREPANCIES ARE LIKELY, AND IF NECESSARY ARE TO BE VERIFIED WITH CLIENT/AGENT BEFORE WORK PROCEEDS. IT IS THE RESPONSIBILITY OF THE CLIENT AND THE APPOINTED BUILDING CONTRACTOR TO OBSERVE ALL RELEVANT HEALTH AND SAFETY RULES INCLUDING THE CONSTRUCTION (DESIGN & MANAGEMENT) REGULATIONS, THE PARTY WALL ACT, THE CONSTRUCTION ACT, ALL AS APPLICABLE

 $\bigtriangleup$  elevation b  $\bigtriangleup$ 

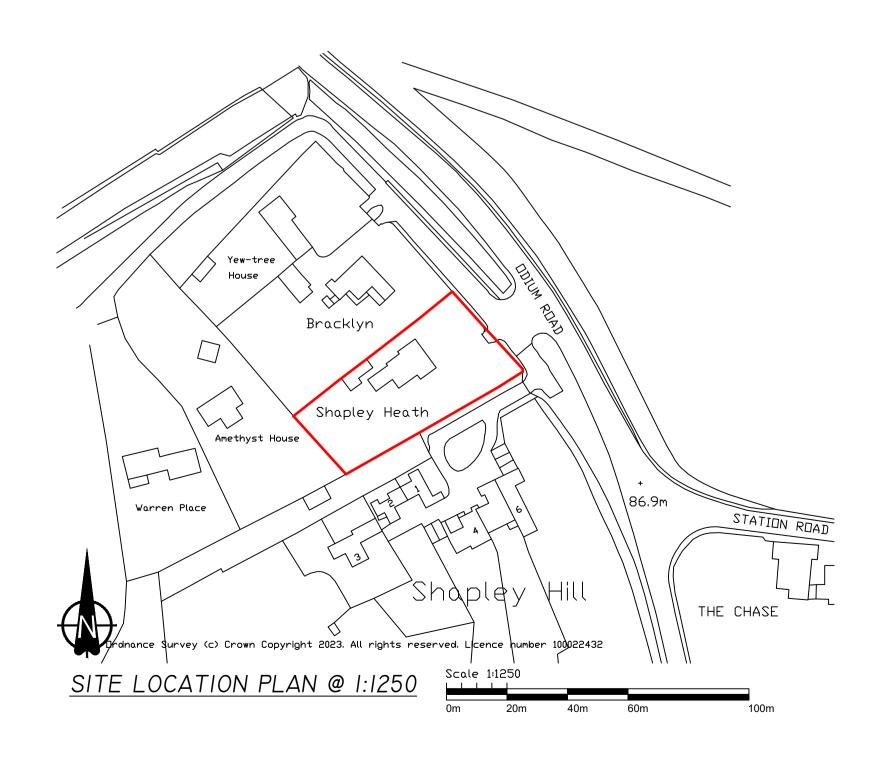
			/////					
REV	ΒY	DATE						
$\bigtriangleup$		REVISI	ONS /	AMEND	$\frac{1}{2}$			
III								
CLIENT: MR CONRAD STURT								
SITE: SHAPLEY HEATH, ODIHAM ROAD, WINCHFIELD RG27 8BU								
Т				ISION TO	· · · <u> </u>			
E		E: NG FLO OCATIC						
DWG.	. STAT	US:	AS EX	ISTING				
DWG	. No.	P700/		REVISION:				
DRAW	N BY:	PA		DATE:	SEPTEMBER 2023			
CHEC	KED BY	: CS		DATE:	SEPTEMBER 2023			
SCAL	E: I:5	50 & AS NO	DTED		@ A			
	AVON PROJECT SERVICES Building Design & Technology 3 Wren Close, Hightown, Ringwood, Hants, BH24 3RF Tel/Fax: 01425 472217							



FRONT ELEVATION

2 3 4 5 6 7 METERS @ 1:100







REAR ELEVATION

 $\ensuremath{\mathbb{C}}$  copyright APS ltd. all rights reserved. This drawing may not be copied or re-used in whole or in part, without the written consent of APS ltd.

SCALING FOR REFERENCE ONLY, WRITTEN DIMENSIONS SHALL GOVERN

<u>GENERAL NOTES</u>

THIS DRAWING MUST BE READ IN CONJUNCTION WITH ALL OTHER RELEVANT ASSOCIATED DRAWINGS & DOCUMENTS SPECIFICALLY PREPARED FOR THIS PROJECT, INCLUDING; DETAILS & CALCULATIONS BY STRUCTURAL ENGINEERS, ENERGY (SAP) ASSESSORS, & ALL OTHER EXTERNAL CONSULTANTS, & OTHER PARTICULAR SITE SPECIFICATIONS. TO VIEW ALL INFORMATION ACCURATELY, THIS DRAWING IS TO BE PRINTED AS SEEN ON SCREEN PDF WITH ALL DWG. PLOT STYLES (COLOURED/SHADED WHERE APPLICABLE) DISPLAYED

THIS DRAWING IS FOR GENERAL REFERENCE AND THE PURPOSES OF OBTAINING LOCAL AUTHORITY OR APPROVED INSPECTORATE APPROVALS ONLY. THIS IS NOT A WORKING DRAWING. ALL FINAL DIMENSIONS <u>MUST</u> BE DETERMINED ON SITE AT THE SETTING OUT STAGE OF THE WORKS. DISCREPANCIES ARE LIKELY, AND IF NECESSARY ARE TO BE VERIFIED WITH CLIENT/AGENT BEFORE WORK PROCEEDS. IT IS THE RESPONSIBILITY OF THE CLIENT AND THE APPOINTED BUILDING CONTRACTOR TO OBSERVE ALL RELEVANT HEALTH AND SAFETY RULES INCLUDING THE CONSTRUCTION (DESIGN & MANAGEMENT) REGULATIONS, THE PARTY WALL ACT, THE CONSTRUCTION ACT, ALL AS APPLICABLE

1	/	///////////////////////////////////////	///////////////////////////////////////	///////////////////////////////////////				
REV	ΒY	DATE		DESCF	RIPTION			
$\triangle$		REVISI	ONS /	AMENDM	ENTS 🛆			
0	UIIIIIIIII 10 20 30 40 50 60 70 80 90 100 Original scale size 100mm-this drawing may have been reduced							
CLIE	CLIENT: MR CONRAD STURT							
S	SITE: SHAPLEY HEATH, ODIHAM ROAD, WINCHFIEL RG27 8BU							
Т	PROJECT: TWO STOREY EXTENSION TO REAR REAR + INTERNAL ALTERATIONS							
E	DWG. TITLE: EXISTING ELEVATIONS + SITE LOCATION PLAN							
DWG.	DWG. STATUS: AS EXISTING							
DWG. No. P700/1/02			02	REVISION:				
DRAW	DRAWN BY: PA			DATE:	SEPTEMBER 2023			
CHEC	CHECKED BY: CS			DATE:	SEPTEMBER 2023			
SCAL	E: I:I	00 & AS N	OTED		@ A			
E 3	AVON PROJECT SERVICES Building Design & Technology 3 Wren Close, Hightown, Ringwood, Hants, BH24 3RF Tel/Fax: 01425 472217 Web: avonserve.com e: info@avonserve.com							

1