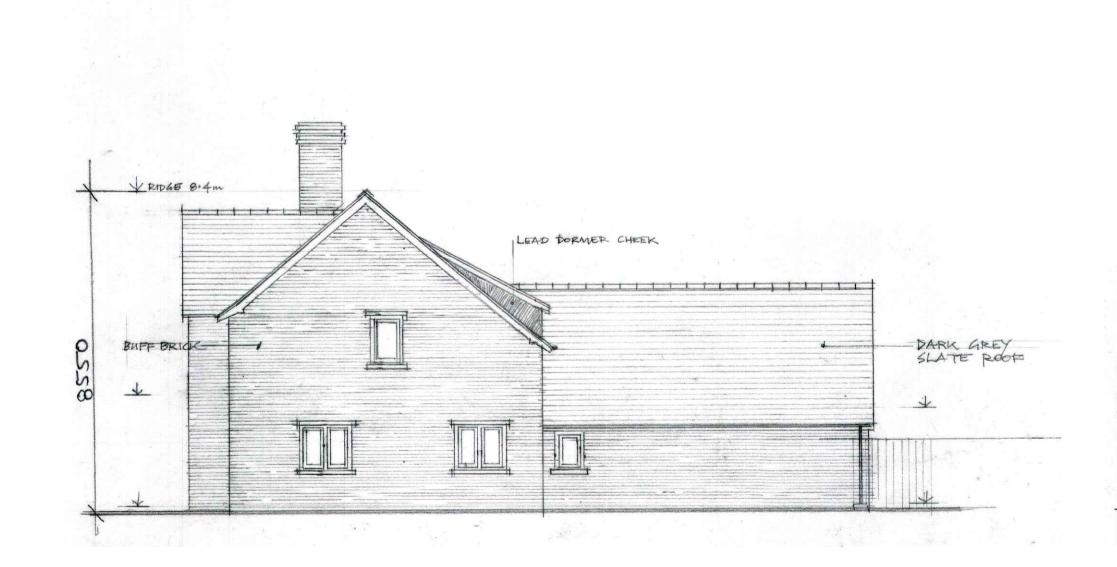
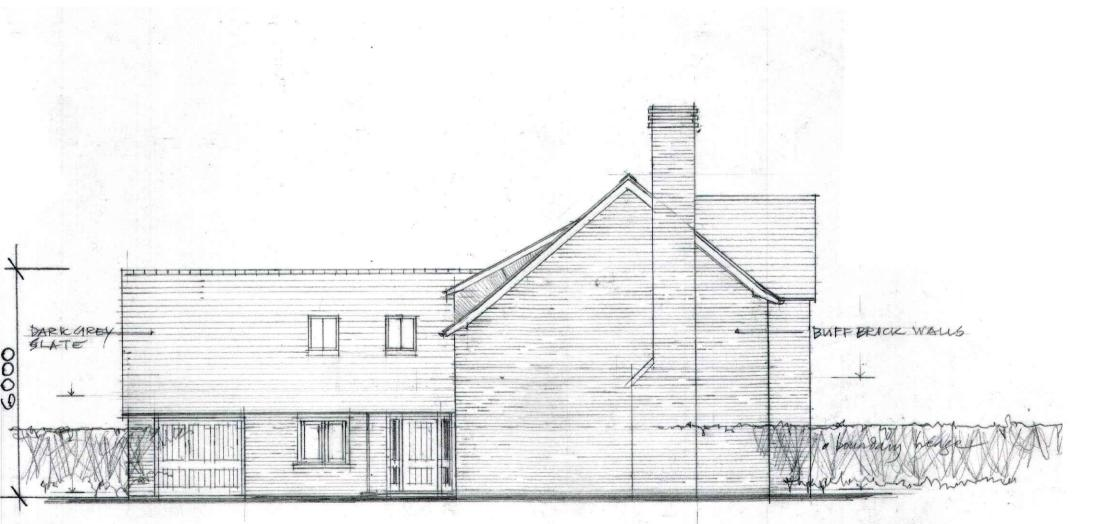




East Elevation (front) - scale 1:100

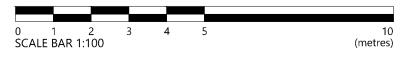
West Elevation - scale 1:100





South Elevation - scale 1:100

North Elevation - scale 1:100



Project number: Drawing number: Revision;

21106 202 PL2

Scale: Drawn By: Checked By: Date: March 2022

Nicholas Jacob Architects

Architecture • Conservation • Interiors

PLANNING

1-4 Church Close, Church Lane, Sproughton IP8 3BE

Proposed New Dwelling House - Elevations

PL2 23.02.23 REVISED FOR PLANNING

PL1 15.09.22 PLANNING

Rev. Date Details

Client/Project:

Cardinal Loft (Mill) Ltd

Crop marks are visible when the full extent of this drawing is plotted

Reference dimensions: 820mm from the crop mark to right of tile block & 570mm between crop marks vertically