All dimensions in millimeters

Do Not Scale

 $\frac{\underline{\text{Note}}}{\text{The system can be reconfigured if air flow direction is}}$ different to that shown.

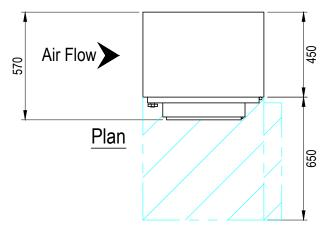
Transition and ducting sections in between units drawn for indication purposes only. All transition pieces and ducts to be designed, supplied and installed by others.

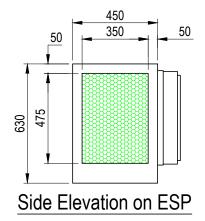


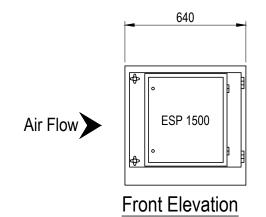
Service Space

Note: If access equipment is necessary service requirements may vary.

Max. Air Volume through system 0.7m³/s









LYON HOUSE, LYON ROAD, ROMFORD, ESSEX, RM1 2BG TEL:01708 755414 FAX:01708 721488

e-mail: info@purifiedair.co.uk

Overall Dimensions of ESP1500

20.01.15	drawn MDK
1:20 @ A3	
DRAWING NO.	REV.
E1	-