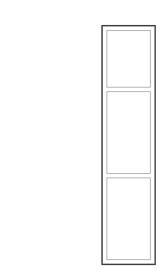


EXISTING INTERNAL ELEVATION 1:10



existing external elevation 1:10



PHOTO OF EXISTING EXTERNAL ELEVATION


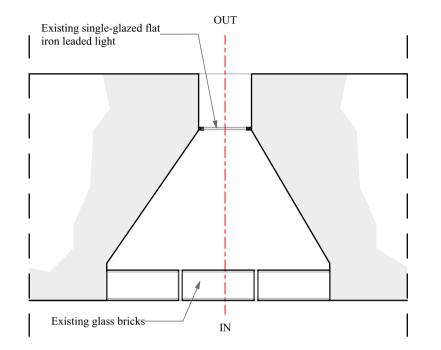

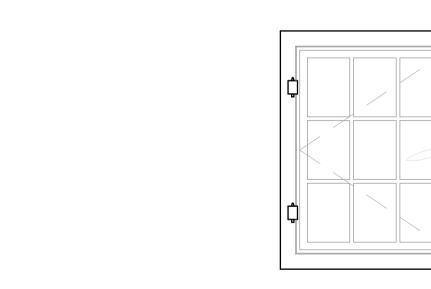


PHOTO OF EXISTING STONE JAMB



plan as existing 1:10 wg13

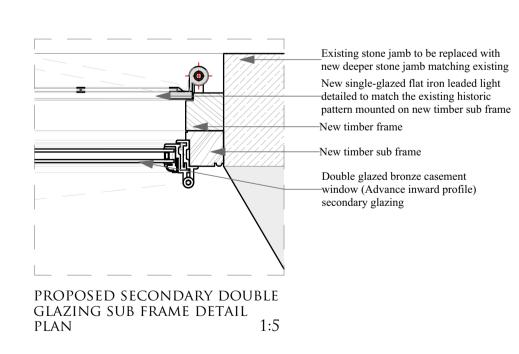




external elevation 1:10 as proposed



PROPOSED SECONDARY DOUBLE GLAZING




ВА	14.09.23	Proposed window splay extended. Planning status indicated. Sheet re-named to show cottage bathroom window details.
REV	DATE	NOTES

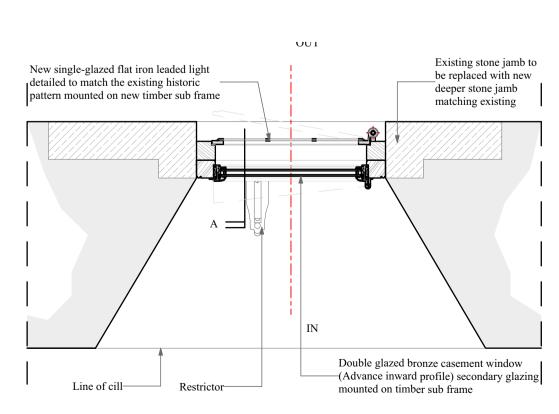
<u>PLANNING</u>

CRAIG HAMILTON ARCHITECTS L^{TD} COED MAWR FARM, HUNDRED HOUSE, RADNORSHIRE LD1 5RP · T:01982 553312 OLD STABLE BLOCK, INCUHIVE SPACE, HURSLEY PARK ROAD, HURSLEY SO21 2JN

PROJECT	The Old Rectory, Withington			
DRAWING TITLE:	COTTAGE BATH	ROOM WINDO	OW DETAILS	
DRAWING No:	0503/PL37	REV:	В	
DATE:	AUGUST 2023	SCALE:	1:10, 1:5@ A1	
DRAWN BY:	MS			



internal elevation 1:10 as proposed



plan as proposed 1:10 wg13