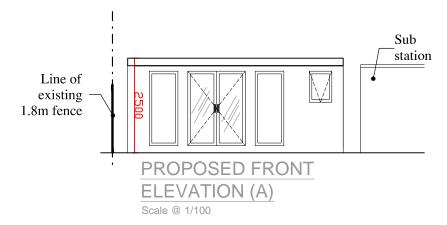
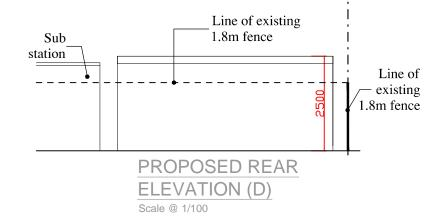
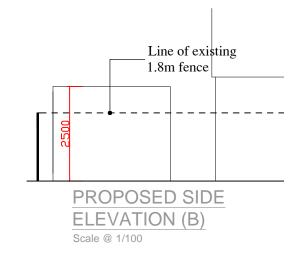


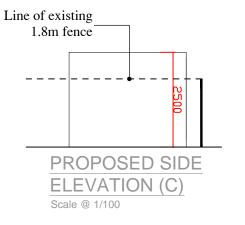
PROPOSED ROOF PLAN

Scale @ 1/100

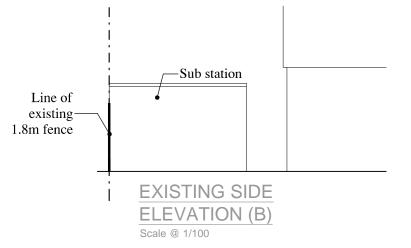










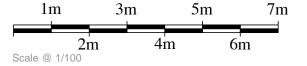


## **GENERAL NOTES**

Walls: Walls to be rendered and painted off white.

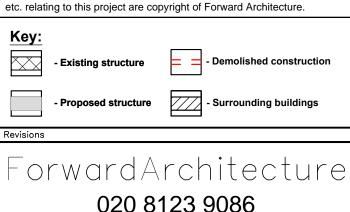
Windows and doors: Anthracite grey, RAL 7016 Upvc frame.

Roof: Felt flat roof.



## **GENERAL NOTES**

- 1. Do not scale this drawing for Construction purposes.
- 2. All dimensions in this dwg. are metric.
- 3. This drawing shall be read in strict conjunction with all other relevant architectural, structural engineer's & services engineer's drawings, calculations, details & specifications.
- 4. The contractor shall check all dimensions & setting out information on this or other related drawings prior to placing work in hand. Any errors or discrepancies between documents shall be reported to the Forward Architecture & seek clarification.
- 5. All proprietory products shall be used & fixed in strict accordance with manufacturers' printed recommendations, notes, specifications etc. 6. Only drawings stamped "ISSUED FOR CONSTRUCTION" shall be
- used on site.
- 7. This drawing & all other drawings & schedules, specifications, details



info@forwardarchitecture.co.uk

www.forwardarchitecture.co.uk Project 76 Crombie Road

SIDCUP **DA158AU** 

Title

PROPOSED PLANS AND ELEVATIONS

Scale Drawn by As Indicated on A3 10-2023 Checked Date

Drawing Number

2325\_02-01

Revision