

1 Part Elevation of McLaren Wall



2 Part Elevation of McLaren Wall 5012/ NTS




5012 NTS


5 Part Elevation of McLaren Wall 5012 NTS



Crack - refer to SE for any


remedial works.



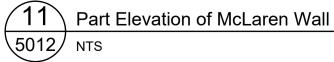












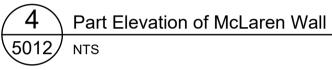










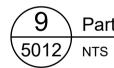


Part Elevation of McLaren Wall



8 Part Elevation of McLaren Wall 5012 NTS









Part Elevation of McLaren Wall 5012 NTS



13 Part Elevation of McLaren Wall 5012 NTS

LEGEND

SE = Structural Engineer

- Remove cracked render, carry out brickwork repairs and new lime render render.
- Lime leeching from retaining wall behind. Consider new french В drainage system behind. See drawing
 - P1154-RHP-ZZ-00-DR-DR-A-5000 for typical details.
- Lime render patch repair and sacrificial coating С
- Cut out existing cracked/ damaged stone and carry out stone indent repair. Sized to suit, D profile and type to match existing. Provide stone sample for each type of stone sample for approval.
- New stone coping. Sized to suit, profile and type to match existing. Provide stone sample for each type of stone sample for approval.
- Localised motar patch repair profiled and colour matched to existing. Provide sample for approval.

F

This drawing is not to be scaled. The architect is to be informed of any errors before work proceeds. The general contractor is responsible for checking all dimensions

Notes

- General notes: 1. Refer to drawing
- P1154-RHP-ZZ-00-DR-A-1000 Site Key Plan for locations.
- 2. Condition varies and in some cases, extensive plant growth has prevented full access and survey. It may be that the condition deteriorates further.
- 3. Original condition survey carried out in April 2022. 4. To be read in conjunction with RHP
- P1154-RHP-ZZ-ZZ-SC-A-8200 Brighton Pavilion Gardens Schedule of works.
- 5. Refer to schedule of works for testing and sample requirements.
- 6. Refer to CTP for details of any
- structural works. 7. The conservation works are part of the overall plans for the Garden. Details of the proposals can be see in the following Allen Scott drawings: 725-101_General Arrangement East 725-102_General Arrangement North 725-102_General Arrangement North 725-104 General Arrangement West
- 8. The Park and Garden are registered Grade II with listed structures. Refer to CMP by for further details.
- 9. All dimensions to be confirmed, indicative heights given for information purposes only.

General works:

- 1. All plant growth locally to boundary walls to be removed as needed to enable access. Assumed to be carried out gardeners on site.
- 2. Allow for all open joints to be pointed. Unknown extent due to the extent of plant growth covering the wall.
- 3. It is likely that the majority of the McLaren wall has horizontal cracking due to the contentious render and lime mortar to brickwork core. Allow for repairing cracks and new sacrifical coat throughout where exposed. Where more intrusive repairs than this are likely to be carried and can be seen, these are noted on the drawings.

9 Part Elevation of McLaren Wall

Crack - refer to SE for any remedial works.

	0	07:08:2023 First Issue	TP	PN
	Rev	Date + notes	Drwn	Chł
-				



r h partnership architects 30-31 Foundry Street Brighton BN1 4AT T 01273 645220 www.rhpartnership.co.uk brighton@rhpartnership.co.uk

Reawakening Brighton Royal Estate Phase 2

Drawing McLaren Boundary Wall Details

Job Ref	Dwg No		Revision					
P1154-RHP-ZZ-00-DR-A-5012 P1								
Scale(s)		Size	Drwn	Chkd				
Varies	P1154	A1	TP	PN				

Status Preliminary