

Legend:

 \bigcirc

Q

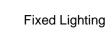
FX

D- ≥ TV Point 🕞 º Phone Point 13A Power Socket

Fused Socket - o Shaver Socket



Light Dimmer Switch Light Switch



Radiator

 $\nabla = \Im$ Vents

FA × Fire Alarm Button

Fire Extinguisher

FL 123.45 Floor Level to Datum SCH 2.27 Structural Ceiling Height

FCH 2.27 False Ceiling Height

Notes :

This plan should only be used for its original purpose. SV Surveying Ltd accepts no responsibility for this plan if supplied to any other party other than the original client.

All dimensions / levels should be checked on site prior to design and construction.

The position of electrical points cannot be guaranteed due to access or other restrictions.

Drainage information (where applicable) has been visually inspected from the surface and should be treated as approximate only.

Tree information (where applicable) has been surveyed from ground level and therefore should be treated as approximate only.

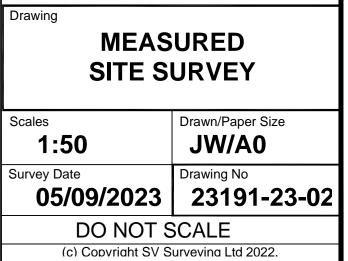
Doors and windows positions have been measured to the structural opening wherever possible. The survey has been fixed to an arbritary grid.




LAND SURVEYS + COMPUTER MODELLING BUILDING SURVEYS + SITE ENGINEERING SV SURVEYING LTD 76B MARKET STREET ASHBY-DE-LA-ZOUCH LEICESTERSHIRE LE65 1AP

Tel 01530 560837 Fax 01530 560123 Email: <u>info@svsurveying.co.uk</u> www.svsurveying.co.uk

LEAF ARCHITECTURE MEADOWCROFT





5

4

3

2

1