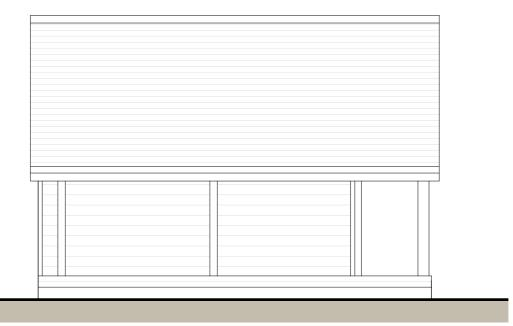
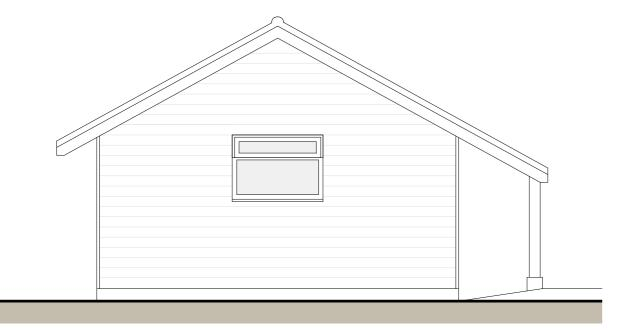


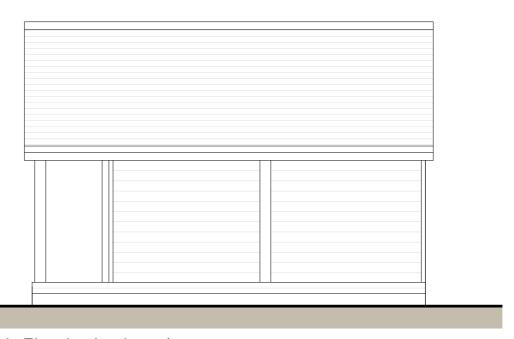
Front Elevation (south east)



Side Elevation (south west)



Rear Elevation (north west)



Side Elevation (north east)

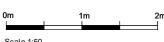
Materials:

Roof - Clay tiles

Walls - Timber cladding on brick plinth

Doors - Timber

Gutters and downpipes - Black UPVC



## 2 Highway Cottages Lower Froyle, GU34 4NA

Scale 1:50@A3 Date 01/11/23 Drawn MH

## Existing Garden Room Elevations

Status Planning

Drawing No. 23220 - P120

