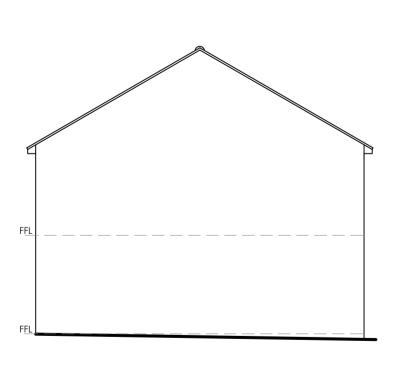
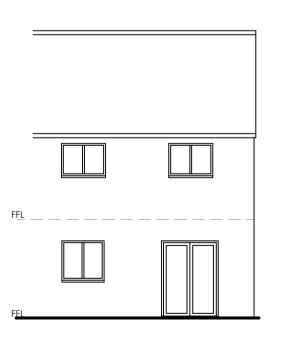




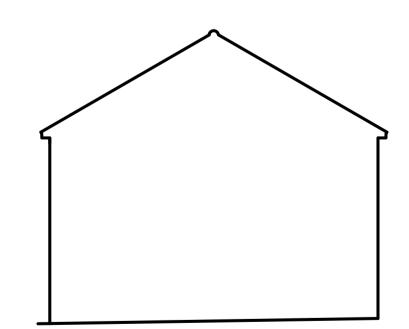
Front elevation
1:100



Flank elevation



Rear elevation



Flank elevation
1:100

Construction (Design and Management) Regulations 2015. Virtually everyone involved in a construction project has legal duties under CDM 2015. See further information at www.HSE.gov.uk

Asbestos - get your property tested. Further information and your responsibilities can be found at

Asbestos - get your property tested. Further information and your responsibilities can be found at www.HSE.gov.uk.

These plans are for identification purposes only. Do not scale from these plans - take measurements on site. All

Revision Description Date

dimensions are approximations. This plan is for viewing at the scales indicated only. This plan is suitable for

SAMUEL MOSS LTD

01322 408573 / 07796 454747 office@samuelmossltd.co.uk www.samuelmossltd.co.uk

Mrs Massett

planning permission purposes.

Project: 26 Page Close, Bean, DA2 8BX

tle: Existing plans

Date: Scale: Drawn: Plan no: Revision
Oct 2023 @ A1 SM 438.1