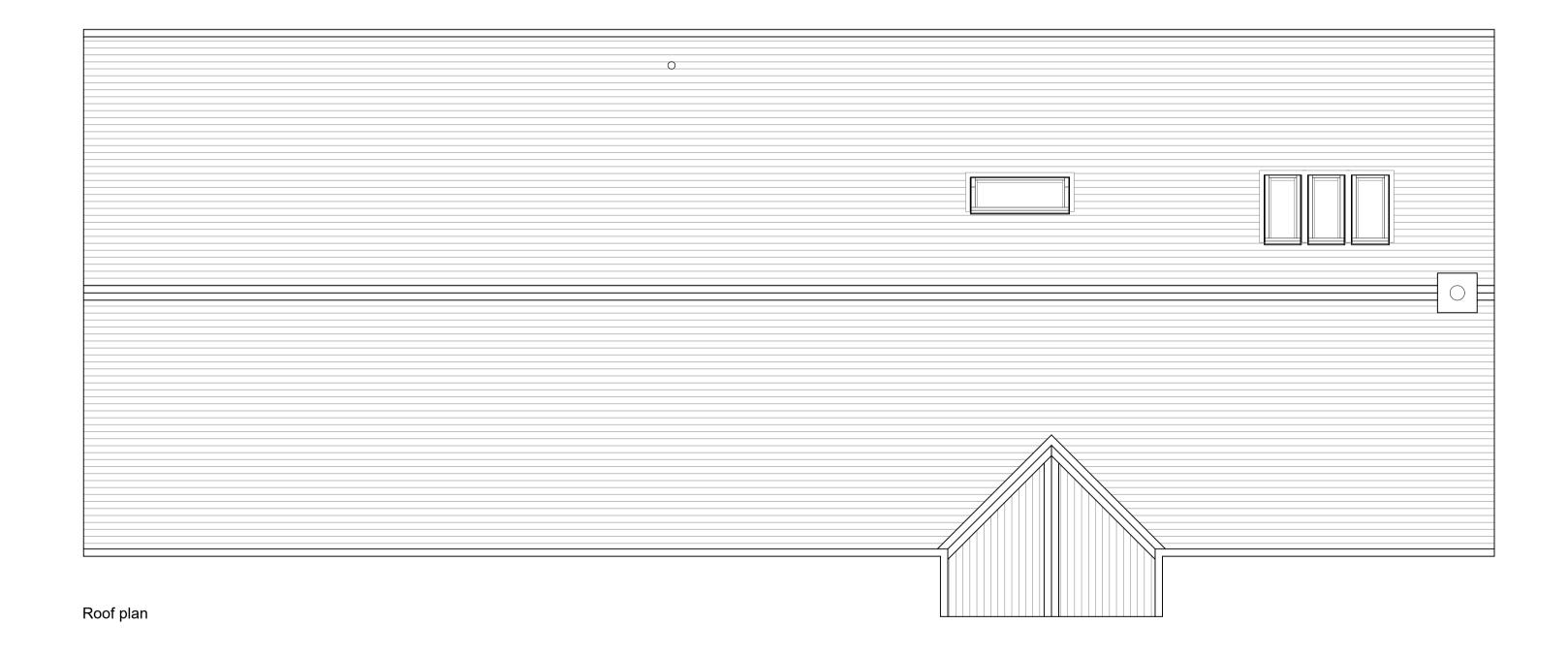


Section AA



### Unforeseen works

It is not always possible to identify all elements of construction of an existing building without carrying out extensive disruptive surveys at an early stage. The client should make allowance within their contingency for any costs associated with unforeseen works uncovered as the works progress.

## Design Scheme Costs

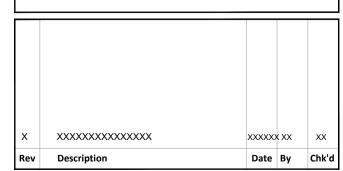
Extension to dwelling based on £2000 to £2500 per m2

Area of extension XXm2
Construction cost band : £XX - £XX
All construction costs are subject to the addition of VAT

Note that these costs are broad brush indicative figures only based on generic square metre rates and do NOT take account of specific construction details. We STRONGLY recommend obtaining a detailed budget cost at an early design stage from a qualified quantity surveyor in order to achieve cost certainty at tender stages.

# CDM (Construction - Design and Management) 2015

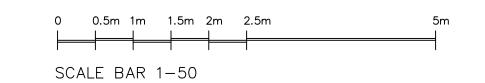
In order to avoid forseeable risks The Principal Designer has eliminated hazards where reasonably practicable at the design phase. Where forseeable hazards could not be designed out and in order to reduce the risk associated with those that remain, the following hazards have been identified :



# © Copyright of Architectural Building & design Consultants Ltd

Drawings to be read & fully understood before work commences. **IF IN DOUBT ASK.** Use figured dimensions only.

All dimensions, spot levels and drainage positions to be checked on site by Contractor prior to construction. Any discrepancies to be reported back to ABC Ltd





Rowan Cottage, Spott			
Drawing Title Existing roof plan and section			

								_
 nitectural	 tectural Building & Design Consultants Ltd		Project ref. 582		Drawing No. <b>05</b>	Planning		
thesay Place, gh EH3 7SQ	0131 510 8555 Edinburgh 01368 908 222 Dunbar	abcarchitecture.co.uk enquiries@abcarchitecture.co.uk	Scale 1:50	Print <b>A1</b>	Date <b>21/11/23</b>	Drawn by FJS	Ch'd by	